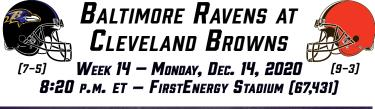


BALTIMORE RAVENS GAME RELEASE

UNDER ARMOUR PERFORMANCE CENTER | I WINNING DRIVE | OWINGS MILLS, MD PH: 410-701-4000 | BALTIMORERAVENS.COM | TWITTER: @RAVENS

WORLD CHAMPIONS: SUPER BOWL XXXV (2000) & SUPER BOWL XLVII (2012)



QUICK HITS

• Playing in primetime for the third-straight week, the Baltimore Ravens (7-5) face the Cleveland Browns (9-3) in a Monday night showdown from the shores of Lake Erie. Currently in the thick of the playoff race, Baltimore stands third in the AFC North, while Cleveland (winners of four-straight games) is second behind 11-1 Pittsburgh.

• The Ravens toppled the visiting Cowboys, 34-17, on Tuesday night in a game that was originally scheduled to be played on Thursday, Dec. 3. Led by **OB Lamar Jackson**, who rushed for 94 yards (including a 37-yard TD) and threw two TD passes, Baltimore racked up 294 rushing yards (the fourth most in single-game franchise history). **RB Gus Edwards** added 101 ground yards, while rookie **RB J.K. Dobbins** produced 71 yards and 1 TD. NFL Defensive Rookie of the Year candidate **LB Patrick Queen** recorded his first-career INT, which led to a Jackson-to-**WR Miles Boykin** 38-yard TD strike on the next play. Baltimore produced 401 yards to the Cowboys' 388, and the Ravens' defense limited Dallas to 6-of-15 on third down.

• The Ravens own a 32-11 series lead over the Browns, including a 21-4 mark under head coach John Harbaugh. In this year's 38-6 seasonopening win vs. Cleveland, **QB Lamar Jackson** completed 20-of-25 passes for 275 yards and 3 TDs (152.1 rating). **WR Marquise Brown** tallied 101 yards on 5 catches, while **TE Mark Andrews** registered 2 TD catches, finishing with 5 receptions for 58 yards. Additionally, **RB J.K. Dobbins** posted 2 rushing scores, and Baltimore's "D" limited Cleveland to 0-for-3 on fourth down and 3-of-12 (25%) on third down.

- WEEKLY SCHEDULE - A STOR

Thu. Dec. 10: 11:45 a.m. ... Zoom Pressers: Coach Harbaugh & Players 1:35 p.m. Media Practice Viewing

- Fri. Dec. 11: 11:35 a.m. ... Zoom Pressers: Three Coordinators & Player 1:35 p.m. Media Practice Viewing
- Sat. Dec. 12: 11:45 a.m. ... Media Practice Viewing 1:15 p.m. Zoom Pressers: Coach Harbaugh & Player

- CONFERENCE CALLS - Conference CALLS

Wed.: Kevin Stefanski at 2:45 p.m. / Thurs.: John Harbaugh at 12 p.m.

🛹 🖉 🖛 CALLING THE ACTION 🛲 🖉 🖉 🥵

 Television: ESPN Monday Night Football & WBAL Ch. 11 (Baltimore)

 - Steve Levy (PBP)
 - Brian Griese (analyst)
 - Louis Riddick (analyst)

- Lisa Salters (reporter) - Phil Dean (prod.) - Jimmy Platt (dir.) Local Radio: WBAL (1090 AM/101.5 FM) & 98 Rock (97.9 FM)

- Gerry Sandusky (PBP) - Dennis Pitta (analyst)

National Radio: Westwood One Sports - Kevin Harlan (PBP) - Kurt Warner (analyst) Westwood One

COACH HARBAUGH SAYS

John Harbaugh on the Ravens' Persistence & Toughness:

"We're a very resilient, very persistent and mentally tough team – and only getting tougher because of the things that we're facing. That remains to be seen, whether we'll get the job done or not. It's really not what you talk about; it's what you do. So, we have to go do it."

INJURY UPDATE

 On Tuesday vs. Dallas, three starters were on Reserve/COVID-19: TE Mark Andrews, OLB Matthew Judon and WR Willie Snead IV. CB Jimmy Smith (groin), DT Broderick Washington (concussion) and CB Tramon Williams (thigh) did not play vs. the Cowboys, nor did WR Dez Bryant (illness), who was a late scratch just before kickoff.


• Two offensive starters are on Injured Reserve: **TE Nick Boyle** (knee) and All-Pro **LT Ronnie Stanley** (ankle).

NOTE THE QUOTE

DE DEREK WOLFE ON BALTIMORE'S MINDSET FOLLOWING A WEEK 13 WIN: "We've got to take it day-by-day. We've got to keep winning games – that's it. We've got to worry about Cleveland now, and that's it. That's all that matters. We've got to beat Cleveland. I'm not worried about anything else, other than beating the next team and winning the day and winning that day at practice."

NOTE OF THE WEEK

JACKSON SETS ANOTHER RECORD



Chad Steele - SVP of Communications
Patrick Gleason - VP of Public Relations
Marisol Renner - Director of Publications
Tom Valente - Director of Public Relations
Vernon Dennis - Public Relations Coordinator
Brooke Balzano - Public Relations Intern
Dan Horowitz - Public Relations Intern

RAVENS INFORMATION

2020 SCHEDULE / RESULTS

<u>Date</u>		<u>Opponent</u>	<u> Time / Result</u>
Sun.	Sept. 13	Cleveland Browns	W, 38-6
Sun.	Sept. 20	at Houston Texans	W, 33-16
Mon.	Sept. 28	Kansas City Chiefs	L, 20-34
Sun.	Oct. 4	at Washington Football Team	W, 31-17
Sun.	Oct. 11	Cincinnati Bengals	W, 27-3
Sun.	Oct. 18	at Philadelphia Eagles	W, 30-28
Sun.	Oct. 25	Bye Week	
Sun.	Nov. 1	Pittsburgh Steelers	L, 24-28
Sun.	Nov. 8	at Indianapolis Colts	W, 24-10
Sun.	Nov. 15	at New England Patriots	L, 17-23
Sun.	Nov. 22	Tennessee Titans	L, 24-30 (OT)
Wed.	Dec. 2	at Pittsburgh Steelers	L, 14-19
Tues.	Dec.8	Dallas Cowboys	W, 34-17
Mon.	Dec. 14	at Cleveland Browns	8:15 p.m. (ESPN)
Sun.	Dec. 20	Jacksonville Jaguars	1 p.m.
Sun.	Dec. 27*	New York Giants	1 p.m.
Sun.	Jan. 3*	at Cincinnati Bengals	1 p.m.

NUMBERS TO RAVE ABOUT

17 – Games gaining at least 200 rushing yards by the Ravens (including last week's 294-yard output vs. Dallas) since QB Lamar Jackson became the team's starter in Week 11 of 2018. The 17 more than double the number of games any other team has produced during that span. (Tennessee is second with eight.)

169.0 – Rushing ypg Baltimore averages in 2020, ranking No. 1 in the NFL. The Ravens' 5.2 ypc rushing average also ranks first.

PERFECTING THE PUNCH-OUT

Ravens CB Marlon Humphrey leads the NFL with 6 forced fumbles this season. Humphrey's 6 FFs also tie for the third most by a defensive back in an NFL single season since the stat began being tracked in 2000.

MOST FORCED FUMBLES / NFL DEFENDERS (2020 Season)

<u> Rk.</u>	<u> Player (Team.)</u>	Forced Fumbles
1.	Marlon Humphrey (Bal.)	6
2.	Aaron Donald (LAR)	4
	Myles Garrett (Cle.)	4
	Foyesade Oluokun (Atl.)	4

MOST FORCED FUMBLES BY A DEFENSIVE BACK (Single-Season Records / Since 2000)

 <u>Rk.</u> <u>Player (Year)</u> 1. Charles Tillman (2012) 2. Chris Harris (2007) 3. <u>Marlon Humphrey (2020)</u> Oshiomogho Atogwe (2008) Brian Dawkins (2008) Roman Harper (2010) 	Forced Fumbles 10 8 6 6 6 6 6
Roman Harper (2010)	6
Charles Tillman (2009)	6

RAVENS TOP DEFENSIVE RANKINGS

Entering Week 14, the Ravens rank No. 3 in the NFL in points allowed per game (19.3), No. 2 in fumble recoveries (11) and No. 1 in forced fumbles (21).

POINTS ALLOWED PER GAME (2020 Season)

	,	·•,						
<u>Rk.</u>	<u>Team</u>	PPG Allowed						
1.	Pittsburgh Steelers	17.6						
2.	Miami Dolphins	17.7						
	Baltimore Ravens	19.3						
	MOST FORCED FUMBLES (2020 Season)							
Rk.	Team	Forced Fumbles						
1.	Baltimore Ravens	21						
2.	Cleveland Browns	15						
3.	Atlanta Falcons	14						
MOST FUMBLE RECOVERIES (2020 Season)								
<u>Rk.</u>	<u>Team</u>	<u>Fumble Recov.</u>						
1.	Carolina Panthers	12						
2.	Baltimore Ravens	11						
0		10						

Ζ.	Dailinore navens	
3.	Cleveland Browns	10
	NY Giants	10

RAVENS 100 RUSHING STREAK

Since QB Lamar Jackson became the Ravens' starter in Week 11 of 2018, Baltimore has rushed for at least 100 yards in 35-straight games, marking the third-longest streak in NFL history.

MOST CONSECUTIVE GAMES W/ 100+ RUSHING YARDS (NFL History)

(11 2 110(01))					
<u>Rk.</u>	<u>Team</u>	Consec. <u>Games</u>	Season <u>Span</u>		
1.	Pittsburgh Steelers	43	1974-77		
2.	Buffalo Bills	37	1973-76		
3.	Baltimore Ravens	35	2018-present		
4.	Carolina Panthers	30	2014-16		

2020 AFC NORTH STANDINGS										
Team	W	L	Ţ	<u>Home</u>	<u>Road</u>	<u>Div.</u>	<u>Con.</u>	PF	PA	<u>Strk.</u>
Pittsburgh	11	1	0	6-1	5-0	4-0	8-0	334	211	L1
Cleveland	9	3	0	5-1	4-2	2-2	6-3	306	321	W4
Baltimore	7	5	0	3-3	4-2	2-2	4-5	316	231	W1
Cincinnati	2	9	1	2-3	0-6-1	0-4	2-7	237	308	L1

🛹 1 🖉 🥢 🚝 2020 Honors 💳 🖉 🖉 🖉

• AFC Off. Player of the Week: Lamar Jackson (Week 1 vs. Cle.)

• AFC Def. Player of the Week: Patrick Queen (Week 5 vs. Cin.)

• AFC Def. Player of the Week: Calais Campbell (Week 6 at Phi.)

RAVENS / BROWNS INFORMATION

2020 NFL RANKINGS

JULIE I - OFFENSE						
RavensBrowns						
<u>Category</u>	<u>Stats</u>	<u>Rank</u>	<u>Stats</u>	<u>Rank</u>		
Total Offense	338.3	23	364.3	16t		
Rush Offense	169.0	1	157.8	2		
Pass Offense	169.3	32	206.5	27		
Points Per Game	26.3	13	25.5	15		
3rd-Down Off. %	43.6	9	43.1	12		
4th-Down Off. %	64.3	11	33.3	28t		
Red Zone Off. (TD%)	55.0	25t	70.0	7		
- DEFENSE - REFENSE						
	Ra	vens	Brow			
<u>Category</u>	<u>Stats</u>	<u>Rank</u>	<u>Stats</u>	<u>Rank</u>		
Total Defense	337.7	8	361.3	19		
Rush Defense	111.6	13	104.3	8		
Pass Defense	226.1	14	256.9	23		
Points Per Game	19.3	3	26.8	22t		
3rd-Down Def. %	35.8	3	43.2	23		
4th-Down Def. %	44.4	6t	86.4	32		
Red Zone Def. (TD%)	61.8	17	61.2	15t		
	I 💻	TEAM 🗕	1 IC & 11 J			
	Ra	vens	Brow			
<u>Category</u>	Stats	Rank	Stats	Rank		
Turnovor Potio	12	12+	.7	<i>I</i> +		

<u>Category</u>	Stats	Rank	Stats	Rank
Turnover Ratio	+3	12t	+7	4t
Penalties	76	25t	76	25t
Penalty Yards	738	28	665	24

SERIES HISTORY

• All-Time Series: Ravens lead, 32-11.

• In Cleveland: Ravens are 15-6. • In Baltimore: Ravens are 17-5.

RAVENS-BROWNS SERIES HISTORY / SINCE 2008

RAVENS-DRUWINS SERIES HISTURY / SINCE 2000						
<u>Date</u>	<u>Location</u>	<u>Result</u>	<u>Attendance</u>			
09-21-08	Baltimore	Ravens, 28-10	71,104			
11-02-08	Cleveland	Ravens, 37-27	73,078			
09-27-09	Baltimore	Ravens, 34-3	70,950			
11-16-09	Cleveland	Ravens, 16-0	69,023			
09-26-10	Baltimore	Ravens, 24-17	71,119			
12-26-10	Cleveland	Ravens, 20-10	65,028			
12-04-11	Cleveland	Ravens, 24-10	63,648			
12-24-11	Baltimore	🖌 🛛 Ravens, 20-14 🤇 🤇	71,083			
09-27-12	Baltimore	Ravens, 23-16	70,944			
11-04-12	Cleveland	Ravens, 25-15	65,449			
09-15-13	Baltimore	Ravens, 14-6	71,098			
11-03-13	Cleveland	Browns, 24-18	71,513			
09-21-14	Cleveland	Ravens, 23-21	67,407			
12-28-14	Baltimore	Ravens, 20-10	71,070			
10-11-15	Baltimore	Browns, 33-30 (OT)	71,046			
11-30-15	Cleveland	Ravens, 33-27	64,380			
09-18-16	Cleveland	Ravens, 25-20	67,413			
11-10-16	Baltimore	Ravens, 28-7	70,921			
09-17-17	Baltimore	Ravens, 24-10	70,605			
12-17-17	Cleveland	Ravens, 27-10	56,434			
10-07-18	Cleveland	Browns, 12-9 (OT)	67,431			
12-30-18	Baltimore	Ravens, 26-24	70,925			
09-29-19	Baltimore	Browns, 40-25	70,686			
12-22-19	Cleveland	Ravens, 31-15	67,431			
09-13-20	Baltimore	Ravens, 38-6	(no fans)			

2020 RAVENS / BROWNS LEADERS

PASSING YARDS [TDs/INTs]				
Lamar Jackson 2,055 (17/7) Trace McSorley 77 (1/0)	Baker Mayfield 2,442 (21/7) Jarvis Landry 62 (1/0)			
RUSHING YAR	DS (AVG.)			
Lamar Jackson 669 (5.8) Gus Edwards 487 (4.8) J.K. Dobbins 451 (5.4)	Nick Chubb			
RECEIVING YARD	S (CATCHES)			
Marquise Brown 555 (41) Mark Andrews 454 (38) Willie Snead IV 379 (28)	Jarvis Landry 676 (54) Rashard Higgins 400 (25) Odell Beckham (IR) . 319 (23)			
POINT	-			
Justin Tucker 98 Mark Andrews 36 J.K Dobbins 26	Cody Parkey84 Kareem Hunt			
INTERCEPTION	IS (YARDS)			
Marcus Peters	Goodson/Ward 2 (N/A) 6 Players Tied 1 (N/A)			
SACKS (Y	ARDS]			
Yannick Ngakoue 6 (34) Campbell/Judon 4 (N/A)	Myles Garrett 10.5 (85.5) Olivier Vernon 5 (17)			
TACKL				
Patrick Queen83 Chuck Clark75	B.J. Goodson81 Andrew Sendejo61			
GROSS PUNTI				
Sam Koch 45.1 (43.0)	Jamie Gillan 44.4 (38.6)			
FIELD GDAL Justin Tucker 21/23 (91.3)	5 [PCT.] Cody Parkey 17/19 (89.5)			
PUNT RETURN Y James Proche II 175 (8.3)				
<i>KICKOFF RETURN</i> Devin Duvernay 468 (29.3)				

2020 TALE OF THE TAPE

Category	Ravens	Browns
Record	7-5	
Best Streak	Won 3	Won 4
Points Scored		
TDs Scored		
Rushing TDs Scored		12
Passing TDs Scored		
TDs on Returns.		
Points Against		
TDs Allowed		
Rushing TDs Allowed		11
Rushing TDs Allowed Passing TDs Allowed		
TDs on Returns Allowed		
Time of Poss. Avg		
KOR Avg. For.		
KOR Avg. Against.		
PR Avg. For	8.3	4.8
PR Avg. Against		
Sacks		
Sacks Allowed		
Interceptions		10
Interceptions Thrown		
Fumbles Lost/Recovered		6/10

RAVENS / BROWNS INFORMATION

RAVENS / BROWNS CONNECTIONS

Franchise Connections

• Baltimore EVP and Hall of Fame TE **Ozzie Newsome** played 13 seasons (1978-90) in Cleveland. After his playing career, he held several front office positions in Cleveland, before moving to Baltimore as VP of player personnel in 1996.

• Ravens **QB Robert Griffin III** played for the Browns for the 2016 season. Ravens **ILB L.J. Fort** and **WR/RS Willie Snead IV** began their careers as undrafted rookie free agents with the Browns.

• Baltimore SVP of football operations **Pat Moriarty** started his NFL career with the Browns as a running back in 1979. He went on to join Cleveland's front office as the director of business operations in 1994.

• The Ravens' staff is comprised of many executives who were invited to join the franchise when it moved from Cleveland, including: SVP of football operations **Pat Moriarty**, executive vice president **Kevin Byrne**, VP of football video operations **Jon Dubé**, SVP of operations **Bob Eller** and VP of IT **Bill Jankowski**.

• Baltimore director of player personnel **George Kokinis** was the Browns' GM in 2009. Kokinis began his career with Cleveland as an operations intern (1991) and then as a scout (1992-95).

• Ravens senior player personnel executive **Vincent Newsome** played two seasons (1991-92) for the Browns before becoming a special assignment scout for the team from 1993-95.

Local Connections

• Baltimore **DT Brandon Williams** (Harmony Prep), **DE Derek Wolfe** (Beaver Local), **ILB Malik Harrison** (Walnut Ridge) and **G/C Matt Skura** (Worthington Kilbourne) played high school football in Ohio.

• Ravens SVP of football operations **Pat Moriarty** was born in Cleveland and was inducted into the athletic Hall of Fame at Benedictine HS. Baltimore head coach **John Harbaugh** (Perrysburg), defensive coordinator **Don Martindale** (Trotwood), executive vice president **Kevin Byrne** (Cleveland) and equipment manager **William Sheridan** (Lakewood) are also Ohioans.

• Ravens offensive coordinator **Greg Roman** played collegiately at John Carroll University, on the east side of Cleveland.

• Cleveland GM Andrew Berry is from Bel Air, Md., while P Jamie Gillan is a native of Leonardtown, Md.

• Browns chief strategy officer **Paul DePodesta** began his career in pro sports as an intern for the CFL's Baltimore Stallions in 1995. Cleveland director of equipment operations **Brad Melland** also worked for the Stallions from 1994-95.

College Connections

• Baltimore **TE Mark Andrews** and **WR Marquise Brown** caught passes from Browns **QB Baker Mayfiel** at Oklahoma in 2017. Ravens **T Orlando Brown Jr.** and **G Ben Powers** anchored the Mayfield-led offense as starting O-linemen that season.

• Ravens **ILB Patrick Queen** and Browns **LB Jacob Phillips** started 11 games together for the LSU Tigers in their 2019 National Championship campaign. Queen, the first LSU player ever selected by the Ravens, and Phillips were two of a NCAA record-tying 14 LSU players selected in the 2020 NFL Draft.

2020 SCHEDULE FACTS

During the NFL's 2020 regular season, the Baltimore Ravens were scheduled to play five primetime games, including two at home and three on the road.

• Baltimore hosted the reigning Super Bowl champion Kansas City Chiefs in Week 3 on Monday Night Football and welcomed the Dallas Cowboys to Charm City for a Thursday night showdown in Week 13. (The game was then moved to the following Tuesday.)

• The Ravens' primetime road games include Week 10's defeat at New England, a Thanksgiving night contest at Pittsburgh (Week 12, which was moved Dec. 2 at 3:40 p.m.) and a Monday night tilt at Cleveland (Week 14).

• Baltimore has four primetime games during a five-week span (Weeks 10-14). This five-week slate includes three opponents (at New England, vs. Tennessee and vs. Dallas) that all made the playoffs during the 2019 season and two road divisional contests (at Pittsburgh and at Cleveland).

• The Ravens have three-straight primetime games from Weeks 12-14: at Pittsburgh (Thanksgiving, but was moved to 3:40 p.m. on Dec. 2), vs. Dallas (last Tuesday night) and at Cleveland (this coming Monday night).

• Baltimore has not played five primetime regular season games since 2011, and 2020 marks just the second such instance in franchise history.

• Prior to 2020, the Ravens last hosted a Monday Night Football game in 2017 (vs. Houston). With the KC matchup, Baltimore has now played at home on Monday night just three times since head coach John Harbaugh's 2008 arrival. (The Ravens have been given 13 road Monday night games, including in 2020 on 12/14 at Cleveland, during Harbaugh's 13-year tenure.)

• In primetime home games during the John Harbaugh Era (since 2008), Baltimore owns a 15-2 record, winning 13 of its last 14.

RAVENS RADIO BROADCASTS

• The Ravens' 2020 radio team features Gerry Sandusky, with former Ravens FB Femi Ayanbadejo and TE Dennis Pitta. (Each will join Sandusky in the booth for eight games.) Sandusky, WBAL-TV 11's sports director, delivers the play-by-play for the broadcast team, while Ayanbadejo and Pitta serve as color analysts.

• Games can be heard on 98Rock WIYY (97.9 FM), WBAL 1090 AM/101.5 FM, baltimoreravens.com and in the Ravens mobile app (when in Baltimore). The network broadcasts each game with 30 affiliates spanning five states – Maryland, Delaware, Kentucky, Pennsylvania and West Virginia – and Washington, D.C.

• Additionally, Ravens games can be heard in Spanish on WDCN La Nueva 87.7 FM in the D.C. area. Games are called by David Andrade and Gustavo Salazar, with Ximena Lugo-Latorre serving as reporter and producer.



RAVENS WINNING WAYS

- TOP FRANCHISES / SINCE 2000 - Comment

TOTAL WINS

- 1. New England Patriots . . 273 2. Pittsburgh Steelers. . . . 231
- 3. Green Bay Packers 219 4. Indianapolis Colts. 218
- 5. BALTIMORE RAVENS ... 212
- 6. Philadelphia Eagles ... 207

WINNING SEASONS

1. New England Patriots . . 19 2. Pittsburgh Steelers. . . . 16 3. Green Bay Packers 15 4. Baltimore Ravens 14 Indianapolis, Seattle 14

SUPER BOWL BERTHS

1. New England Patriots9
2. New York Giants3
Pittsburgh Steelers3
Seattle Seahawks 3
5. BALTIMORE RAVENS 2
Car., Den., Ind., Phi., SF 2

PLAYOFF BERTHS

- 1. New England Patriots . . 17
- 2. Green Bay Packers 14 Indianapolis Colts14
- 4. Philadelphia & Seattle . . 13
- 6. BALTIMORE & Pittsburgh. . 12

TWO-TIME SUPER BOWL CHAMPIONS SUPER BOWL

In a magnificent effort showcasing thrilling performances by their defense, offense and special teams units, the Baltimore Ravens won Super Bowl XXXV with a 34-7 victory over the New York Giants. Allowing the Giants a meager 152 total net yards, New York's attack crossed midfield just twice, while Baltimore's "D" posted 4 INTs. LB Ray Lewis was named the game's MVP, capping an accolade-filled season in which he was also tabbed the NFL's Defensive Player of the Year.

Baltimore defeated San Francisco, 34-31, in Super Bowl XLVII, capturing the franchise's second World Championship. After an amazing first-half performance, the Ravens took a commanding 28-6 lead. But following a bizarre, 34-minute power outage that halted play, the 49ers stormed back into contention. Clinging to a 34-29 edge late in the game, the Ravens stood firm on a pivotal goal-line stand, jamming SF on four-straight plays inside the 7-yard line. QB Joe Flacco was named the game's MVP.

PLAYOFF PERFORMERS

FRANCHISE PLAYOFF WINNING PERCENTAGES (Since 1970 Merger)

	(enice re/eniciger,		
<u>Rk.</u>	Team	Record	Pct.
	New England Patriots******	36-20	.643
	New York Giants****	20-12	.625
3.	San Francisco 49ers****	32-20	.615
4.	Baltimore Ravens**	15-10	.600
	Pittsburgh Steelers*****	36-24	.600
* Number of Super Bowl Titles			

SUPER BOWL TITLES

1. New England Patriots	õ
2. BALTIMORE RAVENS 2	2
New York Giants	2
Pittsburgh Steelers	2
5. Den., GB, Ind., KC,	1
NO Phi Sea TB	1

PLAYOFF GAMES

- 1. New England Patriots . . 41 2. Green Bay, Indianapolis. . 26 Philadelphia, Seattle ... 26
- 6. BALTIMORE RAVENS 25
- Pittsburgh Steelers....25

CONF. TITLE GAMES

1. New England Patriots 13	
2. Philadelphia Eagles 6	
Pittsburgh Steelers6	
4. Green Bay Packers 5	
5. BALTIMORE RAVENS 4	
Ind. & SF 4	

PLAYOFF WINS

1. New England Patriots 30
2. BALTIMORE RAVENS 15
Pittsburgh Steelers15
4. Philadelphia Eagles 14
Seattle Seahawks 14

TOTAL WINS

1. New England Patriots . . 168 2. Pittsburgh Steelers. . . . 142 3. Green Bay Packers . . . 138 New Orleans Saints . . . 138 5. BALTIMORE RAVENS . . . 135 6. Seattle Seahawks 127

7. Indianapolis Colts 122 8. Kansas City Chiefs 118 9. Atlanta Falcons 117

PLAYOFF GAMES

1. New England Patriots . . 24

2. Green Bay Packers 18

5. Pittsburgh Steelers. . . . 14

PLAYOFF ROAD WINS

1. BALTIMORE RAVENS 7

2. Green Bay Packers 5

3. New York Jets 4

4. Philadelphia Eagles 3

SF 49ers, Sea. Seahawks...3

Tennessee Titans 3

REG. SEASON HOME WINS

1. New England Patriots. . 86 2. Green Bay Packers 76

3. BALTIMORE RAVENS75

4. Pittsburgh Steelers 74 5. New Orleans Saints 72

3. BALTIMORE RAVENS 17

Seattle Seahawks 17

🗶 🖊 🖛 JOHN HARBAUGH ERA 🖛 🖉 🖉 🥓 *[SINCE 2008]*

PLAYOFF BERTHS 1. New England Patriots . . 11

2. Green Bay Packers 9
3. BALTIMORE RAVENS 8
Kansas City Chiefs8
New Orleans Saints 8
Seattle Seahawks 8
5. Indianapolis Colts 7
Philadelphia Eagles 7
Pittsburgh Steelers7

PLAYOFF WINS

1. New England Patriots 16
2. BALTIMORE RAVENS 10
Green Bay Packers 10
Seattle Seahawks 10
5. Pittsburgh Steelers 8

AFC TITLE GAMES

- 1. New England Patriots ... 8 2. BALTIMORE RAVENS 3
- Pittsburgh Steelers. 3
- 4. Denver Broncos 2 Indianapolis Colts. 2
 - KC Chiefs, NY Jets 2

REG. SEASON WINS

1. New England Patriots 152
2. Pittsburgh Steelers 134
3. New Orleans Saints 131
4. Green Bay Packers 128
5. BALTIMORE RAVENS 125

- 6. Seattle Seahawks 117
- 6. Minnesota Vikings 68 7. Indianapolis Colts 116 Seattle Seahawks 68

SUPER BOWL SUCCESS

The Baltimore Ravens are one of four franchises (New England, NY Giants and Pittsburgh) to win multiple Super Bowls since 2000.

HEAD COACH JOHN HARBAUGH

ALL-TIME RAVENS COACHING RECORDS

John Harbaugh is the third head coach in Baltimore Ravens history. He is the franchise's all-time winningest coach (135 total victories).

<u>Coach</u> John Harbaugh	<u>Seasons</u> 2008-20	<u>Reg. Season</u> 125-79	<u>Playoffs</u> 10-7	<u>Total</u> 135-86
Brian Billick	1999-2007	80-64	5-3	85-67
Ted Marchibroda	1996-98	16-31-1	n/a	16-31-1

HARBAUGH COACHING RECORDS (2008-20)

- Regular Season Record. . 125-79

- Super Bowl Record1-0

RAVENS WINS UNDER HARBAUGH

TOTAL NFL WINS / INCLUDING PLAYOFFS / SINCE 2008

<u>Rk.</u>	Team	Total Wins
	New England Patriots	168
2.	Pittsburgh Steelers	142
3.	Green Bay Packers	138
	New Orleans Saints	138
5.	Baltimore Ravens	135

HARBS' RAVENS TENURE

Year	Record	Playoffs (Result)
2020	7-5	n/a
2019	14-2	0-1 (No. 1 Seed / Advanced to Div. Round)
2018	10-6	0-1 (Advanced to Wild Card Round)
2017	9-7	No Playoff Berth
2016	8-8	No Playoff Berth
2015	5-11	No Playoff Berth
2014	10-6	1-1 (Advanced to Divisional Round)
2013	8-8	No Playoff Berth
2012	10-6	4-0 (Won Super Bowl XLVII)
2011	12-4	1-1 (Advanced to AFC Championship)
2010	12-4	1-1 (Advanced to Divisional Round)
2009	9-7	1-1 (Advanced to Divisional Round)
2008	11-5	2-1 (Advanced to AFC Championship)

AN ELITE GROUP

MOST PLAYOFF WINS BY A COACH / FIRST 12 SEASONS / ALL TIME

<u>Coach (Team)</u>	Playoff Wins	<u>Seasons</u>
Joe Gibbs (Was.)	16	1981-92
Chuck Noll (Pit.)	14	1969-80
Bill Belichick (Cle. & NE)	13	1991-95, 2000-06
John Harbaugh (Bal.)	10	2008-19
Pete Carroll (NYJ, NE & Se	a.) 10	1994, 1997-98, 2010-17
Mike McCarthy (GB)	10	2006-17
Bill Parcells (NYG)	10	1983-90, 1993-96
Andy Reid (Phi.)	10	1999-2010
George Seifert (SF & Car.)	10	1989-96, 1999-2001
Don Shula (Bal. & Mia.)	10	1963-74
Bill Walsh (SF)	10	1979-88

HARBAUGH FAST FACTS

SUPER BOWL

CHAMPION

2019 NFL COACH OF THE YEAR

In 2019, John Harbaugh became the first Ravens coach ever to win *The Associated Press* NFL Coach of the Year Award. Harbaugh has led the Ravens to a playoff berth in eight (2008-12, 2014 & 2018-19) of his 12 seasons, and in 2012, captured the franchise's second Super Bowl title.

Here are several more Harbaugh quick hits:

• In 2019, the Ravens posted a franchise-best 14-2 record. Baltimore won a team-record 12-straight games to close out the regular season, also earning the franchise's first-ever No. 1 playoff seed.

• Coach Harbaugh has led the Ravens to four AFC North Division titles (2011-12, 2018-19).

• Under Harbaugh, Baltimore is one of four teams (NE, GB & Sea.) to earn a playoff berth in eight of the past 12 full seasons.

• The Ravens' 10 playoff wins since 2008 tie (GB & Sea.) for second most in the NFL (New England - 16).

• Under "Harbs," the Ravens have secured an appearance in three AFC Championship games (2008, 2011 & 2012).

• "Harbs" is the only head coach in NFL history to win a playoff game in each of his first four and five seasons.

• John and his brother, Jim (formerly of the 49ers), are the only head coaches to advance to three conference title games in the first five years as NFL bosses.

• Harbaugh is the only coach in NFL history to win a playoff game in six of the first seven seasons of a coaching career.

• In 2012, Harbaugh became the third coach (with Bill Cowher & Chuck Knox) since the 1970 merger to guide his team to the playoffs in each of his first five seasons.

• With the Ravens' 2014 playoff berth, Harbaugh became one of eight coaches in NFL history to make the postseason in six of their first seven seasons coaching.

• Harbaugh, Tom Landry (Dal.) and Tom Coughlin (Jax./NYG) own the most road playoff wins (7) by a HC in NFL history.

HEAD COACH JOHN HARBAUGH

ACTIVE HEAD COACH WINNING PERCENTAGE

Baltimore Ravens head coach John Harbaugh owns the fifth-best winning percentage (.611) among active coaches (min. 75 games), compiling a strong 135-86 record (including playoffs).

ACTIVE HEAD COACHES / CAREER WINNING PERCENTAGE (Totals Include Regular Season and Playoff Games / Min. 75 Games)

<u>Rk.</u>	<u>Coach</u>	<u>Team</u>	<u>Seasons</u>	<u>Record</u>	<u>Pct.</u>
1.	Bill Belichick	Cle./NE	1991-95, 2000-20	310-145	.681
2.	Mike Tomlin	Steelers	2007-20	152-82-1	.649
3.	Sean Payton	Saints	2006-20	149-86	.634
4.	Andy Reid	Phi./KC	1999-2020	233-143-1	.619
5.	John Harbaugh	Ravens	2008-20	135-86	.611
6.	Pete Carroll	NYJ/NE/Sea.	'94, '97-99, '10-20	152-103-1	.596
7.	Mike McCarthy	GB/Dal.	2006-18, 2020	138-94-2	.594

HARBS' REG. SEASON TRENDS

On grass
Artificial turf
September
October
November
December
January
Leading at halftime101-20
Leading after 3 quarters
When scoring first92-27
Positive or even turnover ratio100-34
Scoring 20 or more points108-37
Scoring 30 or more points50-5
Totaling 350 or more net yards72-30
Rushing for 150 or more yards49-11
Holding opp. under 250 net yards45-7
Holding opp. under 21 points103-16
Holding opp. under 15 points

POSTSEASON SUCCESS: ACTIVE COACHES

PLAYOFFS WIN PERCENTAGE (Min. 6 Games)						
<u>Rk.</u> <u>Coach</u>	<u>Rec.</u>	Pct.				
1. Bill Belichick	31-12	.721				
2. Doug Pederson	4-2	.667				
3. John Harbaugh	10-7	.588				
4. Jon Gruden	5-4	.556				
Mike McCarthy	10-8	.556				
6. Pete Carroll	11-9	.550				

SUPER BOWL TITLES	
1. Bill Belichick	6
2. John Harbaugh	1
Pete Carroll	
Jon Gruden	1
Sean Payton	1
Doug Pederson	
Andy Reid	1
Mike Tomlin	1

HARBAUGH'S CAREER STOPS

Team	Position	<u>Years</u>
Baltimore Ravens	Head Coach	2008-20
Philadelphia Eagles	Secondary	2007
Philadelphia Eagles	Special Teams Coord.	1998-2006
Indiana University	DBs/Special Teams Coord.	1997
University of Cincinnati	Assistant Head Coach	1995-96
University of Cincinnati	TEs/OLBs/RBs/Special Teams	1989-94
Morehead State	DBs/ST Coord./S&C Coach	1988
University of Pittsburgh	Tight Ends	1987
Western Michigan	Graduate Assistant	1984-86

RAVENS UNDER HARBAUGH: SINCE 2008 75

AFC TITLE GAMES 2nd Most, tied, Pit.

ROAD PLAYOFF WINS NFL High

PLAYOFF BERTHS 3rd Most, tied, Sea.

PLAYOFF WINS 2nd Most. tied. GB & Sea.

WINS AT HOME 3rd Most

TOTAL VICTORIES 5th Most

Baltimore Ravens AFC North Fast Facts: Under head coach John Harbaugh (since 2008), the Ravens are 47-29 against AFC North division foes. When facing the Browns, Harbaugh's Ravens are 21-4, producing a 10-2 mark in Cleveland and winning five of the past six matchups. In these 12 road games, Baltimore has outscored the Browns 288-191.

RAVENS SPECIAL TEAMS NOTES

A RICH HISTORY OF SPECIAL TEAMS

Following the retirement of longtime ST coordinator Jerry Rosburg, Chris Horton took over as the Ravens' special teams coach in 2019. Horton, who served as Rosburg's assistant for three seasons (2016-18), leads the standout special teams battery.

• Six Ravens have earned 10 combined Pro Bowl honors during the John Harbaugh Era (since 2008): ST Brendon Ayanbadejo (2008), K Billy Cundiff (2010), RS Jacoby Jones (2012), K Justin Tucker (2013, 2016 & 2019), LS Morgan Cox (2015, 2016 & 2019) and P Sam Koch (2015).

Prime Kicker & Punter 🚧 🖊 💻 🖉 🖉

• Three-time Pro Bowl K Justin Tucker, who the Ravens signed as a rookie free agent, owns the NFL's most FGs (286) since entering the NFL in 2012. With a 90.8% career success mark, "Tuck" is the most accurate kicker in league history (286-of-315 on FGAs). Earning his first Pro Bowl nod in 2015, P Sam Koch's 46.7 gross average ranked No. 9 in the NFL that season, while his 42.9 net average was No. 2. In 2017, Koch led the NFL in both punts inside the 10 (16) and the 20 (a franchise-record 40).

Ravens' Punt Return Men Soar 🚧 🖉 🛲 🖉 🖉 🖉

• Dating back to 2011, six different Ravens have returned punts for touchdowns: WR Michael Campanaro, WR Kaelin Clay, WR Tandon Doss, CB Cyrus Jones, WR Jacoby Jones and DB Lardarius Webb.

Duvernay Continues Rookie KOR-TD Trend 🥢 🖉 🛲 🖉 🖉 🕬

• In Week 3 vs. KC, rookie WR Devin Duvernay produced a 93-yard KOR-TD. It marked the NFL's first KOR-TD of 2020 and was the Ravens' sixth KOR-TD since 2011, tied with KC for the NFL's second most. Only the Vikings (7) have produced more KOR-TDs dating back to 2011. Duvernay became the fifth rookie in Ravens history to return a kickoff for a TD: Patrick Johnson (1998), Yamon Figurs (2007), Lardarius Webb (2009) and David Reed (2010).


BALTIMORE BLOCK PARTY

Since 2014, the Ravens own the NFL's fifth-most blocked kicks (15), including an NFL-high 4 (tied) in 2016.

BLOCKED KICKS / SI		1	MOST BLOCK	
<u>Rk. Team</u>	<u>Blocks</u>		(2016 Se	ason)
1. New England	20	<u>Rk.</u>	<u>Team</u>	Blocks
2. Philadelphia	19	1.	Baltimore	
3. Denver & Miam	i16		Miami	4
5. Baltimore	15	3.	Five Teams.	3

RAVENS' 15 BLOCKS: BREAKDOWN (SINCE 2014)

Total Blocks 15	1st Qtr 4	When Losing 8
FG Blocks 9	2nd Qtr 2	When Winning 5
PAT Blocks 3 Punt Blocks 3	3rd Qtr 3 4th Qtr 6	When Tied 2 Record 11-4



SEVEN STRAIGHT IN TOP 6

From 2012-18, in the annual special teams report from senior NFL writer Rick Gosselin, Baltimore ranked in the NFL's Top 6 for seven-straight seasons. (Gosselin's report is recognized by NFL teams as a special teams measuring stick.)

RAVENS SPECIAL TEAMS RANKINGS IN RICK GOSSELIN'S ANNUAL REPORT (2012-18 Seasons)

<u>Seasor</u>	<u>1</u>	<u>Ranking</u>
2018		6th
2017		4th
2016		5th
2015		1st
2014		5th
2013.		5th
2012.		2nd

No other NFL team was in the Top 6 (or even the Top 10) in each season from 2012-18.

TOP KOR AVERAGE

Since 2008, when John Harbaugh became the Ravens' head coach, Baltimore owns the NFL's No. 1 KOR average (24.9).

NFL KICKOFF RETURN AVERAGE (Since 2008 / Harbaugh's Baltimore Tenure)

<u>Rk.</u>	<u>Team</u>	<u>KOR</u>	<u>Yards</u>	<u>Avg.</u>	<u>Long</u>	<u>TDs</u>
1.	Baltimore Ravens	520	12,961	24.9	108 t	8
2.	Minnesota Vikings	565	13,727	24.3	109t	10
3.	New Orleans Saints	474	11,222	23.7	106t	2

RAVENS OFFENSIVE NOTES

2019 NFL ASSISTANT COACH OF THE YEAR

In his first season (2019) as the Ravens' offensive coordinator, Greg Roman led Baltimore's attack to record-setting heights, ultimately earning him 2019 NFL Assistant of Coach of the Year honors. (Following the 2018 season, the Ravens elevated Greg Roman to offensive coordinator.) Roman is a 22-year NFL coaching veteran who spent 2018 as the team's assistant HC/TEs coach. He joined John Harbaugh's staff in 2017 as a senior offensive assistant/TEs.

2019: A YEAR OF TEAM RECORDS

In 2019, Baltimore shattered single-season franchise records in total touchdowns (64), points (531), total net yards (6,521), rushing yards (3,296) and first downs (386).

TOTAL T	Ds	POIN	TS	NET YARDS		
<u>Rk. Year</u>	<u>TDs</u>	<u>Rk. Year</u>	Points	<u>Rk. Year</u>	<u>Yards</u>	<u>R</u>
1. 2019	64	1. 2019	531	1. 2019	6,521	1
2. 2009	47	2. 2014	409	2. 2018	5,999	2
3. 2014	46	3. 2012	398	3. 2014	5,838	3

SINGLE-GAME RECORDS SET IN 2019

On 9/8/19 at Miami, the Ravens established team records for most points (59) and yards (643) in a game, beating the Dolphins 59-10.

MOST TOTAL NET YARDS / RAVENS SINGLE-GAME HISTORY

<u>Rk.</u>	Yards	<u>Date/Opp.</u>	<u>Result</u>
1.	643	9/8/19 at Mia.	W, 59-10
2.	553	9/25/11 at STL	W, 37-7
3.	548	12/13/09 vs. Det.	W, 48-3

MOST POINTS / RAVENS SINGLE-GAME HISTORY

<u>Rk.</u>	<u>Points</u>	<u>Date/Opp.</u>	<u>Result</u>
1.	59	9/8/19 at Mia.	W, 59-10
2.	55	11/11/12 vs. Oak.	W, 55-20
3.	49	11/10/19 at Cin.	W, 49-13

Two of Baltimore's Top 3 all-time scoring outputs occurred in 2019.

200-YARD RUSHING OUTPUTS

Since QB Lamar Jackson became Baltimore's starter in Week 11 of 2019, the Ravens have rushed for at least 200 yards in 17 games.

MOST 200-YARD RUSHING OUTPUTS (Since Lamar Jackson's First NFL Start on 11/18/18)

• -		· · · · · · · · · · · · · · ·
<u>Rk.</u>	<u>Team</u>	200-Yard Rush Games
1.	Baltimore Ravens	17
2.	Tennessee Titans	8
3.	Minnesota Vikings	6
0.	winninge	U

RAVENS RUN GAME FAST FACTS

- Under John Harbaugh, when rushing for at least 125 yards, the Ravens have produced a 73-18 record. Baltimore is 49-11 when rushing for at least 150 yards and 25-3 when tallying at least 200 under "Harbs."
- Seven of the Ravens' all-time Top 12 rushing outputs have occured since 2018, when QB Lamar Jackson became the starter: 296 at Cle. in 2018 (3rd), 294 vs. Dal. in 2020 (4th), 285 at LAR in 2019 (6th), 269 vs. Cin. in 2019 (8th), 267 vs. Cin. in 2018 (9th), 265 vs. Pit. in 2020 (10th) & 265 at Mia. in 2019 (10th).
- The 2019 Ravens (nine) became the first team since the 1978 Patriots (11) with at least nine games of 200-or-more rushing yards in a season.

RUSHING YARDS		
łk.	Year	<u>Yards</u>
1.	2019	3,296
2.	2003	2,674
3.	2018	2,441

2019 ASSISTANT

COACH OF

THE YEAR

..... 2,441 20 / 100 STREAK IS BEST EVER

From Week 11 of 2018, when QB Lamar Jackson became the Ravens' starter, through Week 9 of 2020, Baltimore scored 20-plus points *and* rushed for at least 100 yards in 31-straight games. That mark, by far, is the NFL's longest such streak ever.

CONSECUTIVE GAMES W/ 20+ POINTS & 100 RUSH YARDS

		(INFL HISTORY)	Consec.
<u>Rk.</u>	<u>Team</u>	<u>Dates</u>	<u>Games</u>
1.	Baltimore	11/18/2018-11/08/2020	31
2.	Carolina	12/28/2014-12/20/2015	15
3.	San Fran.	11/01/1953-11/07/1954	14

RAVENS SET NFL RECORD

From Week 11 of 2018, when QB Lamar Jackson became the Ravens' starter, through Week 9 of 2020, Baltimore scored 20+ points in 31-straight regular season games, marking the longest streak in NFL history.

CONSECUTIVE GAMES SCORING 20+ POINTS (NFL History)

<u>Rk.</u>	<u>Team</u>	<u>Dates</u>	Consec. Games Scoring 20+
1.	Baltimore	11/18/2018-11/02/2020	31
2.	Denver	12/02/2012-11/09/2014	30
3.	St. Louis	09/12/1999-11/26/2000	28

مر المراجع MOST RUSHING YARDS مر المراجع ا

<u>Rk.</u>	<u>Team (Year)</u>	<u>Yards</u>	<u>Avg.</u>	<u>Att.</u>
1.	Baltimore (2019)	3,296	5.53	596
2.	New England (1978)	3,165	4.72	671
3.	Kansas Čity (1978)	2,986	4.50	663
4.	Chicago (1984)	2,974	4.41	674
Note: Baltimore's 5.53 ypc average also set an NFL record.				

RAVENS DEFENSIVE NOTES

WINK IS THE D.C.

In his first year (2018) as Baltimore's D.C., Don "Wink" Martindale led the Ravens' unit to a No. 1-overall ranking, allowing an NFL-best 292.9 yards per game. Baltimore also permitted the league's second-fewest points per game (17.9), just behind Chicago's 17.7. For his coaching efforts, Martindale was recognized by *SI/MMQB* as the Assistant Coach of the Year and was the AP NFL runner-up (then-Bears' DC Vic Fangio) for the same award.

In 2019, Martindale led the Ravens' unit to strong rankings once again, finishing No. 3 in scoring defense (17.6 ppg) and No. 4 in total defense (300.6 ypg).

2020 "D" NUMBERS TO RAVE ABOUT

Z – NFL defenders (CB Marcus Peters & rookie LB Patrick Queen) to register at least 2 FFs, 2 FRs and 1 INT entering Week 14.

Z – NFL defenders (S Chuck Clark & rookie LB Patrick Queen) to tally at least 2 FFs, 2 FRs and 1 D-TD entering Week 14.

B – An NFL-high FFs by CB Marlon Humphrey entering Week 14. With 1 more, he'll tie the Ravens' single-season record currently held by OLB Terrell Suggs (7 in 2011).

5 – Takeawavs (3 INTs & 2 FRs) by CB Marcus Peters, tving five players for the league's third most entering Week 14.

14 – Different Ravens to record at least a half-sack. Of Baltimore's 28 sacks, an NFL-high 8.5 have come from defensive backs. (Seattle is second best with 7.5 such sacks.)

18 – Takeaways by Baltimore's defense entering Week 14, tying New England for the NFL's 11th most.

92 – QB hits by the Ravens' defense, marking the NFL's second most entering Week 14. Pittsburgh (114) ranks first.

BALTIMORE: THE SHUTOUT CITY

Since 2017, 25 shutouts have been pitched by defenses throughout the NFL. Of those, a league-high 4 have come courtesy of the Ravens.

Rk. Team

MOST SHUTOUTS

(Since 1996 / Ravens' Inception) **Rk** Team Shutouts

	Itam		-
1	Baltimore	Ravens	

- 14 2. New England Patriots 13
- 3. San Francisco 49ers 12
- 1. Baltimore Ravens 2. New England Patriots 3

MOST SHUTOUTS

(Since 2017)

Shutouts

2

3. Den. / Jax. / LAR

RAVENS ALL-TIME "D" COORDINATORS

Don Martindale joined a long line of great Ravens defensive coordinators, four of whom have gone on to become NFL head coaches: Marvin Lewis (1996-2001), Mike Nolan (2002-04), Rex Ryan (2005-08) and Chuck Pagano (2011).

Don Martindale (2018-20) Dean Pees (2012-17)* Chuck Pagano (2011) Greg Mattison (2009-10)

Rex Ryan (2005-08) Mike Nolan (2002-04) Marvin Lewis (1996-2001)*

* Super Bowl-winning DC

2020 RANKINGS

		- States
	SCORING DEFE	VSE
k.	<u>Team</u>	PPG
1.	Pittsburgh	17.6
2.	Miami	17.7
3.	Baltimore	19.3
Т	HIRD-DOWN DE	FENSE
₹k.	<u>Team</u>	Pct.

<u>Rk. Team</u>	Pct.
1. Miami	32.2
2. LA Rams	35.3
3. Baltimore	35.8
4. Pittsburgh	36.1

MOST D-TDS / SII	NCE 2018
<u>Rk. Team</u>	<u>D-TDs</u>
1. Baltimore	12
2. LA Rams	10
3. Kansas City	9
New England .	9
New York Jets	

In 2019, Baltimore tied (TB) for the NFL lead with 6 defensive TDs (3 INTs & 3 FRs). Since Don Martindale was named defensive coordinator in 2018, Baltimore has produced an NFL-best 12 D-TDs, including 3 FR-TDs (L.J. Fort, Patrick Queen & Chuck Clark) this year.

RAVENS "D" UNDER HARBAUGH

Don Martindale leads a defensive unit that, during the John Harbaugh Era (2008-20), has been superb.

POINTS PER GAME ALLOWED	SCRIMMAGE TDS ALLOWED		
1. Baltimore 18.9	1. Baltimore		
2. Pittsburgh 19.0	2. Pittsburgh		
3. New England 19.1	3. New England 415		
TOTAL NET YARDS ALLOWED	OPPONENT PASSER RATING		
1. Pittsburgh 308.0	1. Baltimore 79.8		
2. Baltimore 315.6	2. Buffalo 81.5		
3. NY Jets 328.4	3. Pittsburgh 81.9		
RUSHING YARDS ALLOWED	THIRD-DOWN DEFENSE		
1. Pittsburgh 95.5	1. Baltimore		
2. Baltimore 97.4	2. Denver		
3. NY Jets 102.3	3. Philadelphia 36.9		
SACK CITY. USA			

In 2018's Week 6 win at the Titans, Baltimore racked up a franchisebest 11 sacks, tying for the second most by a team in league history. They also stand as the most in an NFL game since 2012 (SD, 11).

MOST SINGLE-GAME SACKS
RAVENS HISTORY

10/14/18 at Ten 11	
11/24/11 vs. SF9)
11/26/06 vs. Pit 9)
11/16/97 vs. Phi)

RAVENS PERSONNEL NOTES

	EV	P & GM ERIC DE	COSTA	
inaugural 1996 se Prior to being nan interview offers a	ason and then ascend ned EVP/GM – succee innually from multiple	ing to the personne ding the legendary (teams in recent yea	ne, first beginning as a I department's chief dec Dzzie Newsome – DeCos rs. However, he never s h what he envisioned to	ision-maker in 2019. sta, 49, received GM eriously considered
Baltimore's active roster includes 15 players (listed below) who have earned Pro Bowl honors during their I careers. Additionally, the Ravens have six players on their roster who've garnered AP first-team All-Pro accolad				
	MOST PRO I ON A 2020 WEEK		MOST FIRST-TEA ON A 2020 WEEK 1	
25TH RAVENS	<u>Rk.</u> <u>Team</u> 1. New Orleans 2. Baltimore 3. Chicago & Da	15	<u>Rk.</u> <u>Team</u> 1.Chicago2.BaltimoreAri., KC, NO & Teach	6
SEASON	 Mark Andrews Orlando Brown Jr. Calais Campbell* Morgan Cox 	 X Robert Griffin III X Marlon Humphrey* X Mark Ingram II X Lamar Jackson* 	 X Matthew Judon X Sam Koch X Marcus Peters* X Patrick Ricard 	 X Ronnie Stanley* X Justin Tucker* X Brandon Williams * First-Team All-Pro

FIRST-ROUND FINDS

The Ravens have tabbed 25 players in the first round. These picks have earned 64 combined Pro Bowls, multiple POTY Awards, an NFL MVP honor, two Super Bowl MVPs and three HOF selections.

RAVENS ALL-TIME FIRST-ROUND DRAFT PICKS			
<u>Year</u>	<u>Name</u>	<u>Pick</u>	<u>Pro Bowls</u>
1996	T Jonathan Ogden* –	4	11
1996	LB Ray Lewis* ++ ~ –	26	13
1997	LB Peter Boulware*	4	4
1998	CB Duane Starks*	10	
1999	CB Chris McAlister*	10	3 1
2000	RB Jamal Lewis*=	5	1
2000	WR Travis Taylor	10	
2001	TE Todd Heap*	31	2 9 7
2002	S Ed Reed*+ –	24	9
2003	OLB Terrell Suggs*+	10	7
2003	QB Kyle Boller	19	
2005	WR Mark Clayton*	22	_
2006	DT Haloti Ngata*	12	5
2007	G Ben Grubbs*	29	2
2008	QB Joe Flacco [^] ~	18	
2009	T Michael Oher*	23	
2011	CB Jimmy Smith	27	
2013	S Matt Elam	32	4
2014	LB C.J. Mosley*	17	4
2015	WR Breshad Perriman	26	1
2016	T Ronnie Stanley	6 16	1 1
2017 2018	CB Marlon Humphrey	16 25	I
2018	TE Hayden Hurst ΩB Lamar Jackson%	32	1
2018	WR Marquise Brown	25	1
2013	LB Patrick Queen	23	
% NFL MV = Offensive * All-Rooki	e Player of the Year	 Pro Footbal 	l Hall of Fame

Baltimore has drafted three players (Ogden, Lewis & Reed) who were selected to the Pro Football Hall of Fame. For Ogden & Lewis, it was the first time ever two players were drafted in the same round (1st in 1996) by a team and reached the HOF in their initial year of eligibility.

HOMEGROWN PRO BOWLERS

Year Drafted (Rd.)	Name	Pro Bowls
1996 (1st)	LB Ray Lewis	13
1996 (1st)	T Jonathan Ogden	11
2002 (1st)	S Ed Reed	9
2007 (3rd)	G Marshal Yanda	8
2003 (1st)	OLB Terrell Suggs	7
2006 (1st)	DT Haloti Ngata	5
1997 (1st)	OLB Peter Boulware	
2014 (1st)	LB C.J. Mosley	4
2015 (RFA)	LS Morgan Cox #	3
1999 (1st)	CB Chris McAlister	3 3 3
2008 (2nd)	RB Ray Rice	3
2012 (RFA)	K Justin Tucker #	
2001 (1st)	TE Todd Heap	2
1996 (5th)	WR/RS Jermaine Le	wis 2 2
2007 (4th)	FB Le'Ron McClain	
2000 (6th)	OLB Adalius Thomas	
2018 (3rd)	TE Mark Andrews	1
2018 (3rd)	T Orlando Brown Jr.	
2007 (1st)	G Ben Grubbs	1
2017 (1st)	CB Marlon Humphre	ey 1
2018 (1st)	QB Lamar Jackson	1
2016 (5th)	OLB Matthew Judor	
2013 (4th)	FB Kyle Juszczyk	1
2006 (6th)	P Sam Koch	1
2000 (1st)	RB Jamal Lewis	1
2017 (RFA)	FB Patrick Ricard #	1
2002 (RFA)	LB Bart Scott #	1
2016 (1st)	T Ronnie Stanley	1
2013 (3rd)	DT Brandon William	s 1
# Undrafted rookie free	agent Bold indicate	s 2019 Pro Bowler
29	25	4
Homegrown Ravens	Drafted Ravens	Undrafted Rookies
Pro Bowlers	To Earn Pro Bowl	To Earn Pro Bowl
	Honors	Honors

RAVENS PERSONNEL NOTES

RAVENS DRAFT SUCCESS ACROSS THE BOARD

- Jonathan Ogden ('96), Ray Lewis ('96), Peter Boulware ('97), Chris McAlister ('99), Jamal Lewis ('00), Todd Heap ('01), Ed Reed ('02),
 Terrell Suggs ('03), Haloti Ngata ('06), Joe Flacco ('08), Jimmy Smith ('11), C.J. Mosley ('14), Ronnie Stanley ('16), Marlon Humphrey ('17), Lamar Jackson ('18), Marquise Brown ('19), Patrick Queen ('20)
- 2ND Jamie Sharper ('97), Ray Rice ('08), Torrey Smith ('11), Courtney Upshaw ('12), Kelechi Osemele ('12), Timmy Jernigan ('14), J.K. Dobbins ('20)
- 3 🕫 🛶 Casey Rabach ('01), Marshal Yanda ('07), Lardarius Webb ('09), Brandon Williams ('13), Orlando Brown Jr. ('18), Mark Andrews ('18)
- UTH -- Edwin Mulitalo ('99), Jarret Johnson ('03), Le'Ron McClain ('07), Dennis Pitta ('10), Kyle Juszczyk ('13), Za'Darius Smith ('15), Tavon Young ('16)
- 57H 🗕 Jermaine Lewis ('96), Dawan Landry ('06), Arthur Jones ('10), Pernell McPhee ('11), Rick Wagner ('13), Matthew Judon ('16)
- 🔓 T 🕂 👝 Adalius Thomas ('00), Chester Taylor ('02), Sam Koch ('06), Haruki Nakamura ('08), Tyrod Taylor ('11), Chuck Clark ('17), Bradley Bozeman ('18)
- 7TH DeAngelo Tyson ('12), Michael Campanaro ('14), Zach Sieler ('18)
- **RFA** Mike Flynn ('97), Priest Holmes ('97), Will Demps ('02), Bart Scott ('02), Ma'ake Kemoeatu ('02), Jameel McClain ('08), Dannell Ellerbe ('09), Morgan Cox ('10), Justin Tucker ('12), James Hurst ('14), Zach Orr ('14), Patrick Onwuasor ('16), Michael Pierce ('16), Matt Skura ('16), Patrick Ricard ('17), Gus Edwards ('18)

RAVENS 20/20 CLUB

The Ravens' "20/20 Club" includes members of the personnel staff who started with as young assistants and grew into evaluators with more input. The term "20/20" refers to hiring 20-year-olds for \$20,000. But according to Ozzie Newsome: "The guys actually started when they were a little older than 20 and for more than \$20,000, but that's what we call them."

RAVENS "20/20 CLUB" GRADUATES / CURRENT SCOUTS

<u>Name</u>	Joined Ravens	<u>Current Title</u>
George Kokinis	1991 (w/ Browns)	Dir. of Player Personnel
Eric DeCosta	1996	EVP & General Manager
Joe Hortiz	1998	Dir. of Player Personnel
Mark Azevedo	2005	Asst. Dir. of Col. & Pro Pers.
David Blackburn	2007	National Scout
Andrew Raphael	2013	Southeast Area Scout
Brandon Berning	2015	Midwest/SW Area Scout
Joey Cleary	2015	West Area Scout
Patrick Williams	2016	College & Pro Scout
Corey Frazier	2017	Pro Scout
"Q" Attenoukon	2017	College & Pro Scout
Patrick McDono	ugh 2018	College & Pro Scout
Chas Stallard	2018	College & Pro Scout

ALL-PRO DRAFT PICKS

The success the Ravens have had drafting standout players since their 1996 Baltimore arrival cannot be ignored. Over the past 24 years, led by **Ozzie Newsome** and now **Eric DeCosta**, the Ravens have drafted an NFL-best 15 players who went on to earn *AP* first-team All-Pro honors. When including undrafted rookie **K Justin Tucker**, Baltimore has produced 16 "homegrown" *AP* first-team All-Pro selections.

MOST DRAFT CHOICES TO EARN *AP* FIRST-TEAM All-PRO (Since 1996 / Ravens Inception)

2. Caro 3. Kans	<u>nore Ravens</u> lina Panthers as City, New England nnessee	Players 15 13 12 12
X Marlon Humphrey Lamar Jackson [^] (Jamal Lewis (1) Jermaine Lewis (⁷ Ray Lewis (7) (1st-Team All-Pros)	1) × Le'Ron McClain (1) × Haloti Ngata (2)	 Ed Reed (5) Ronnie Stanley^ (1) Terrell Suggs (1) Adalius Thomas (1) Marshal Yanda (2) (^ Current Raven)

THE WIZARDRY OF OZ

Ozzie Newsome's legacy is unlike any the game has seen. Known throughout all of sports as a premier leader, Newsome is a Hall of Fame player, the architect of Baltimore's 2000 and 2012 Super Bowl championship teams and an elite evaluator who became the NFL's first African American GM. In 2019, his longtime top lieutenant, Eric DeCosta, took over as the Ravens' EVP & GM. However, Newsome maintains a significant role within the organization as its executive VP.

OZZIE NEWSOME CAREER SNAPSHOT

- NFL's first African American General Manager (promoted in 2002)
- Architect of Ravens 2000 & 2012 Super Bowl Championship Teams
- NFL Executive of the Year (2000) Pro Football Hall of Fame (class of 1999)
- State of Alabama Hall of Fame (class of 1995)
- National Football Foundation College Hall of Fame and NCAA Hall of Fame (class of 1994)
- 13-Year NFL Tight End with Browns (1978-90) Three-Time Pro Bowler (1981, 1984-85)
 - Four-Time Cleveland Touchdown Club Offensive Player of the Year
 - Member of Three Major NFL Policy-Making Groups: Competition Committee, Diversity Committee & Player Care Foundation Board

IRONMEN / TURNOVERS NOTES

KOCH'S GAMES STREAK

P Sam Koch has played in 236 consecutive games, ranking as the NFL's third-longest streak among active players. Koch has never missed a game since being drafted by the Ravens in 2006.

NFL CONSECUTIVE GAMES PLAYED / ACTIVE STREAKS

Games

Rk. Player

- 1. LS L.P. LaDouceur (Dal.) 249
- 2. QB Philip Rivers (Ind.) 237
- 3. P Sam Koch (Bal.). 236
- 4. K Mason Crosby (GB)..... 220
- 5. LS J.J. Jansen (Car.) 188
- 6. LS Don Muhlbach (Det.) 174

RAVENS IRONMEN

RAVENS CONSECUTIVE GAMES PLAYED / ACTIVE STREAKS

<u>Rk.</u>	<u>Player</u>	Games
1.	Sam Koch	236
2.	Justin Tucker	140
3.	Chuck Clark	51

RAVENS CONSECUTIVE GAMES PLAYED / ALL-TIME STREAKS

	<u>Player</u>	<u>Games</u>	<u>Years</u>
1.	Sam Koch	236	2006-present
2.	Justin Tucker	140	2012-present
3.	Jarret Johnson	129	2003-11
4.	Joe Flacco	122	2008-2015
5.	Anthony Levine Sr.	. 117	2013-20
	Peter Boulware	111	1997-2003

BAVENS ALL-TIME GAMES PLAYED

<u>Rk.</u>	<u>Player</u>	<u>Games</u>	<u>Years</u>	
1.	Sam Koch	236	2006-present	
2.	Terrell Suggs	229	2003-18	
3.	Ray Lewis	228	1996-2012	
4.	Matt Stover	207	1996-2008	
5.	Jonathan Ogden	177	1996-2007	
	Marshal Yanda	177	2007-19	
7.	Joe Flacco	163	2008-18	
8.	Morgan Cox	161	2010-present	
9.	Ed Reed	160	2002-12	
10.	Jarret Johnson	143	2003-11	
11.	Justin Tucker	140	2012-present	
12.	Chris McAlister	135	1999-2008	
	Haloti Ngata	135	2006-14	
14.	Kelly Gregg	134	2001-10	
15.	Mike Flynn	133	1998-2007	
	Todd Heap	133	2001-10	

TWO DURABLE RAVENS

Among active NFL players, P Sam Koch (236) & K Justin Tucker (140) rank at or near the top of respective positions for current streaks of most consecutive games played.

CONSECUTIVE GAMES PLAYED / CURRENT NFL STREAKS

	,
PUNTERS	KICKERS
1. Sam Koch (Bal.) 236	1. Mason Crosby (GB) 220
2. Britton Colquitt (Min.)172	2. Justin Tucker (Bal.)140
3. Johnny Hekker (LAR) . 140	3. Brandon McManus (Den.) 107

TURNOVER MARGIN SINCE 2008

Since John Harbaugh's 2008 Baltimore arrival, the Ravens have produced the NFL's fifth-best turnover differential (+56).

NFL's TOP TURNOVER DIFFERENTIALS (Since 2008 / John Harbaugh Era)

	(ee. =			
<u>Rk.</u>	<u>Team</u>	<u>Takeaways</u>	Giveaways	<u>Turnover Diff.</u>
1.	New England	361	206	+155
2.	Green Bay	332	223	+109
3.	Kansas City	326	249	+77
4.	Seattle	332	261	+71
5.	Baltimore	326	270	+56
6.	Atlanta	303	267	+36

Note: The Ravens (+3) tie for 12th in the NFL in 2020.

TURNOVER MARGIN AT HOME

Baltimore owns a +57 differential at home during the John Harbaugh Era, tying for the league's third-best mark.

NFL's TOP TURNOVER DIFFERENTIALS / AT HOME (Since 2008 / John Harbaugh Fra)

	(enice leve, com nanaugh lia,				
<u>Rk.</u>	<u>Team</u>	<u>Takeaways</u>	<u>Giveaways</u>	<u>Turnover Diff.</u>	
1.	Green Bay	187	98	+89	
2.	New England	188	105	+83	
3.	Baltimore	178	121	+57	
	Seattle	178	121	+57	

TURNOVER TABLE SINCE 2000

<u>Year</u>	<u>TA/T0</u>	Plus/Minus	<u>Record</u>
2020	18/15	+3	7-5
2019	25/15	+10	14-2
2018	17/20	-3	10-6
2017	34/17	+17	9-7
2016	28/23	+5	8-8
2015	14/28	-14	5-11
2014	22/20	+2	10-6
2013	24/29	-5	8-8
2012	25/16	+9	10-6
2011	26/24	+2	12-4
2010	27/20	+7	12-4
2009	32/22	+10	9-7
2008	34/21	+13	11-5
2007	23/40	-17	5-11
2006	40/23	+17	13-3
2005	26/36	-10	6-10
2004	34/23	+11	9-7
2003	41/38	+3	10-6
2002	31/32	-1	7-9
2001	28/36	-8	10-6
2000	49/26	+23	12-4
Total	598/524	+74	197-135

THE RAVENS ARE ...

Since 2000, here are the Ravens' records in a g	jame:
When turnover ratio is +2 or better	87-5
When turnover ratio is +1 or better	123-17
When turnover ratio is even	. 39-28
When turnover ratio is negative	. 33-88

THAT M&T MAGIC

HOME UNDER HARBS

Under John Harbaugh (since 2008) the Ravens own the NFL's third-best home winning percentage (.735), going 75-27 at M&T Bank Stadium.

NFL'S BEST REGULAR SEASON HOME RECORDS (John Harbaugh Era / Since 2008)

<u>Rk.</u>	Team	Record	Pct.
1.	New England Patriots	86-16	.843
2.	Green Bay Packers	76-24-2	.755
3.	Baltimore Ravens	75-27	.735
4.	Pittsburgh Steelers	74-29	.718
5.	New Orleans Saints	72-30	.706

RAVENS DEFEND THE BANK

The Ravens have been outstanding at home since they arrived in Baltimore. Below are their respective home records and corresponding NFL rankings during several periods.

RAVENS HOME RECORDS / NFL RANKINGS

Time Period (Milestone)	<u>Record</u>	<u>NFL Rank</u>
Since 2010 (Past 10-Plus Seasons)	63-23	3
Since 2008 (John Harbaugh's Arrival)	75-27	3
Since 2000 (First Super Bowl Season)	121-45	2
Since 1998 (M&T Bank Stadium Opened	129-53	3
Since 1996 (Team's Inception)	136-61-	1 4

HOME "D" UNDER HARBS [SINCE 2008]



Dating back to 2008, the Ravens have outscored opponents 2,611 to 1,732 at home. In their 75 wins during this span, the margin of victory has been 14.6 points per game.

The Ravens own a +879 point differential at home under John Harbaugh, ranking No. 3 in the NFL (NE is +1,193, GB is +892).

Baltimore is 36-0 under Harbaugh when allowing 12 points or fewer at home.

HOME "D" DOMINANCE DATES WAY BACK

The Ravens' "D" has been stout at home for many seasons. Since 2003, Baltimore ranks at the top in several key categories:

BEST NFL DEFENSES AT HOME / SINCE 2003		
POINTS PER GAME TOTAL DEFENSE		
(Fewest Allowed) (Fewest Yards Allo		
1. Baltimore 16.7	1. Baltimore	
2. New England 17.0	2. Pittsburgh	
3. Pittsburgh18.2	3. NY Jets	
INTERCEPTIONS	DEFENSIVE TDs	
1. New England 172	1. Arizona 32	
2. Baltimore 166	2. Baltimore 31	
3. Green Bay 165	Green Bay 31	
4. Cincinnati 163	4. Tennessee 29	

HOME FAST FACTS

- The Ravens are 22-8 at home in the month of December under John Harbaugh and 42-16 in such games during their history.
- Under Coach Harbaugh, the Ravens are 22-6 in November home games, producing the NFL's second best such record. The Ravens have won 20 of their past 25 home games during the month.
- Under Coach Harbaugh, the Ravens are 19-4 in September home games. The Ravens have won 22 of their past 26 home games in the month of September (dating back to 2006).
- Under Coach Harbaugh (since 2008), Baltimore has gone 20-5 against NFC teams at M&T Bank Stadium, producing the best home record by an AFC squad vs. the "other" conference.
- Baltimore has won 23 of its last 28 home games vs. NFC teams.
- In their history, the Ravens have hosted 20 games when the temperature was below 40 degrees. Baltimore is 17-3 in such games.
- Baltimore is 8-2 at home in November against AFC North foes under Harbaugh. Overall under Harbaugh, the Ravens are 26-12 in home games played against AFC North foes.
- Baltimore has won 22 of its last 31 home games vs. AFC North foes.
- The Ravens are 17-4 at home all time against teams from the West Coast (Ari. 3-1, Oak. 6-1, LAC 3-1, SF 3-0 and Sea. 2-1).

BEST HOME DEFENSE

Baltimore has permitted an NFLbest 17.0 ppg at home during the John Harbaugh Era. Under "Harbs," the Ravens are 34-0 at home when allowing 10 points or fewer. In 22 of those games, the Ravens gave up no more than 7 points.

FEWEST POINTS/GAME ALLOWED AT HOME

(Since 2008 / John Harbaugh Era)

	<u>Team</u>	PPG
1.	Baltimore	17.0
2.	New England	18.1
3.	Pittsburgh	18.6



ALL-TIME RESULTS / TRENDS

RAVENS REGULAR SEASON RECORDS

	Overall Record	<u>Home</u>	<u>Away</u>
Overall		136-62-1	
In M&T Bank Stadium (since 1998)			
Coached by Ted Marchibroda			
Coached by Brian Billick			
Coached by John Harbaugh			
vs. AFC Teams			
vs. AFC North			
vs. AFC Central (1996-2001)			
vs. AFC East			
vs. AFC South			
vs. AFC West	25-21		9-13
vs. NFC Teams			
vs. NFC North			
/s. NFC Central (1996-2001)			
/s. NFC East			
/s. NFC South			
vs. NFC West			
On Monday Night Football			
In Tuesday	1-0	1-0	0-1
On Wednesday	Ω-1	n-n	0-1
In Thursday Night Football	8-5	7-1	1-4
In Saturday	4-1	2-0	2-
In Sunday Night Football	15-14	9_3	6-1
n Overtime	13-14-1	7-5-1	6-9
Ravens Shutout Wins			
n Season Openers	14-11	9_4	5-7
ndoors		n/a	7_1
Note: Baltimore has played in Houston's Reliant/NRC	Stadium six times (A_2) Indv's Lucas Oil	Stadium throp times (1-2) Dallas' Toxas Stadiu	m onco (1_0) and Atlanta'
Aercedes-Benz Stadium once (1-0). Four of those g	names at Reliant Stadium/NRG Stadium (12/13/10 10/21/12 12/21/14 & 9/20/20) came v	when the roof was closed
neaning those games were "indoors," while the oth	per names listed are considered "outdoor	s" due to open roofs. One of these games at L	μ_{cas} Oil Stadium (11/8/20
ame when the roof was opened, deeming that an o	nutdoor name		
n August	0-1	0-1	
n September			
n October			
n November			
n December			
n January			
	·····	······	· · · · · · · · · · · · · · · · · · ·

RAVENS REGULAR SEASON RESULTS WHEN..

<u>Team</u> Record	<u>Since 2000</u>	Since 2008	<u>2020</u>
Record	197-135	125-79	7-5
vs. AFC North (since 2002)	65-47	47-29	2-2
vs. AFC	147-103	93-60	4-5
vs. NFC	50-32	32-19	3-0
Home	121-45	76-27	3-3
Away		50-52	4-2
On grass	101-76	63-40	5-4
Artificial turf	96-59	62-39	2-1
Outdoors			
Indoors			
September	44-26	29-15	2-1
October	39-41	23-25	3-0
November	57-30	37-16	1-3
December	52-35	33-21	1-1
January	5-3	3-2	0-0
Leading at halftime	156-26	101-20	6-2
Trailing at halftime	28-96	15-54	1-3
Tied at halftime	11-13	7-5	0-0
Tied after 3 quarters	5-7	3-3	0-0
Leading After 3 quarters	169-19	111-17	7-1
Trailing after 3 quarters	24-108	11-62	0-4
Decided by 7 points or fewer		47-52	1-4
Decided by 3 points or fewer	44-40	28-26	1-0
When scoring first	138-42	92-27	5-2
When not scoring first	60-93	33-52	2-3
Positive or even turnover ratio	164-46	100-34	6-3
Negative turnover ratio	33-89	25-45	1-2
Winning penalty ratio	87-54	56-28	4-0
Losing penalty ratio		57-42	3-5
Overtime	10-12	7-9	0-1
When returning a KOR for a TD	5-4	5-3	0-1
When returning a PR for a TD	9-3	5-1	0-0

<u>Offense</u>	<u>Since 2000</u>	<u>Since 2008</u> <u>2020</u>
Scoring 20 or more points	159-52	108-377-3
Scoring 30 or more points	70-7	50-5 5-0
Having 20 or more first downs	95-54	73-35
Totaling 350 or more net yards	97-45	72-30
At least 35 minutes time of poss	57-8	37-61-1
Rushing for 150 or more yards	74-19	49-11
When not throwing an INT		
With a 100-yard rusher	67-23	39-10
Without a 100-yard rusher	130-112	86-695-4
With a 100-yard receiver	41-24	28-171-1
Without a 100-yard receiver	156-111	98-626-4
With a 300-yard passer	23-19	20-140-0
Without a 300-yard passer		


<u>Defense</u>		<u>Since 2008</u>	
When scoring a defensive TD		30-5	3-0
When returning an INT for a TD	35-3	17-2	0-0
When returning a fumble for a TD .	19-4	15-3	3-0
Recording 3 or more sacks	104-39	58-25	4-0
Holding opp. under 250 net yards	61-7	45-7	1-1
Holding opp. under 21 points	159-37	103-16	6-1
Holding opp. under 15 points	118-16	70-7	3-0
Allowing a 100-yard rusher	20-31	13-20	1-2
Not allowing a 100-yard rusher	176-105	112-59	6-3
Allowing a 100-yard receiver			
Not allowing a 100-yard receiver			
Allowing a 300-yard passer	25-30	17-22	1-1
Not allowing a 300-yard passer			

LAMAR JACKSON NOTES

JACKSON IS A RECORD-SETTER

- X Baltimore is 26-7 with Jackson as its starter. Since his first NFL start (Week 11 of 2018), Jackson's 26 regular season wins are the most among all NFL starting QBs.
- Jackson is the fastest QB in league history (35 games) to reach 5,000 passing yards and 2,000 rushing yards. He's also the first player in NFL history to reach 5,000 passing yards and 2,500 rushing yards in the first three seasons of a career.
- Jackson is the only QB in NFL history to produce at least 3,000 passing yards and 1,000 rushing yards in a single season (2019). (He had 3,127 passing & 1,206 rushing yards.)
- X Jackson (36/7) is the third QB in NFL history to produce at least 35 passing TDs & 7 rushing TDs in a season. Steve Young (35/7 in 1994) & Cam Newton (35/10 in 2015) also accomplished this.
- Jackson was responsible for an NFL-best 43 total TDs (36 passing & 7 rushing) in 2019. His 36 TD passes led the NFL and are the most in franchise single-season history.
- In his final eight games of 2019 (he sat out Week 17), Jackson threw 25 TDs and 1 INT, completing 69.4% of his passes for 1,477 yards and a 130.3 rating. He had 630 rushing yards & 4 rush TDs.
- X Jackson rushed for 1,206 yards in 2019, marking the most by a quarterback in NFL single-season history.
- Jackson threw at least 4 TDs in an NFL-best four games in 2019. He also threw at least 3 TDs in an NFL-best eight games.
- In 2019's Week 15 win vs. NYJ, Jackson rushed for at least 85 yards while throwing for 5 TDs for the second time in his career. (He also did this on 11/25/19 at LAR.) Cam Newton is the only other player in NFL history to accomplish the 85 rushing yards/5 passing TDs feat in a game, doing so in 2015.
- Jackson posted two perfect passer ratings in 2019 (at Cin. & Mia.), making him one of two QBs in NFL history (Ben Roethlisberger, 2007) to attain the 158.3 mark twice in a season.
- In Weeks 11 (vs. Hou) and 12 (at LAR), Jackson became the first NFL player ever to throw at least 4 passing TDs and have at least 50 yards rushing in back-to-back games.
- X Jackson owns the NFL single-season record for most 100-yard rushing games (5 in 2019) by a quarterback.
- X Jackson registered at least 60 rushing yards in nine-straight games (4-12) in 2019, ranking as the most consecutive 60+ rushing outputs by a ΩB in NFL single-season history.
- In 2019's Week 6 victory over Cincinnati, Jackson became the first player ever to pass for 200 yards (236) and rush for 150 yards (152) in a regular season game. (Colin Kaepernick also accomplished this feat in a 2013 playoff game.)
- In 2019's Week 2 win over Arizona, Jackson became the only player in NFL history to throw for at least 250 yards and rush for at least 120 yards in a regular season game.
- In the 2019 Divisional Playoff vs. Tennessee, Jackson became the first player in NFL history with at least 350 passing yards (365) and 100 rushing yards (143) in a game. (This includes both regular season and playoff games.)
- Michael Vick (8), Jackson (7) and Russell Wilson (4) own the most "double-triples" (at least 100 rushing and passing yards in the same game) in league history.

- JACKSON'S 2019 NFL RANKINGS
- 43 total touchdowns 1st
- ⁷ 36 passing touchdowns <u>– 1st</u>
- 9.0 passing touchdown pct. 1st
- 6.9 rushing average 1st
- 113.3 passer rating 3rd
- 1,206 rushing yards 6th
- Starting QB wins (13) 1st (tied)
- Games w/ 5 TD passes (3) 1st
- Games w/ 4+ TD passes (4) 1st
- Games w/ 3+ TD passes (8) 1st
- Perfect passer rating games (2) 1st
- 100-yard rush games (5) 1st (by a QB)



LAMAR JACKSON NOTES

In Week 9's 24-10 win at Indy, QB Lamar Jackson tied Hall of Famer Dan Marino for the most victories (25) in a QB's first 30 regular season starts. (Jackson is now 26-7 as a starter.)

BEST RECORD BY A QUARTERBACK IN HIS FIRST 30 NFL STARTS (Since 1970 Merger)

<u>Rk.</u>	<u>Quarterback</u>	Record
1.	Lamar Jackson	25-5
	Dan Marino	25-5
3.	Kurt Warner	24-6

PASSING TOUCHDOWNS

RAVENS SINGLE-GAME HISTORY

<u>Quarterback/Date/Opp.</u>	<u>TDs</u>
Lamar Jackson, 12/12/19 vs. NYJ	. 5
Lamar Jackson, 11/25/19 at LAR	. 5
Lamar Jackson, 9/8/19 at Mia.	. 5
Joe Flacco, 10/12/14 at TB	. 5
Tony Banks, 9/10/00 vs. Jax	. 5

COMPLETION PCT.

RAVENS SINGLE-GAME HISTORY

Quarterback/Date/Opp.	<u>Pct.</u>
Lamar Jackson, 11/10/19 at Cin	88.2
Lamar Jackson, 9/8/19 at Mia.	85.0
Lamar Jackson, 9/13/20 vs. Cle	0.08
Joe Flacco, 11/1/09 vs. Den	80.0

PASSER RATING

RAVENS SINGLE-GAME HISTORY

<u>Quarterback/Date/Opp.</u>	<u>Rate</u>
Lamar Jackson, 11/10/19 at Cin	158.3
Lamar Jackson, 9/8/19 at Mia	158.3
Joe Flacco, 10/12/14 at TB	149.7
	TO

JACKSON IS THE YOUNGEST OB IN NFL HISTORY TO PRODUCE A PERFECT PASSER RATING. INCREDIBLY, HE'S DONE IT TWICE.

CONSECUTIVE PASSES, NO INTS

RAVENS ALL-TIME HISTORY

<u>Quarterback/Dates</u>	<u>Passes</u>
Lamar Jackson, 11/25/18-9/29/19	248
Lamar Jackson, 10/6/19-12/8/19	181
Joe Flacco, 9/25/16-10/23/16	176

JACKSON'S TOP 2019 AWARDS

- X NFL MVP (Associated Press & PFWA)
- X Offensive Player of the Year (*PFWA*)
- First-Team All-Pro (Associated Press & PFWA)
- 🗡 All-NFL Team (*PFWA*)
- AFC Offensive Player of the Year (NFL 101 Awards)
- Bert Bell Pro Player of the Year (Maxwell FB Club)
- × FedEx Air Player of the Year
- X Pro Bowler and Pro Bowl Offensive MVP
- X AFC Offensive Player of the Month (November)
- Five-Time AFC Offensive Player of the Week
- Three-Time FedEx Air Player of the Week
- X One-Time FedEx Ground Player of the Week

PASSING TOUCHDOWNS

RAVENS SINGLE-SEASON HISTORY

		<u>TDs</u>
1.	Lamar Jackson (2019)	. 36
2.	Vinny Testaverde (1996)	. 33
3.	Joe Flacco (2014)	. 27
	Joe Flacco (2010)	

PASSER RATING

RAVENS SINGLE-SEASON HISTORY

<u>Rk.</u><u>Quarterback (Year)</u><u>Rate</u>1.Lamar Jackson (2019)......113.3

2.	Joe Flacco (2010)	93.6
3.	Joe Flacco (2014)	91.0
	Joe Flacco (2009)	
_		

TD PASS PERCENTAGE

RAVENS SINGLE-SEASON HISTORY

<u>Rk.</u>	<u> Quarterback (Year)</u>	<u>TD%</u>
1.	Lamar Jackson (2019).	. 9.0
2.	Vinny Testaverde (1996)	. 6.0
3.	Tony Banks (1999)	. 5.3
	Trent Dilfer (2000)	. 5.3
5.	Joe Flacco (2010)	

MOST REG. SEASON WINS BY A STARTING OB [SINCE WEEK 11 OF 2018 / JACKSON'S FIRST NFL START]

<u>Rk.</u>	<u>Quarterback</u>	Record
	Lamar Jackson (Bal.)	
2.	Patrick Mahomes (KC)	
	Russell Wilson (Sea.)	. 25-10
4.	Aaron Rodgers (GB)	. 24-11
5.	Tom Brady (NE/TB)	. 23-11

LAMAR JACKSON NOTES

MAL 100-YARD RUSHING GAMES 7/ (Quarterbacks / Single-Season NFL History)

1.	Lamar Jackson (2019)	5
2.	Russell Wilson (2014)	3
	Michael Vick (2006)	3
	Michael Vick (2004)	3

💉 🥓 CAREER 100-YARD RUSHING GAMES 🚧 🦉 (Quarterbacks / NFL History)

1. Michael Vick 10
2. Lamar Jackson
3. Russell Wilson 4
4. R. Cunningham, B. Douglass
D. McNabb, C. Newton & T. Rote 3

💉 🛩 MOST CAREER GAMES W/ 5 TD 🚧 🧨 PASSES & 85+ YARDS RUSHING YARDS (NFL History)

1. Lamar J	Jackson.								÷					2
2. Cam Ne	wton	•	 •	• •	•	• •	 •	•	•	•	• •	 •	•	1

Note: Newton's "5/85" game came during his 2015 NFL MVP campaign, just as Jackson's did in 2019.

🖉 🥢 MOST GAMES W/ 5 TD PASSES 🏏 🦉 (NFL Single-Season History)

1.	Peyton Manning (2004)*	4
2.	Lamar Jackson (2019)*	3
	Cam Newton (2015)*	3
	Drew Brees (2011)	3
	Tom Brady (2007)*	3
	Daunte Culpepper (2004)	3
*,		

Won NFL MVP

🛷 🥓 MOST GAMES w/ 4+ TD PASSES 🚧 🥙 (2019 Season)

2. Jimmy Garoppolo (SF)	5
Daniel Jones (NYG)	5
Jameis Winston (TB)3	,

🛷 🥓 MOST GAMES w/ 3+ TD PASSES 🚧 🦉 (2019 Season) aan laaka 8

1.	Lamar Jackson (Bal.) .	÷		÷	÷	÷	÷	÷	• •	 Ì
2.	Drew Brees (NO)									 7
3.	Dak Prescott (Dal.)									 (
4.	Patrick Mahomes (KC)									 í

υ
5
5
5
5

🛷 🥓 TOTAL TOUCHDOWNS / 2019 🛩 🥙
1. Lamar Jackson (Bal.)
2. Russell Wilson (Sea.)
Jameis Winston (TB) 34
🗧 🛩 PASSING TOUCHDOWNS / 2019 🖋 🤌
1. Lamar Jackson (Bal.)
2. Jameis Winston (TB) 33
3. Russell Wilson (Sea.)
💉 🥓 NFL PASSER RATING / 2019 🚧 🧨
1. Ryan Tannehill (Ten.)
2. Drew Brees (NO)
3. Lamar Jackson (Bal.)
🖉 🞢 MOST RUSHING YARDS 🊧 🦉

(Quarterbacks / Single-Season NFL History)

1.	Lamar Jackson (2019)	1,206
2.	Michael Vick (2006)	1,039
3.	Bobby Douglass (1972)	. 968
4.	Randall Cunningham (1990)	. 942
-		~ ~ ~

MOST CAREER GAMES WITH 2+ PASSING TDs & 50+ RUSHING YARDS (Since 1970 Merger)

		2+/50+	Career
<u>Rk.</u>	<u>Player</u>	<u>Games</u>	<u>GP/GS</u>
1.	Cam Newton	22	136/135
2.	Randall Cunningham	20	161/135
	Michael Vick	20	143/115
4.	Steve Young	19	169/143
5.	Russell Wilson	16	140/140
6.	Lamar Jackson	12	42/33

MOST GAMES WITH 2+ PASSING TDS & 50+ RUSHING YARDS IN A PLAYER'S FIRST THREE SEASONS (Since 1970 Merger)

<u>Player</u>	2+/50+ <u>Games</u>	<u>GP/GS</u>
Lamar Jackson	12	42/33
Cam Newton	11	48/48
Kyler Murray	6	28/28
Russell Wilson	6	48/48
Josh Allen	5	40/39
	Lamar Jackson Cam Newton Kyler Murray Russell Wilson	PlayerGamesLamar Jackson12Cam Newton11Kyler Murray6Russell Wilson6

MARK ANDREWS NOTES

Rec.

1X PRO

BOWLER

RK ANDREI

THE ANDREWS IMPACT

NFL RECEIVING LEADERS / TIGHT ENDS SINCE 2019

RECEIVING YARDS

	<u>Tight End</u>	
1.	Travis Kelce	. 2,343
	Darren Waller	
3.	George Kittle	. 1,527
4.	Mark Andrews	. 1,306
5.	Hunter Henry	. 1,159
	Zach Ertz	
	Mike Gesicki	

REC. TOUCHDOWNS

	<u>Tight End</u>	<u>TDs</u>
1.	Mark Andrews	. 16
2.	Jared Cook	. 14
3.	Travis Kelce	. 13
4.	Three Players	. 10

3. George Kittle	122
4. Zach Ertz	114
5. Austin Hooper	
6. Hunter Henry	104
7. Mark Andrews	102
20+ YARD RECEP	TIONS
<u>Rk. Tight End</u>	<u>20+ Rec</u>
Rk. <u>Tight End</u> 1. Travis Kelce	20+ Rec
<u>Rk. Tight End</u>	20+ Rec

RECEPTIONS

- 4. George Kittle20

TE Mark Andrews owns the two longest receptions by a TE in Ravens history: 74-yarder vs. Oak. (11/25/18) & 68-yarder at LAC (12/22/18).

Rk. Tight End

ALL-TIME GREAT SEASON BY A RAVENS' TE

TE Mark Andrews' 10 TD catches in 2019 ranked No. 1 by a tight end in Ravens single-season history, while his 852 receiving yards were second.

MOST RAVENS RECEIVING YARDS (Single-Season / Tight Ends)

- 2. Mark Andrews (2019)......852
- MOST RAVENS RECEIVING TDs (Single-Season / Tight Ends)
- 1. Mark Andrews (2019).....10 2. Todd Heap (2005).....7
- Dennis Pitta (2012).....7

Rec. TDs

ANDREWS TOP 3 IN TO CATCHES

Only three Ravens players have ever posted at least 10 receiving TDs in a season, including TE Mark Andrews, whose 2019 Pro Bowl campaign was spectacular.

MOST RAVENS RECEIVING TOUCHDOWNS (Single-Season History)

Rk. Player (Season)

- 2. Torrey Smith (2014) 11
- 3. Mark Andrews (2019).....10

ANDREWS 2019 CAMPAIGN

Mark Andrews finished his 2019 Pro Bowl year ranking Top 7 in both receiving yards and receptions among NFL TEs.

2019 NFL RECEIVING LEADERS / TIGHT ENDS

RECEIVING YARDS		KECEPTIONS	
<u>Rk. Tight End</u>	Yards	<u>Rk. Tight End</u>	<u>Rec.</u>
1. Travis Kelce	1,229	1. Travis Kelce	97
2. Darren Waller	1,145	2. Darren Waller	90
3. George Kittle	1,053	3. Zach Ertz	88
4. Zach Ertz	916	4. George Kittle	85
5. Mark Andrews.	852	5. Austin Hooper	75
6. Austin Hooper	787	6. Tyler Higbee	69
7. Tyler Higbee	734	7. Mark Andrews	64

ANDREWS HAS EYES FOR END ZONE

TE Mark Andrews' 16 receiving TDs since 2019 tie for the NFL's fifth most. Ten of Andrews' scores have come in the red zone, the most during that span among tight ends.

NFL RECEIVING TOUCHDOWNS / SINCE 2019

	<u> Player (Team)</u>	Rec. TDs
1.	Tyreek Hill (KC)	20
2.	Mike Evans (TB)	19
3.	Davante Adams (GB)	18
	Adam Thielen (Min.)	18
5.	Mark Andrews (Bal.)	16
	A.J. Brown (Ten.)	16
	Tyler Lockett (Sea.)	16
	D.K. Metcalf (Sea.)	

<u>ANDREWS MULTI-TOUCHDOWN GAMES</u>

Andrews has tallied four multi-TD-catch games since 2019, ranking No. 1 among all NFL TEs. He has produced two of these games this season (Week 1 vs. Cle. & Week 4 at Was.).

MOST 2-TD-CATCH GAMES / TIGHT ENDS SINCE 2019

<u>Rk.</u> <u>Player (Team)</u>

Games

MARK INGRAM II NOTES



INGRAM II'S RUSHING RANKS

Since 2014, RB Mark Ingram II's 4.73 YPC avg. ranks second among active RBs (min. 1,000 attempts), while his 5,823 yards are fourth.

NFL RUSHING YARDS / ACTIVE LEADERS SINCE 2014

<u>Rk.</u>	<u>Player</u>	<u>Att.</u>	<u>Yards</u>	<u>Avg.</u>	<u>TDs</u>
1.	Ezekiel Elliott	1,368	6,189	4.52	45
2.	Todd Gurley	1,440	6,030	4.19	67
3.	Frank Gore	1,503	5,903	3.93	20
4.	Mark Ingram II	1,230	5,823	4.73	51
5.	LeSean McCoy	1,304	5,597	4.29	34

In 2019 at KC, RB Mark Ingram II produced 3 rushing TDs for the second time (11/12/17) in his standout career. It marked the fifth 3-TD rushing performance ever by a Raven, as Ray Rice (2011), Willis McGahee (2010) and Jamal Lewis (2006 & 2003) also accomplished the feat.

TOUCHDOWN MACHINE

Among active RBs, Mark Ingram II's 51 rushing scores since 2014 are the league's second most (Todd Gurley – 67). Among active RBs overall, his 62 rushing TDs rank as the league's fifth most.

RUSHING TOUCHDOWNS (Active RBs / Since 2014)

- 1. Todd Gurley (Atl.) 67
- 2. Mark Ingram II (Bal.)..... 51
- 3. Derrick Henry (Ten.)..... 50
- 4. Ezekiel Elliott (Dal.)..... 45
- 5. Latavius Murray (NO) 43

RUSHING TOUCHDOWNS (Active Running Backs)

1. Adrian Peterson (Det.)	117
2. Frank Gore (NYJ)	80
3. LeSean McCoy (TB)	
4. Todd Gurley (Atl.)	67
5. Mark Ingram II (Bal.)	62

TDs

2019 NFL RUSHING LEADERS

In 2019, QB Lamar Jackson ranked sixth in the NFL in rushing yards (1,206), while RB Mark Ingram II (1,018) was No. 14.

MOST NFL RUSHING YARDS / 2019 SEASON

Rk.	Player	Att.	Yards	Avg.	TDs	LG
1.	Derrick Henry (Ten.)	303	1,540	5.08	16	74
2.	Nick Chubb (Cle.)	298	1,494	5.01	8	88
3.	Christian McCaffrey (Car.)	287	1,387	4.83	15	84
4.	Ezekiel Elliott (Dal.)	301	1,357	4.51	12	33
5.	Chris Carson (Sea.)	278	1,230	4.42	7	59
6.	Lamar Jackson (Bal.)	176	1,206	6.85	7	47
7.	Leonard Fournette (Jax.)	265	1,152	4.35	3	81
8.	Josh Jacobs (Oak.)	242	1,150	4.75	7	51
9.	Joe Mixon (Cin.)	278	1,137	4.09	5	41
10.	Dalvin Cook (Min.)	250	1,135	4.54	13	75
11.	Marlon Mack (Ind.)	247	1,091	4.42	8	63
12.	Aaron Jones (GB)	236	1,084	4.59	16	56
13.	Carlos Hyde (Hou.)	245	1,070	4.37	6	58
14.	Mark Ingram II (Bal.)	202	1,018	5.04	10	53

- 🗡 Ingram II has produced at least 6 rushing TDs in six-straight seasons, marking the NFL's longest active streak. Not since Adrian Peterson (seven, from 2007-13) has an NFL player scored at least 6 rushing TDs in six-straight seasons.
- Ingram II tallied four 100-yard rushing games in 2019 and now has 19 overall for his career. In Week 16 at Cleveland, he surpassed the 1,000-yard rushing milestone for the third time in his career.

2019 NFL RUSHING TDs

Rk. Player

- TDs 1. Derrick Henry (Ten.) 16 Aaron Jones (GB) 16
- 3. Christian McCaffrey (Car.).... 15
- 4. Dalvin Cook (Min.). 13
- 5. Ezekiel Elliott (Dal.) 12
- Todd Gurley (LAR) 12 7. Mark Ingram II (Bal.) 10

2019 NFL SCRIMMAGE TDS

- **Rk.** Player
- 1. Aaron Jones (GB) 19 Christian McCaffrey (Car.). . 19
- 3. Derrick Henry (Ten.)..... 18
- 4. Mark Ingram II (Bal.)..... 15

RAVENS SCRIMMAGE TDS

RAVENS SINGLE-SEASON HISTORY **Rk.** Player 1. Mark Ingram II (2019)..... 15

Ray Rice (2011) 15 3. Michael Jackson (1996)..... 14 Jamal Lewis (2003) 14 Willis McGahee (2009)..... 14





CALAIS CAMPBELL NOTES

BEHIND ENEMY LINES

DE Calais Campbell has played in 195 games, with 177 starts. He ranks second in both categories among active NFL D-linemen.

MOST GAMES PLAYED / ACTIVE NFL DEFENSIVE LINEMEN

<u>Rk.</u>	<u> Player (Teams)</u>	<u>GP (GS)</u>
1.	Domata Peko Sr. (Cin./Den./Bal./Ari.)	210 (191)
2.	Calais Campbell (Ari./Jax./Bal.)	195 (177)
3.	Ndamukong Suh (Det./Mia./LAR/TB)	170 (170)
4.	Tyson Alualu (Jax./Pit.)	168 (106)

Campbell is one of four NFL defenders to register at least 700 tackles and 85 sacks since 2000. The chart below shows how Campbell stacks up among the group.

SINCE 2000 / NFL DEFENDERS WITH AT LEAST 700 TACKLES & 85 SACKS

<u> Player (Teams)</u>	<u> Tackles (Sacks)</u>
Calais Campbell (Ari./Jax./Bal.)	713 (92)
Julius Peppers (Car./Chi./GB)	719 (159.5)
Justin Smith (Cin./SF)	884 (87)
Terrell Suggs (Bal./Ari./KC)	886 (139)

CALAIS CAMPBELL

1X FIRST-TEAM ALL-PRO

3X SECOND-TEAM ALL-PRO

5X PRO BOWLER

2017 PFWA NFL DEFENSIVE PLAYER OF THE YEAR

2019 Walter Payton Man of the year

TACKLES FOR LOSS

Since being drafted in 2008, DE Calais Campbell's 156 tackles for loss rank second in the NFL, trailing only Houston DE J.J. Watt's 169 TFL during that span.

MOST TACKLES FOR LOSS / ACTIVE NFL DEFENDERS

<u> Rk.</u>	<u> Player (Teams)</u>	TFL
1.	J.J. Watt (Hou.)	169
2.	Calais Campbell (Bal.)	156
3.	Von Miller (Den.)	135
4.	Lavonte David (TB)	126
	Aaron Donald (LAR)	126

Campbell has posted nine multi-sack games since the 2017 season, ranking seventh most in the NFL during that span.

MOST MULTI-SACK GAMES SINCE 2017 ACTIVE NFL DEFENDERS

Rk.	<u> Player (Team)</u>	<u>Games</u>
1.	Aaron Donald (LAR)	16
2.	Cameron Jordan (NO)	14
3.	Chandler Jones (Ari.)	11
	T.J. Watt (Pit.)	11
5.	Yannick Ngakoue (Bal.)	10
	Ryan Kerrigan (Was.)	10
7	Calais Campboll (Bal)	Q

7. Calais Campbell (Bal.) 9

ACTIVE SACKS LEADERS

MOST SACKS / ACTIVE NFL DEFENDERS

<u>Rk.</u>	<u> Player (Team)</u>	<u>Sacks</u>
1.	Von Miller (Den.)	.106.0
2.	J.J. Watt (Hou.)	.101.0
3.	Justin Houston (Ind.)	97.0
	Chandler Jones (Ari.)	97.0
5.	Ryan Kerrigan (Was.)	95.5
6.	Cameron Jordan (NO)	93.5
	Calais Campbell (Bal.)	

FIVE-SACK SEASONS

CONSECUTIVE SEASONS WITH AT LEAST 5.0 SACKS ACTIVE NFL DEFENDERS

<u>Rk.</u>	<u>Player (Team)</u>	<u>Seasons</u>
	Calaia Commissil (Dal.)	44/2000

- Ryan Kerrigan (Was.).....10 (2011-20)
 Cameron Jordan (NO)9 (2011-20)

DID YOU KNOW?

- In Week 6 at Philadelphia, Campbell's three sacks and four QB hits earned him AFC Defensive Player of the Week honors.
- In Campbell's 2008 rookie campaign, his team (Ari.) reached the Super Bowl, and in 2017, he played in the AFC Championship game (Jax.).

MARCUS PETERS NOTES

THE JUICE MAN

CB Marcus Peters is known for always being around the football. Since entering the league in 2015, Peters' 38 takeaways are an NFL high, with 30 coming by way of interceptions, also a league high during that span.

NFL TAKEAWAYS / SINCE 2015

<u>Rk.</u>	<u>Player (Team)</u>	<u>TAs (INTs)</u>
1.	Marcus Peters (Bal.).	38 (30)
2.	Harrison Smith (Min.)	22 (17)
3.	Xavien Howard (Mia.)	21 (20)
	Stephon Gilmore (NE)	21 (19)
	Jordan Poyer (Buf.)	21 (15)
6.	Lavonte David (TB)	
	Tyrann Mathieu (KC)	20 (19)
8.	Five Players	
	Selfer in Selfer in	

PASS DEFENDER PETERS

Since being drafted in 2015, CB Marcus Peters' 85 PD are the NFL's second most among active defenders.

PASSES DEFENSED / ACTIVE DEFENDERS / SINCE 2015

PICK ARTIST

Since entering the NFL in 2015, CB Marcus Peters' 6 INT-TDs rank No. 1 among all defenders, as do his 30 INTs. In 2019, Peters produced an NFL-best 3 INT-TDs, 2 of which came with Baltimore after his trade from the Los Angeles Rams.

NFL INTERCEPTION LEADERS (Since 2015 / Active Players)

- 1. Marcus Peters (Bal.) 30
- 2. Xavien Howard (Mia.) 20
- 3. Three Players 19

TAKEAWAY MACHINE

- Peters is the only NFL defender in 2020 to produce at least 3 INTs and 3 FFs.
- A 2019 first-team All-Pro DB and Pro Bowler, Peters had 5 INTs, tying for the NFL's fourth most. (He had 3 picks with Baltimore & 2 with LAR.)
- Peters has posted an NFL-high 38 total takeaways (30 INTs & 8 FRs) during his career.
- Peters' 6 INT-TDs tie Hall of Famer Lem Barney for the second most by a player in his first five seasons. Only HOFer Ken Houston (9) had more.

PETERS' PRODUCTION



MARLON HUMPHREY NOTES

HUMPHREY FAST FACTS

- In October of 2020, the Ravens organization inked CB Marlon Humphrey to a five-year contract extension, securing him through the 2026 season.
- Since entering the league in 2017, Humphrey is only NFL defender to produce at least 40 PD, 8 INTs, 8 FFs and 3 FRs.
- Baltimore has never lost a game (11-0) when Humphrey records a takeaway. In these 11 matchups, Humphrey has collected 16 PD, 8 INTs and 3 FRs.

1X

PRO BOWLER

1X

FIRST-TEAM

ALL-PRO

ON HUMPHRE

<u>MARLON THE MAGNET</u>

Since 2018, CB Marlon Humphrey's 36 passes defensed rank eighth most in the league among all defensive backs. In that same group, Humphrey's 9 FFs are the most during that span.

NFL PASSES DEFENSED / DEFENSIVE BACKS / SINCE 2018

<u>Rk.</u>	<u>Player (Team)</u>	<u>PD</u>
1.	James Bradberry (NYG)	43
	Stephon Gilmore (NE)	43
3.	Kyle Fuller (Chi.)	41
	Janoris Jenkins (NO)	41
5.	Joe Haden (Pit.)	40
6.	Carlton Davis (TB)	39
7.	Denzel Ward (Cle.)	37
8.	Marlon Humphrey (Bal.)	36

🛛 🛲 🖉 🖉 RAVENS DEFENDERS / SINCE 2019 🥙 🖉 4

INTERCEPTIONS

1.	Marcus Peters	6
2.	Marlon Humphrey	4
3.	J. Bynes, E. Thomas	.2

PASSES DEFENSED 1. Marlon Humphrey. 21 2. Marcus Peters ... 18 3. Chuck Clark..... 10 FORCED FUMBLES

- 1. Marlon Humphrey. . 8
- 2. Matthew Judon . . . 4
- 3. C. Clark, M. Peters. . . 3

MARLON MAKES PLAYS


- Humphrey, the Ravens' 2017 first-round pick, produced 14 PD in 2019, tying for the NFL's eighth most by a CB. Humphrey earned firstteam All-Pro honors at DB and his first Pro Bowl accolade.
- X In 2020, Humphrey leads all NFL defenders with 6 FFs.
- In 2019, Humphrey had 3 INTs, 14 PD, 2 FFs and 3 FRs, two of which he returned for TDs (70-yarder vs. NE & 18-yarder at Sea.).
 - Humphrey's 70-yard FR-TD vs. NE in Week 9 of the 2019 season is the longest fumble recovery return in Ravens franchise history.
 - On 10/6/19 at Pittsburgh, Humphrey made a clutch forced fumble on WR JuJu Smith-Schuster and recovered the ball, helping set up K Justin Tucker's game-winning, 46-yard FG in Baltimore's 26-23 OT victory.
 - Humphrey was one of three NFL defenders (Minkah Fitzpatrick & Harrison Smith) to post at least 3 INTs, 2 FFs and 2 FRs (3) in 2019.

PERFECTING THE PUNCH-OUT

MOST SINGLE-SEASON FFs / NFL DBs (Since Stat Began Bening Tracked in 2000)

<u>Rk</u>	<u>.</u> <u>Player (Year)</u>	<u>FFs</u>
1.	Charles Tillman (2012)	10
2.	Chris Harris (2007)	. 8
3.	Marlon Humphrey (2020)	. 6
	Oshiomogho Atogwe (2008)	. 6
	Brian Dawkins (2008)	. 6
	Roman Harper (2010)	. 6
	Charles Tillman (2009)	. 6

MATTHEW JUDON & PATRICK QUEEN NOTES



ALL-AROUND DEFENDERS

OLB Matthew Judon is one of six NFL defenders to register at least 180 tackles, 80 QB hits, 40 TFL and 20 sacks since 2017.

SINCE 2017 / NFL DEFENDERS WITH AT LEAST 180 TACKLES, 80 QB HITS, 40 TFL & 20 SACKS

<u>Defender</u>	Tackles	<u>Sacks</u>	<u>TFL</u>	<u>OB Hits</u>
Calais Campbell (Bal.)	221	35.5	49	87
Matthew Judon (Bal.)	190	28.5	47	88
Joey Bosa (LAC)	192	37.0	51	85
Aaron Donald (LAR)	182	55.0	69	114
Cameron Jordan (NO)	207	47.0	60	88
T.J. Watt (Pit.)	219	46.5	55	107

Note: The 2019 Pro Bowler Judon was one of three NFL defenders (Shaquil Barrett & T.J. Watt) to tally at least 50 tackles, 9 sacks, 30 QB hits & 4 FFs in 2019.

BACKFIELD DISTURBANCE

OLB Matthew Judon has 28.5 sacks since the 2017 campaign, ranking as Baltimore's most. Judon has also posted the Ravens' most QB hits (88) over the past three-plus seasons.

RAVENS SACKS (Since 2017) 1. Matthew Judon28.5

RAVENS QB HITS (Since 2017)

1. Matthew Judon	88
2. Za'Darius Smith	41
3. Terrell Suggs	35
4. Patrick Onwuasor	19


THE KING OF QUEENS

- In Week 5 vs. Cincinnati, ILB Patrick Queen posted a strip-sack and then recovered the ball. Queen became the second Ravens rookie to record a sack, FF and FR in a game, joining OLB Terrell Suggs, who accomplished the feat three times during his 2003 Defensive ROY campaign.
- In the Cincy game, Queen also had a 53-yard FR-TD, which is the fifthlongest FR in Ravens history. His performance earned him AFC Defensive Player of the Week honors for Week 5.
- Queen became the second NFL defender since 1987 to post 9-plus tackles, at least 2 FRs, 1 sack and 1 defensive TD in a game. Former Texans ILB Demeco Ryans was the other.


2020 FIRST-ROUND LINEBACKERS

Entering Week 14, Ravens rookie ILB Patrick Queen is the NFL's only defender with at least 50 tackles, 1 TFL, 1 sack, 1 INT, 1 FF, 1 FR and 1 TD. Below are the LBs who were selected in the first round of the 2020 draft.

NFL STAT	STICS	IHKUUG	iH 1.	3 WEEI	KS			
<u> Player (Pick / Team)</u>	<u>GP/GS</u>	TT (Solo)	TFL	<u>Sacks</u>	<u>INTs</u>	<u>FFs</u>	<u>FRs</u>	<u>TDs</u>
Patrick Queen (28th/Bal.)	12-12	83 (51)	5	2.0	1	2	2	1
Kenneth Murray (23rd/LAC	12-12	81 (45)	4	1.0	0	0	0	0
Isaiah Simmons (8th/Ari.)	12-5	34 (26)	4	2.0	1	0	0	0
Jordyn Brooks (27th/Sea.)	10-3	38 (19)	1	0.0	0	0	0	0
K'Lavon Chaisson (20th/Jax	.) 12-2	13 (8)	2	1.0	0	0	0	0



YANNICK NGAKOUE NOTES



NGAKOUE GETS TO THE BALL

Since entering the NFL in 2016, DE Yannick Ngakoue's 17 FFs tie for second in the league, while his 14 strip-sacks tie for third.

NFL DEFENSIVE LEADERS / SINCE 2016

FORCED FUMBLES	
<u>Rk. Player</u>	FFs
1. Khalil Mack	19
2. Yannick Ngakoue	17
Aaron Donald	17

FORCED FUMBLES	STRIP-SACKS			
<u>. Player</u> FFs	Rk. Player Sacks			
Khalil Mack 19	1. Chandler Jones 16			
Yannick Ngakoue 17	Khalil Mack16			
Aaron Donald17	3. Yannick Ngakoue 14			
Chandler Jones 17	Aaron Donald14			

Aaron Donald.....14

DYNAMIC DUO

DE Yannick Ngakoue and DE Calais Campbell were teammates from 2016-19 in Jacksonville and are back together in 2020. The duo currently ranks fifth in combined career sack totals (135.5) by two active NFL teammates.

COMBINED CAREER SACKS / CURRENT TEAMMATE DUOS

<u>Teammates (Sacks)</u>	Total Sacks
Von Miller (106.0) & Jurrell Casey (51.0)	157.0
J.J. Watt (101.0) & Whitney Mercilus (54.0)	155.0
Jason Pierre-Paul (88.0) & Ndamukong Suh (62.5)	150.5
Robert Quinn (81.5) & Khalil Mack (68.0)	149.5
Calais Campbell (92.0.) & Yannick Ngakoue (43.5)	135.5

SACKS / NFL DEFENDERS / SINCE 2016

<u> Player (Team)</u>	Sacks
Aaron Donald (LAR)	63.0
Chandler Jones (Ari.)	61.0
Cameron Jordan (NO)	54.5
Joey Bosa (LAC)	47.5
	Player (Team)Aaron Donald (LAR)Chandler Jones (Ari.)Cameron Jordan (NO)Khalil Mack (Chi.)Danielle Hunter (Min.)Ryan Kerrigan (Was.)Joey Bosa (LAC)T.J. Watt (Pit.)Von Miller (Den.)Jason Pierre-Paul (TB)Frank Clark (KC)Calais Campbell (Bal.)Yannick Ngakoue (Bal.)

DID YOU KNOW?

- DE Yannick Ngakoue is one of two active NFL DLs since 2016 to record an interception return TD and a fumble return TD (DE Jadeveon Clowney).
- With 37.5 sacks, Ngakoue owns the second-most career sacks in Jacksonville Jaguars history (2016-19), behind Tony Brackens (55.0).
- Ngakoue's 10 games with two or more sacks tie for the sixth most since 2017, behind Aaron Donald (16), Cameron Jordan (13), Chandler Jones (11), T.J. Watt (11) and Ryan Kerrigan (10).

NGAKOUE 2020 SACK TOTALS

Entering Week 14, Ngakoue has collected 6 sacks, 5 of which came during his tenure with the Minnesota Vikings (Weeks 1-6), prior to being traded to Baltimore in Week 7.

2020 NFL SACK LEADERS / 2016 DRAFT CLASS

Rk.	Player (Team)	Sacks
	Emmanuel Ogbah (Mia.)	8.0
2.	Joey Bosa (LĂC)	7.5
3.	Leonard Floyd (LAR)	7.0
4.	Yannick Ngakoue (Bal.)	6.0
	David Onyemata (NO)	6.0
6.	Chris Jones (KC)	5.5

A QUARTERBACK'S NIGHTMARE

DE Yannick Ngakoue has a knack for getting to the QB. His guarterback knockdowns and pressures rank in the Top 10 in the NFL since he entered the league in 2016.

NFL DEFENSIVE LEA	DERS / SINCE 2016
QB KNOCKDOWNS	QB PRESSURES

<u>Rk.</u>	<u>Player</u>	<u>Knock.</u>	<u> Rk. P</u>	layer	Press.
1.	Aaron Donald	75	1. A	aron Donald	258
2.	Leonard Williams .	69	2. KI	halil Mack	238
3.	Carlos Dunlap	59	3. Ca	ameron Jordan	202
	Yannick Ngakoue		4. Jo	pey Bosa	199
	Za'Darius Smith	54	5. CI	nandler Jones	193
6.	Jadeveon Clowney		6. Ya	annick Ngakoue.	183
	Chris Jones	51	7. Ca	arlos Dunlap	180

BRANDON WILLIAMS & MARQUISE BROWN NOTES

WILLIAMS ANCHORS RUN "D"

Pro Bowl DT Brandon Williams is one of the NFL's top D-linemen, helping Baltimore regularly produce a stout run defense. Dating back to '14, when he became a full-time starter, Baltimore has been especially stout vs. opposing ground games.


NFL RUSHING YARDS ALLOWED PER GAME (Since 2014)

1. Baltimore Ravens.96.72. Seattle Seahawks.99.93. Pittsburgh Steelers.100.54. New York Jets.101.85. Tampa Bay Buccaneers.104.0

NFL RUSHING AVG. YARDS PER CARRY ALLOWED (Since 2014)

1.	New York Jets	3.85
2.	Tampa Bay Buccaneers	3.93
3.	Baltimore Ravens	3.98
	Denver Broncos	3.98
5	Seattle Seahawks	4 02





HOLLYWOOD LIGHTS

WR Marquise Brown has found the end zone on a number of occasions since being drafted in 2019. Among wide receivers chosen in the 2019 NFL Draft, his 11 receiving TDs since are tied for third most in the league.

NFL RECEIVING TDs SINCE 2019 / 2019 DRAFTED WRs

<u>k.</u> <u>Player (Team)</u>

- I. A.J. Brown (Ten.)..... 16
 - D.K. Metcalf (Sea.) 16
- 3. Marquise Brown (Bal.)11
- Darius Slayton (NYG) 11

ROOKIE BROWN WAS A TO MACHINE

WR Marquise Brown posted 7 TD receptions in 2019, a mark that tied for third among all NFL rookies and ties for first on the Ravens' single-season rookie franchise record list.

RECEIVING TDS (NFL Rookies / 2019)

- - Darius Slayton (NYG).....8
- 3. Marquise Brown (Bal.)....7
- Terry McLaurin (Was.).....7 D.K. Metcalf (Sea.)......7

RAVENS TOUCHDOWNS (Rookies / Single Season)

Rec. TDs

1. Marquise Brown (2019)	7
Marlon Brown (2013)	
Torrey Smith (2011)	7
4. Jamal Lewis (2000)	6

JUSTIN TUCKER NOTES

7X

AFC ST PLAYER

TUCKER RANKS NO. 1

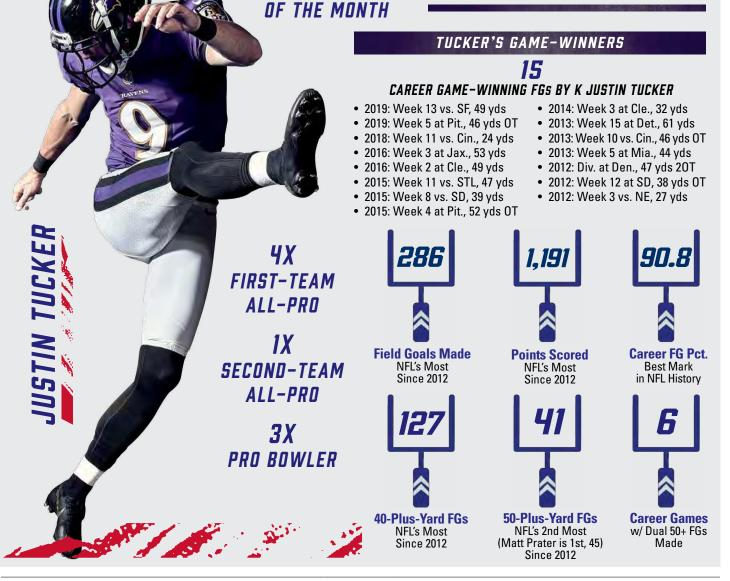
K Justin Tucker, the most accurate kicker ever, owns a 90.8% success mark. In 2019, for the fourth-consecutive season, he scored exactly 141 points. The four 141-point outputs by Tucker tie for the Ravens' single-season scoring record and make him the NFL's only kicker to surpass the 140 mark in each of the past four years (2016-19).

BEST CAREER FIELD GOAL PERCENTAGE (NFL History / Min. 100 Att.)

		VIIII. 100 /	-uu:/		
<u>Rk.</u>	<u>Player</u>	FGM	FGA	Pct.	
1.	Justin Tucker (Bal.)	286	315	90.8	
2.	Harrison Butker (KC)	118	131	90.1	
3.	Josh Lambo (Jax.)	128	144	88.9	
4.	Chris Boswell (Pit.)	145	165	87.9	
5.	Wil Lutz (NO)	139	159	87.4	

TUCKER TIDBITS

- Since PATs were moved back to the 15-yard line in 2015, Tucker (223-of-226) have produced the NFL's best PAT percentage (98.7).
- Tucker's 92.5 career FG% when kicking on grass (173-of-187) ranks as the NFL's best of all time.
- Tucker's 94.6 career FG% in the second half/OT (141-of-149) ranks as the NFL's best second half/OT mark of all time.
- Tucker is a seven-time AFC Special Teams Player of the Month, ranking four more than legends S Ed Reed & K Matt Stover for the most POM awards in Ravens history. (Tucker has also earned a teamrecord 11 AFC ST Player of the Week honors.)
- Tucker's 6 FGs on 12/16/13 at Detroit set a team record and a single-game NFL high in 2013. He became the first NFL kicker ever to connect from the 20-, 30-, 40-, 50- & 60-yard range in a game.



27

JUSTIN TUCKER NOTES

TUCK'S CHART TALK

MOST FIELD GOALS MADE / SINCE 2012

FGM

Rk.	Play	/er	(Team)	

- 1. Justin Tucker (Bal.) 286
- 2. Stephen Gostkowski (Ten.) 249 227
- 3. Matt Prater (Det.)
- 4. Stephen Hauschka (FA) 223 Greg Zuerlein (Dal.) 223

BEST NFL FIELD GOAL PERCENTAGE (2019 Season)

<u>Rk.</u>	<u> Player (Team)</u>	FGM-FGA	Pct.
1.	Josh Lambo (Jax.)	33-34	97.1
2.	Justin Tucker (Bal.)	28-29	96.6
3.	Chris Boswell (Pit.)	29-31	93.5
4.	Dan Bailey (Min.)	27-29	93.1
	Mason Crosby (GB)	22-24	91.7
6.	Harrison Butker (KC)	34-38	89.5

MOST NFL POINTS / SINCE 2012

<u>Rk.</u>	<u> Player (Team)</u>	Points
1.	Justin Tucker (Bal.)	1,191
2.	Stephen Gostkowski (Ten.)	1,146
3.	Matt Prater (Det.)	1,034
4	Mason Croshy (GB)	1 011

5. Dan Bailey (Min.)

BEST FIELD GOAL PERCENTAGE / ROOKIES (NFL History)

976

<u>Rk.</u>	<u> Player (Year)</u>	FGM-FGA	Pct.
1.	Michael Badgley (2018)	15-16	93.8
2.	Blair Walsh (2012)	35-38	92.1
3.	Justin Tucker (2012)	30-33	90.9
4.	Harrison Butker (2017)	38-42	90.5
5.	Jason Sanders (2018)	18-20	90.0
6.	Two Players	n/a	88.9

2016: PERHAPS THE BEST SEASON EVER

- In 2016, All-Pro K Justin Tucker connected on 38-of-39 FGAs (lone miss was a block), posting the fifth-best pct. (97.4) in NFL single-season history. In addition to making 35-straight FGs at one point (tied for fifth-best streak ever), here are facts about his remarkable season, arguably the best ever by a kicker:
- Tucker's 38 FGs made ranked No. 1 in the NFL. He was also 27-of-27 on PATs. An NFL single-season record 24 of Tucker's 38 FGs made in 2016 came from 40 yards or beyond.
- Tucker's 10 FGs of 50-plus yards are a Ravens' single-season record. They tie (Blair Walsh, 2012) for the most in NFL history. (Tucker was a perfect 10-for-10 from 50 yards and out during the 2016 season.)
- Tucker's 141 points ranked second in the league only behind Atlanta's Matt Bryant (158).
- In Week 12 of 2016 vs. Cincy, Tucker became just the ninth kicker in league history to make 3 FGs of 50-plus yards in a single game (52, 57 & 54). He is also the first kicker in NFL history to make 3 FGs of 50-plus yards in the first half of a game. (These feats earned him AFC ST POW honors.)

BEST FG PERCENTAGE / NFL SINGLE-SEASON HISTORY

<u>Rk.</u>	<u> Player (Team)</u>	FGM	<u>FGA</u>	Pct.
1.	Gary Anderson (1998)	35	35	100.0
	Mike Vanderjagt (2003)	37	37	100.0
	Jeff Wilkins (2000)	17	17	100.0
	Tony Zendejas (1991)	17	17	100.0
5.	Justin Tucker (2016)	38	39	97.4

CONSECUTIVE FIELD GOALS MADE (All-Time NFL Streaks) Rk. Kicker (Years) **FGs Made** Adam Vinatieri (2015-16) ΔΔ

2.	Mike Vanderjagt (2002-04)	42
3.	Gary Anderson (1997-98)	40
4.	Matt Stover (2005-06)	36
5.	Justin Tucker (2015-16)	35
	Adam Vinatieri (2013-14)	35

	BEST FIELD GOAL P (Ravens Single-Sea		E
<u>Rk.</u>	<u> Player (Year)</u>	FGM-FGA	<u>Pct.</u>
1.	Justin Tucker (2016)	38-39	97.4
2.	Justin Tucker (2019)	28-29	96.6
4.	Matt Stover (2006)	28-30	93.3
5.	Justin Tucker (2013)	38-41	92.7
6.	Justin Tucker (2017)	34-37	91.9
	(min. 16 a	tt.)	

🦅 MOST PLAYER OF THE MONTH AWARDS 🏹 🍂 🤌 (All NFL Players / Since Award Incention)

	n E i luyolo / Ollioo Awala illo	optio
<u>Rk.</u>	<u>Player</u>	<u>No.</u>
1.	Tom Brady	.11
2.	Peyton Manning	8
	Aaron Rodgers	8
4.	Justin Tucker	7
5.	Brett Favre	6
	Barry Sanders	6
	Bruce Smith	6



SIX SEASONS WITH 30 FGs

In 2018, K Justin Tucker became the first kicker in NFL history to produce six seasons with 30-or-more FGs made. He made 35 FGs in 2018. In 2019, he fell just short of 30 with 28 FGs made.

MOST SEASONS WITH 30-PLUS FGs MADE / NFL HISTORY

<u>Rk.</u>	<u>Kicker</u>	<u>Seasons</u>
1.	Justin Tucker (Bal.)	6
2.	David Akers (Phi. & SF)	5
	John Carney (SD, NO & NYG)	5
	Stephen Gostkowski (NE & Ter	n.) 5

1,000 Points: In 2019's Week 6 23-17 victory over Cincinnati, K Justin Tucker became the fastest kicker in league history to reach the 1,000-point milestone, doing so in 118 games. (Stephen Gostkowski held the previous record at 119 games.)

SAM KOCH NOTES

SAM IN THE 20

P Sam Koch is the Ravens' all-time leader in punts inside the 20 (425). In 2017, he posted a franchise-record 40 boots inside the 20, which ranked as the NFL's most.

PUNTS INSIDE THE 20
(Ravens All-Time History)

Rk.	Player	

- In 20 1. Sam Koch 425
- 2. Kyle Richardson 128
- **PUNTS INSIDE THE 20** (Ravens Single Seasons) Rk. Player (Year) In 20 1. Sam Koch (2017)* 40 2. Sam Koch (2010) 39 Kyle Richardson (1999) . . 39

* In 2017, Koch's 40 punts in the 20 ranked No. 1 in the NFL.

KOCH DOMINATED IN 2017

No punter in 2017 was more dominant at pinning opponents deep in their own territory than P Sam Koch.

PUNTS INSIDE 20	PUNTS INSIDE 10	PUNTS INSIDE 5
1. Sam Koch 40	1. Sam Koch 16	1. Andy Lee 6
2. Chris Jones 34	2. Marquette King 14	2. Sam Koch 5
3. Two Players 33	3. Three Players 13	Three Others 5

RAVENS IRONMAN

RAVENS CONSECUTIVE GAMES PLAYED / ALL-TIME STREAKS

<u>Rk.</u>	Player	<u>Games</u>	Years
1.	Sam Koch	236	2006-present
2.	Justin Tucker	140	2012-present
3.	Jarret Johnson	129	2003-11

BALTIMORE RAVENS MOST ALL-TIME GAMES PLAYED

1011			
<u>Rk.</u>	<u>Player</u>	<u>Games</u>	<u>Years</u>
1.	Sam Koch	236	2006-present
2.	Terrell Suggs	229	2003-18
3.	Ray Lewis	228	1996-2012
4.	Matt Stover	207	1996-2008
5.	Jonathan Ogden	177	1996-2007
	Marshal Yanda	177	2007-19

KOCH'S PERFECT ARM

In Week 4 of 2020 at Washington, P Sam Koch completed a 15-yard pass to WR Miles Boykin on a fourth-and-9 fake punt. Of players with at least 5 career passes, Koch holds the NFL record with a 100% completion rate, going 7-of-7 for 82 yards and a 105.6 rating.

ESPN's Kevin Seifert on Koch's arsenal of punts:

"Some are designed to hook toward the sideline with maximum hang time. Others use an intentionally low trajectory to aid coverage teams. He has a knuckler and one kick that drops, from the returner's perspective, roughly in the shape of the letter "S." He's debuted a "boomerang" punt that does just what you would imagine it might. Most, but not all, of these punts are intended to discourage a clean catch and minimize the return. ... Sam Koch and the Ravens have introduced a new way to punt."

RAVENS ALL-TIME LEADER

P Sam Koch owns a 45.4 career gross average and 39.7 career net, both marks that rank first in Ravens history. In 2014, he posted a career-high and team-record 47.4-yard gross (matched again in 2018) and 43.3-yard net average.

	CAREER GROSS AV (Ravens History)		CAR (Ra	
<u>Rk.</u>	<u>Player</u>	<u>Avg.</u>	<u>Rk.</u>	Playe
1.	Sam Koch	. 45.4	1.	Sam I
2.	Greg Montgomery.	. 43.2	2.	Greg
	Dave Zastudil			Kyle F
				•

REER NET AVG. avens History)

<u>Rk.</u>	<u>Player</u>	<u>Avg</u>
1.	Sam Koch	
2.	Grea Montac	merv 37.2

Richardson 35.4

PINNING 'EM DEEP

Dating back to 2006, when he entered the NFL, P Sam Koch's 425 punts inside the 20 rank second in the NFL.

NFL PUNTS INSIDE THE 20 / SINCE 2006

<u>Rk.</u>	<u>Player</u>	<u>In 20</u>
1	Dustin Colquitt (EA)	111

- 1. Dustin Colquitt (FA) 441 Sam Koch (Bal.)..... 425 2.
- 3. Andy Lee (Ari.) 398

1X PRO BOWLER 1X SECOND-TEAM ALL-PRO

SAM KOCH

2020 BALTIMORE RAVENS

ALPHABETICAL ROSTER

NO	NAME	POS.	HT.	WT.	AGE	EXP.	COLLEGE	HOMETOWN	HOW ACQ.
NO. 89	Andrews, Mark	TE	6-5	256	25	3	Oklahoma	Scottsdale, AZ	D3b '18
23	Averett, Anthony	CB	5-11	184	26	3	Alabama	Woodbury, NJ	D4a '18
49	Board, Chris	ILB	6-2	237	25	3	North Dakota State	Orlando, FL	FA '18
54	Bowser, Tyus	OLB	6-3	242	25	4	Houston	Tyler, TX	D2 '17
80	Boykin, Miles	WR	6-4	220	24	2	Notre Dame	New Lenox, IL	D3b '19
77	Bozeman, Bradley	G/C	6-5	325	26	3	Alabama	Roanoke, AL	D6c '18
67 15	Bredeson, Ben Brown, Marquise	G WR	6-5 5-9	315 180	22 23	R 2	Michigan Oklahoma	Hartland, WI Hollywood, FL	D4 '20 D1 '19
78	Brown Jr., Orlando	T	6-8	355	23	3	Oklahoma	Baltimore, MD	D3a '18
88	Bryant, Dez	ŴR	6-2	220	32	8	Oklahoma State	Galveston County, TX	FA '20
93	Campbell, Calais	DE	6-8	300	34	13	Miami (Fla.)	Denver, CO	TR (Jax.) '20
36	Clark, Chuck	S	6-0	205	25	4	Virginia Tech	Suffolk, VA	D6 '17
63	Colon-Castillo, Trystan	С	6-3	313	22	R	Missouri	Webb City, MO	FA '20
46	Cox, Morgan	LS	6-4	235	34	11	Tennessee	Collierville, TN	FA '10
27	Dobbins, J.K.	RB WR	5-10	212	21	R	Ohio State	La Grange, TX Sachse, TX	D2 '20
13 35	Duvernay, Devin Edwards, Gus	RB	5-11 6-1	200 238	23 25	R 3	Texas Rutgers	Staten Island, NY	D3b '20 FA '18
32	Elliott, DeShon	S	6-1	210	23	3	Texas	Dallas, TX	D6a '18
71	Ellis, Justin	DT	6-2	350	29	7	Louisiana Tech	Neville, LA	FA '19
45	Ferguson, Jaylon	OLB	6-5	270	24	2	Louisiana Tech	St. Francisville, LA	D3a '19
70	Fluker, D.J.	G/T	6-5	342	29	8	Alabama	New Orleans, LA	FA '20
58	Fort, L.J.	ILB	6-0	232	30	6	Northern Iowa	Waynesville, MO	FA '19
33	Harris, Davontae	CB	5-11	200	25 22	3	Illinois State	Wichita, KS	FA '20
40 43	Harrison, Malik Hill, Justice	ILB RB	6-3 5-10	247 200	22	R 2	Ohio State Oklahoma State	Columbus, OH Tulsa, OK	D3c '20 D4a '19
43	Humphrey, Marlon	CB	6-0	197	23	4	Alabama	Hoover, AL	D4a 19 D1 '17
21	Ingram II, Mark	RB	5-9	210	30	10	Alabama	Flint, MI	UFA (NO) '19
8	Jackson, Lamar	QB	6-2	212	23	3	Louisville	Pompano Beach, FL	D1b '18
99	Judon, Matthew	OLB	6-3	261	28	5	Grand Valley State	West Bloomfield, MI	D5 '16
4	Koch, Sam	Р	6-1	222	38	15	Nebraska	Seward, NE	D6a '06
41	Levine Sr., Anthony	DB/LB	5-11	207	33	9	Tennessee State	Abbeville, LA	FA '12
92 90	Madubuike, Justin	DT OLB	6-3	300	23 31	R 10	Texas A&M	McKinney, TX	D3a '20 UFA '20
90 7	McPhee, Pernell McSorley, Trace	QB	6-3 6-0	269 202	25	10 2	Mississippi State Penn State	Pahokee, FL Ashburn, VA	DFA 20 D6 '19
65	Mekari, Patrick	G/C	6-4	308	23	2	Cal-Berkeley	Westlake Village, CA	FA '19
91	Ngakoue, Yannick	DE	6-2	246	25	5	Maryland	Bowie, MD	TR (Min.) '20
24	Peters, Marcus	CB	6-0	197	27	6	Washington	Oakland, CA	TR (LAR) '19
74	Phillips, Tyre	G/T	6-5	330	23	R	Mississippi State	Grenada, MS	D3d '20
72	Powers, Ben	G	6-4	310	24	2	Oklahoma	Wichita, KS	D4b '19
11	Proche II, James	WR	5-11	201	24	R	Southern Methodist	Dallas, TX	D6 '20
48 42	Queen, Patrick Ricard, Patrick	ILB FB/DL	6-0 6-3	232 303	21 26	R 4	Louisiana State Maine	Ventress, LA Spencer, MA	D1 '20 FA '17
28	Richards, Jordan	S S	5-11	215	20	6	Stanford	Folsom, CA	FA 17 FA '19
68	Skura. Matt	C/G	6-3	313	27	4	Duke	Columbus, OH	FA '16
22	Smith, Jimmy	CB	6-2	210	32	10	Colorado	Colton, CA	D1 '11
9	Tucker, Justin	К	6-1	183	31	9	Texas	Austin, TX	FA '12
53	Ward, Jihad	DE	6-5	287	26	5	Illinois	Philadelphia, PA	FA '19
96	Washington, Broderick	DT	6-2	305	24	R	Texas Tech	Longview, TX	D5 '20
57 98	Welch, Kristian Williams, Brandon	ILB DT	6-3 6-1	240 336	22 31	R 8	lowa Missouri Southern St.	lola, WI Kirkwood, MO	FA '20 D3 '13
29	Williams, Tramon	CB	5-11	191	37	° 13	Louisiana Tech	Houma, LA	FA '20
82	Willson, Luke	TE	6-5	254	30	8	Rice	LaSalle, Ontario	FA '20
95	Wolfe, Derek	DE	6-5	285	30	9	Cincinnati	East Liverpool, OH	UFA (Den.) '20
Practice S	Squad (16)								
51	Adeoye, Aaron	OLB	6-6	250	27	1	Southeast Missouri State	Marion, IL	FA '19
17	Brooks, Nate	DB	6-0	192	24	1	North Texas	Whitehouse, TX	FA '20
69	Crawford, Aaron	DT	6-1	315	23	R	North Carolina	Ashburn, VA	FA '20
47 64	Desir, Pierre	DB G	6-1 6-6	192 310	30 27	7 4	Lindenwood Cincinnati	Port-au-Prince, Haiti Rockford, MI	FA '20 FA '20
30	Ehinger, Parker Hairston, Nate	CB	6-0	185	26	4	Temple	Frederick. MD	FA 20 FA 20
66	Holden, Will	G	6-7	312	20	3	Vanderbilt	Green Cove Springs, FL	FA '19
94	Hoyett, Braxton	DT	6-2	302	24	R	Mississippi State	Pelham, AL	FA '20
2	Huntley, Tyler	QB	6-1	196	22	R	Utah	Hallandale Beach, FL	FA '20
81	Moore, Jaylon	WR	5-11	191	23	R	Tennessee-Martin	Memphis, TN	FA '20
60	Moore, Nick	LS	6-2	248	28	1	Georgia	Snellville, GA	FA '20
61 07	Prince, R.J.	G/T	6-6	320	25	1 D	North Carolina	Albemarle, NC	FA '20
97 85	Rivers, Chauncey Tomlinson, Eric	OLB TE	6-2 6-6	262 263	23 28	R 4	Mississippi State UTEP	Atlanta, GA Oklahoma City, OK	FA '20 FA '20
85 39	Warrior. Nigel	S	0-0 6-1	203 197	28	4 R	Tennessee	College Park, GA	FA 20 FA 20
34	Williams, Ty'Son	RB	6-0	220	24	R	BYU	Sumter, SC	FA '20
Reserve/N	IFIN (1)								
88	Breeland, Jake	TE	6-6	252	24	R	Oregon	Rancho Santa Margarita, CA	FA '20
Injured Re	eserve – Designated For Return (1) Moore, Chris	WR/RS	6-1	200	27	5	Cincinnati	Tampa, FL	D4b '16
		,				-		· · ···· =	
Injured Re 50	Alaka, Otaro	ILB	6-3	239	24	2	Texas A&M	Houston, TX	FA '19
86	Boyle, Nick	TE	6-4	239	24	6	Delaware	Sussex, NJ	D5a '15
31	Dorsey, Khalil	CB	5-9	181	22	R	Northern Arizona	Ontario, CA	FA '20
3	Griffin III, Robert	QB	6-2	213	30	8	Baylor	Copperas Cove, TX	FA '18
37	Marshall, Iman	CB	6-1	210	23	2	Southern California	Long Beach, CA	D4c '19
79	Stanley, Ronnie	T	6-6	315	26	5	Notre Dame	Las Vegas, NV	D1 '16
84	Wesley, Antoine	WR	6-4	206	23	1	Texas Tech	Las Vegas, NV	FA '19
18 25	White, DeAndrew Young, Tavon	WR CB	6-0 5-9	195 185	29 26	2 5	Alabama Temple	Houston, TX Oxon Hill, MD	FA '20 D4a '16
						-		•	· -
Reserve/C 38	COVID-19 (3) Bonds, Terrell	СВ	5-8	182	24	1	Tennessee State	Miami, FL	FA '19
83	Snead IV, Willie	WR/RS	5-11	200	24	6	Ball State	Musili, FL Muskegon, MI	RSFA (NO) '18
26	Stone, Geno	S	5-11	207	20	R	lowa	New Castle, PA	D7 '20
	Squad/Injured Reserve (2)	тс	6-F	255	27	3	Missouri	Indian Books Posch El	FA '20
84 87	Culkin, Sean Wolf, Eli	TE TE	6-5 6-4	255 238	27 23	3 R	Missouri Georgia	Indian Rocks Beach, FL Minster, OH	FA '20 FA '20
<u>an</u>								,	

NUMERICAL ROSTER

						-			
NO. 4	NAME Sam Koch	POS. P	HT. 6-1	WT. 222	AGE 38	EXP. 15	COLLEGE Nebraska	HOMETOWN Seward, NE	HOW ACQ. D6a '06
7	Trace McSorley	QB	6-0	202	25	2	Penn State	Ashburn, VA	D6 '19
8	Lamar Jackson	QB	6-2	212	23	3	Louisville	Pompano Beach, FL	D1b '18
9	Justin Tucker	К	6-1	183	31	9	Texas	Austin, TX	FA '12
11	James Proche II	WR	5-11	201	24	R	Southern Methodist	Dallas, TX	D6 '20
13	Devin Duvernay	WR	5-11	200	23	R	Texas	Sachse, TX	D3b '20
15 21	Marquise Brown Mark Ingram II	WR RB	5-9 5-9	180 210	23 30	2 10	Oklahoma Alabama	Hollywood, FL Flint, MI	D1 '19 UFA (NO) '19
22	Jimmy Smith	CB	6-2	210	30	10	Colorado	Colton, CA	D1 '11
23	Anthony Averett	CB	5-11	184	26	3	Alabama	Woodbury, NJ	D4a '18
24	Marcus Peters	CB	6-0	197	27	6	Washington	Oakland, CA	TR (LAR) '19
27	J.K. Dobbins	RB	5-10	212	21	R	Ohio State	La Grange, TX	D2 20
28	Jordan Richards	S	5-11	215	27	6	Stanford	Folsom, CA	FA '19
29	Tramon Williams	CB	5-11	191	37	13	Louisiana Tech	Houma, LA	FA '20
32	DeShon Elliott	S	6-1	210	23	3	Texas Illinois State	Dallas, TX Wichita. KS	D6a '18
33 35	Davontae Harris Gus Edwards	CB RB	5-11 6-1	200 238	25 25	3 3	Rutgers	Staten Island, NY	FA '20 FA '18
36	Chuck Clark	S	6-0	205	25	4	Virginia Tech	Suffolk, VA	D6 '17
40	Malik Harrison	ILB	6-3	247	22	R	Ohio State	Columbus, OH	D3c '20
41	Anthony Levine Sr.	DB/LB	5-11	207	33	9	Tennessee State	Abbeville, LA	FA '12
42	Patrick Ricard	FB/DL	6-3	303	26	4	Maine	Spencer, MA	FA '17
43	Justice Hill	RB	5-10	200	23	2	Oklahoma State	Tulsa, OK	D4a '19
44	Marlon Humphrey	CB	6-0	197	24	4	Alabama	Hoover, AL	D1 '17
45	Jaylon Ferguson	OLB	6-5	270	24	2	Louisiana Tech	St. Francisville, LA	D3a '19
46 48	Morgan Cox Patrick Queen	LS ILB	6-4 6-0	235 232	34 21	11 R	Tennessee Louisiana State	Collierville, TN Ventress, LA	FA '10 D1 '20
48 49	Chris Board	ILB	6-0 6-2	232	21	к 3	North Dakota State	Ventress, LA Orlando, FL	FA '18
53	Jihad Ward	DE	6-5	287	26	5	Illinois	Philadelphia, PA	FA '19
54	Tyus Bowser	OLB	6-3	242	25	4	Houston	Tyler, TX	D2 '17
57	Kristian Welch	ILB	6-3	240	22	R	lowa	Iola, WI	FA '20
58	L.J. Fort	ILB	6-0	232	30	6	Northern Iowa	Waynesville, MO	FA '19
63	Trystan Colon-Castillo	C	6-3	313	22	R	Missouri	Webb City, MO	FA '20
65 67	Patrick Mekari Ben Bredeson	G/C G	6-4 6-5	308 315	23 22	2 R	Cal-Berkeley Michigan	Westlake Village, CA Hartland. WI	FA '19 D4 '20
67 68	Ben Bredeson Matt Skura	G C/G	6-5 6-3	315 313	22	к 4	Michigan Duke	Hartland, WI Columbus, OH	D4 20 FA 16
08 70	D.J. Fluker	G/G	6-3 6-5	313	27	4 8	Alabama	New Orleans, LA	FA 10 FA '20
70	Justin Ellis	DT	6-2	350	29	7	Louisiana Tech	Neville, LA	FA '19
72	Ben Powers	G	6-4	310	24	2	Oklahoma	Wichita, KS	D4b '19
74	Tyre Phillips	G/T	6-5	330	23	R	Mississippi State	Grenada, MS	D3d '20
77	Bradley Bozeman	G/C	6-5	325	26	3	Alabama	Roanoke, AL	D6c '18
78	Orlando Brown Jr.	T	6-8	355	24	3	Oklahoma	Baltimore, MD	D3a '18
80 82	Miles Boykin Luke Willson	WR TE	6-4 6-5	220 254	24 30	2 8	Notre Dame Rice	New Lenox, IL LaSalle, Ontario	D3b '19 FA '20
88	Dez Bryant	WR	6-2	220	30	8	Oklahoma State	Galveston County, TX	FA '20
89	Mark Andrews	TE	6-5	220	25	3	Oklahoma	Scottsdale, AZ	D3b '18
90	Pernell McPhee	OLB	6-3	269	31	10	Mississippi State	Pahokee, FL	UFA '20
91	Yannick Ngakoue	DE	6-2	246	25	5	Maryland	Bowie, MD	TR (Min.) '20
92	Justin Madubuike	DT	6-3	300	23	R	Texas A&M	McKinney, TX	D3a '20
93	Calais Campbell	DE	6-8	300	34	13	Miami (Fla.)	Denver, CO	TR (Jax.) '20
95	Derek Wolfe Brodorick Weebington	DE DT	6-5	285	30 24	9 R	Cincinnati	East Liverpool, OH	UFA (Den.) '20
96 98	Broderick Washington Brandon Williams	DT	6-2 6-1	305 336	24 31	к 8	Texas Tech Missouri Southern St.	Longview, TX Kirkwood, MO	D5 '20 D3 '13
98 99	Matthew Judon	OLB	6-3	261	28	5	Grand Valley State	West Bloomfield, MI	D5 '16
Practice S	nuad (16)								
Practice S	quad (16) Tyler Huntley	QB	6-1	196	22	R	Utah	Hallandale Beach, FL	FA '20
17	Nate Brooks	DB	6-0	190	24	1	North Texas	Whitehouse, TX	FA '20
30	Nate Hairston	CB	6-0	185	26	4	Temple	Frederick, MD	FA '20
34	Ty'Son Williams	RB	6-0	220	24	R	BYU	Sumter, SC	FA '20
39	Nigel Warrior	S	6-1	197	22	R	Tennessee	College Park, GA	FA '20
47	Pierre Desir	DB	6-1	192	30	7	Lindenwood	Port-au-Prince, Haiti	FA '20
51	Aaron Adeoye	OLB	6-6	250	27	1	Southeast Missouri State	Marion, IL Spallville, CA	FA '19 FA '20
60 61	Nick Moore R.J. Prince	LS G/T	6-2 6-6	248 320	28 25	1	Georgia North Carolina	Snellville, GA Albemarle, NC	FA '20 FA '20
64	Parker Ehinger	G	6-6	320	23	4	Cincinnati	Rockford, MI	FA 20
66	Will Holden	G	6-7	312	27	3	Vanderbilt	Green Cove Springs, FL	FA '19
69	Aaron Crawford	DT	6-1	315	23	R	North Carolina	Ashburn, VA	FA '20
81	Jaylon Moore	WR	5-11	191	23	R	Tennessee-Martin	Memphis, TN	FA '20
85	Eric Tomlinson	TE	6-6	263	28	4	UTEP	Oklahoma City, OK	FA '20
94 97	Braxton Hoyett Chauncey Rivers	DT OLB	6-2 6-2	302 262	24 23	R R	Mississippi State Mississippi State	Pelham, AL Atlanta, GA	FA '20 FA '20
	onauticey nivels	ULB	0-2	202	23	л	mississippi state	Allanta, UA	I M 20
Reserve/N 88	FIN (1) Jake Breeland	TE	6-6	252	24	R	Oregon	Rancho Santa Margarita, CA	FA '20
	serve – Designated For Return (1) Chris Moore		6.1	200	27	5	Cincinneti	Tampa El	D/h '16
10		WR/RS	6-1	200	27	5	Cincinnati	Tampa, FL	D4b '16
Injured Re		-						_	
3	Robert Griffin III	QB	6-2	213	30	8	Baylor	Copperas Cove, TX	FA '18
18 25	DeAndrew White Tavon Young	WR CB	6-0 5-9	195 185	29 26	2 5	Alabama Temple	Houston, TX Oxon Hill, MD	FA '20 D4a '16
25 31	Khalil Dorsey	CB	5-9 5-9	185	26	э R	Temple Northern Arizona	Oxon Hill, MD Ontario, CA	D4a 16 FA '20
37	Iman Marshall	CB	6-1	210	22	2	Southern California	Long Beach, CA	D4c '19
50	Otaro Alaka	ILB	6-3	239	24	2	Texas A&M	Houston, TX	FA '19
79	Ronnie Stanley	Т	6-6	315	26	5	Notre Dame	Las Vegas, NV	D1 '16
84	Antoine Wesley	WR	6-4	206	23	1	Texas Tech	Las Vegas, NV	FA '19
86	Nick Boyle	TE	6-4	270	27	6	Delaware	Sussex, NJ	D5a '15
	OVID-19 (3)					_			
26	Geno Stone	S	5-11	207	21	R	lowa	New Castle, PA	D7 '20
38 83	Terrell Bonds Willie Snead IV	CB WR/RS	5-8 5-11	182 200	24 28	1 6	Tennessee State Ball State	Miami, FL Muskegon, MI	FA '19 RSFA (NO) '18
		mi/no	511	200	20	v		Musicegoli, Mi	
	quad/Injured Reserve (2)	T.	<u> </u>	055		- -	Minnouri	Indian Darks Deach, 51	EA 100
84 87	Sean Culkin Eli Wolf	TE TE	6-5 6-4	255 238	27 23	3 R	Missouri Georgia	Indian Rocks Beach, FL Minster, OH	FA '20 FA '20
			0.4	200	20				20

POSITIONAL ROSTER

				QUART	ERBACKS (4)			
NO. NAME	POS.	HT.	WT.	AGE	EXP.	COLLEGE	HOMETOWN	HOW ACQ.
2 Tyler Huntley (PS) 3 Robert Griffin III (IR)	QB QB	6-1 6-2	196 213	22 30	R 8	Utah Baylor	Hallandale Beach, FL Copperas Cove, TX	FA '20 FA '18
7 Trace McSorley	QB	6-0	202	25	2	Penn State	Ashburn, VA	D6 '19
8 Lamar Jackson	QB	6-2	212	23	3	Louisville	Pompano Beach, FL	D1b '18
					IG BACKS (6)			
NO. NAME 21 Mark Ingram II	POS. RB	HT. 5-9	WT. 210	AGE 30	EXP. 10	COLLEGE Alabama	HOMETOWN Flint, MI	HOW ACQ. UFA (NO) '19
27 J.K. Dobbins	RB	5-10	212	21	R	Ohio State	La Grange, TX	D2 '20
34 Ty'Son Williams (PS)	RB	6-0	220	24	R	BYU	Sumter, SC	FA '20
35 Gus Edwards	RB FB/DL	6-1	238 303	25	3 4	Rutgers	Staten Island, NY	FA '18
42 Patrick Ricard 43 Justice Hill	RB	6-3 5-10	200	26 23	4	Maine Oklahoma State	Spencer, MA Tulsa, OK	FA '17 D4a '19
					CEIVERS (10)	Oklaholita State		544 17
NO. NAME	POS.	HT.	WT.	AGE	EXP.	COLLEGE	HOMETOWN	HOW ACQ.
10 Chris Moore (IRD)	WR/RS	6-1	200	27	5	Cincinnati	Tampa, FL	D4b '16
11 James Proche II 13 Devin Duvernay	WR WR	5-11 5-11	201 200	24 23	R	Southern Methodist Texas	Dallas, TX Sachse, TX	D6 '20 D3b '20
15 Marquise Brown	WR	5-9	180	23	2	Oklahoma	Hollywood, FL	D30 20
18 DeAndrew White (IR)	WR	6-0	195	29	2	Alabama	Houston, TX	FA '20
80 Miles Boykin 81 Jaylon Moore (PS)	WR WR	6-4 5-11	220 191	24 23	2 R	Notre Dame	New Lenox, IL	D3b '19
83 Willie Snead IV (R/C19)	WR/RS	5-11	200	28	6	Tennessee-Martin Ball State	Memphis, TN Muskegon, MI	FA '20 RSFA (NO) '18
84 Antoine Wesley (IR)	WR	6-4	206	23	1	Texas Tech	Las Vegas, NV	FA '19
88 Dez Bryant	WR	6-2	220	32	8	Oklahoma State	Galveston County, TX	FA '20
NO. NAME					T ENDS (7)	COLLEGE		1000 400
NO. NAME 82 Luke Willson	POS. TE	HT. 6-5	WT. 254	AGE 30	EXP. 8	Rice	HOMETOWN LaSalle, Ontario	HOW ACQ. FA '20
84 Sean Culkin (PSIR)	TE	6-5	255	27	3	Missouri	Indian Rocks Beach, FL	FA '20
85 Eric Tomlinson (PS)	TE	6-6	263	28	4	UTEP	Oklahoma City, OK	FA '20
86 Nick Boyle (IR) 87 Eli Wolf (PSIR)	TE TE	6-4 6-4	270 238	27 23	6 R	Delaware Georgia	Sussex, NJ Minster, OH	D5a '15 FA '20
87 Ell Wolf (PSIR) 88 Jake Breeland (R/NFIN)	TE	6-6	252	23	R	Georgia Oregon	Minster, OH Rancho Santa Margarita, CA	FA 20 FA 20
89 Mark Andrews	TE	6-5	256	25	3	Oklahoma	Scottsdale, AZ	D3b '18
					IVE LINE (13)			
NO. NAME	POS.	HT.	WT.	AGE	EXP.	COLLEGE North Caroline	HOMETOWN	HOW ACQ.
61 R.J. Prince (PS) 63 Trystan Colon-Castillo	G/T C	6-6 6-3	320 313	25 22	1 R	North Carolina Missouri	Albemarle, NC Webb City, MO	FA '20 FA '20
64 Parker Ehinger (PS)	G	6-6	310	27	4	Cincinnati	Rockford, MI	FA '20
65 Patrick Mekari	G/C	6-4	308	23	2	Cal-Berkeley	Westlake Village, CA	FA '19
66 Will Holden (PS)	G G	6-7 6-5	312 315	27 22	3 R	Vanderbilt	Green Cove Springs, FL	FA '19
67 Ben Bredeson 68 Matt Skura	C/G	6-3	313	22	R 4	Michigan Duke	Hartland, WI Columbus, OH	D4 '20 FA '16
70 D.J. Fluker	G/T	6-5	342	29	8	Alabama	New Orleans, LA	FA '20
72 Ben Powers	G	6-4	310	24	2	Oklahoma	Wichita, KS	D4b '19
74 Tyre Phillips	G/T G/C	6-5 6-5	330 325	23 26	R 3	Mississippi State	Grenada, MS	D3d '20
77 Bradley Bozeman 78 Orlando Brown Jr.	T	6-8	355	26	3	Alabama Oklahoma	Roanoke, AL Baltimore, MD	D6c '18 D3a '18
79 Ronnie Stanley (IR)	Т	6-6	315	26	5	Notre Dame	Las Vegas, NV	D1 '16
				LINEB	ACKERS (12)			
NO. NAME	POS. ILB	HT. 6-3	WT. 247	AGE 22	EXP. R	COLLEGE Ohio State	HOMETOWN	HOW ACQ. D3c '20
40 Malik Harrison	OLB		247	22		Louisiana Tech	Columbus, OH St. Francisville, LA	D3c 20 D3a '19
4a Javion Fergusón	ULD	6-5	2/0		2			
45 Jaylon Ferguson 48 Patrick Queen	ILB	6-5 6-0	232	21	2 R	Louisiana State	Ventress, LA	D1 '20
48 Patrick Queen 49 Chris Board	ILB ILB	6-0 6-2	232 237	21 25	R 3	Louisiana State North Dakota State	Ventress, LA Orlando, FL	D1 '20 FA '18
 Patrick Queen Chris Board Otaro Alaka (IR) 	ILB ILB ILB	6-0 6-2 6-3	232 237 239	21 25 24	R	Louisiana State North Dakota State Texas A&M	Ventress, LA Orlando, FL Houston, TX	D1 '20 FA '18 FA '19
48 Patrick Queen 49 Chris Board 50 Otaro Alaka (IR) 51 Aaron Adeoye (PS)	ILB ILB	6-0 6-2	232 237	21 25	R 3	Louisiana State North Dakota State	Ventress, LA Orlando, FL Houston, TX Marion, IL	D1 '20 FA '18
48 Patrick Queen 49 Chris Board 50 Otaro Alaka (IR) 51 Aaron Adeoye (PS) 54 Tyus Bowser 57 Kristian Welch	ILB ILB ILB OLB ILB	6-0 6-2 6-3 6-6 6-3 6-3 6-3	232 237 239 250 242 240	21 25 24 27 25 22	R 3 2 1 4 R	Louisiana State North Dakota State Texas A&M Southeast Missouri State Houston Iowa	Ventress, LA Orlando, FL Houston, TX Marion, IL Tyler, TX Iola, WI	D1 '20 FA '18 FA '19 FA '19 D2 '17 FA '20
48 Patrick Queen 49 Chris Board 50 Otaro Alkak (IR) 51 Aaron Adeoye (PS) 54 Tyus Bowser 57 Kristian Welch 58 L.J. Fort	ILB ILB OLB OLB ILB ILB	6-0 6-2 6-3 6-6 6-3 6-3 6-3	232 237 239 250 242 240 232	21 25 24 27 25 22 30	R 3 2 1 4 R 6	Louisiana State North Dakota State Texas A&M Southeast Missouri State Houston Iowa Northern Iowa	Ventress, LA Orlando, FL Houston, TX Marion, IL Tyler, TX Iola, WI Wayneesville, MO	D1 20 FA 18 FA 19 FA 19 D2 17 FA 20 FA 19
48 Patrick Queen 49 Chris Board 50 Otaro Alaka (IR) 51 Aaron Adeoye (PS) 54 Tyus Bowser 57 Kristian Welch 58 L.J. Fort 90 Pernell McPhee	ILB ILB OLB OLB ILB ILB OLB	6-0 6-2 6-3 6-6 6-3 6-3 6-0 6-0 6-3	232 237 239 250 242 240 232 269	21 25 24 27 25 22 30 31	R 3 2 1 4 R 6 10	Louisiana State North Dakota State Texas A&M Southeast Missouri State Houston Iowa Northern Iowa Mississippi State	Ventress, LA Orlando, FL Houston, TX Marion, IL Tyler, TX Iola, WI Waynesville, MO Pahokee, FL	D1 '20 FA '18 FA '19 FA '19 D2 '17 FA '20 FA '19 UFA '20
48 Patrick Queen 49 Chris Board 50 Otaro Alkak (IR) 51 Aaron Adeoye (PS) 54 Tyus Bowser 57 Kristian Welch 58 L.J. Fort	ILB ILB OLB OLB ILB ILB	6-0 6-2 6-3 6-6 6-3 6-3 6-3	232 237 239 250 242 240 232	21 25 24 27 25 22 30	R 3 2 1 4 R 6	Louisiana State North Dakota State Texas A&M Southeast Missouri State Houston Iowa Northern Iowa	Ventress, LA Orlando, FL Houston, TX Marion, IL Tyler, TX Iola, WI Wayneesville, MO	D1 20 FA 18 FA 19 FA 19 D2 17 FA 20 FA 19
48 Patrick Queen 49 Chris Board 50 Otaro Alaka (IR) 51 Aaron Adeoye (PS) 54 Tyus Bowser 57 Kristian Welch 58 L.J. Fort 90 Pernell McPhee 97 Chauncey Rivers (PS) 98 Matthew Judon	ILB ILB OLB OLB ILB ILB OLB OLB	6-0 6-2 6-3 6-6 6-3 6-3 6-0 6-3 6-3 6-2	232 237 239 250 242 240 232 269 262	21 25 24 27 25 22 30 31 23 23 28	R 3 2 1 4 R 6 10 R	Louisiana State North Dakota State Texas A&M Southeast Missouri State Houston Iowa Northern Iowa Mississippi State Mississippi State Grand Valley State	Ventress, LA Orlando, FL Houston, TX Marion, IL Tyler, TX Iola, WI Waynesville, MO Pahokee, FL Atlanta, GA West Bloomfield, MI	01 20 FA 18 FA 19 FA 19 D2 17 FA 20 FA 19 UFA 20 FA 20 D5 16
48 Patrick Queen 49 Chris Board 50 Otaro Alaka (IR) 51 Aaron Adeoye (PS) 54 Tyus Bowser 57 Kristian Welch 58 L.J. Fort 90 Permell McPhee 97 Chauncey Rivers (PS) 98 Matthew Judon NO. NAME Value	ILB ILB ILB OLB ILB ILB OLB OLB OLB POS.	60 62 63 66 63 63 60 63 62 63 62 63 HT.	232 237 239 250 242 240 232 269 262 261 WT.	21 25 24 27 25 22 30 31 23 28 DEFENSI AGE	R 3 2 1 4 R 6 10 R 5 VE BACKS (19) EXP.	Louisiana State North Dakota State Texas A&M Southeast Missouri State Houston Iowa Northern Iowa Mississippi State Grand Valley State COLLEGE	Ventress, LA Orlando, FL Houston, TX Marion, IL Tyler, TX Iola, WI Waynesville, MO Pahokee, FL Atlanta, GA West Bloomfield, MI HOMETOWN	01 20 FA 18 FA 19 D2 17 FA 20 FA 20 UFA 20 FA 19 UFA 20 D5 16 HOW ACQ
48 Patrick Queen 49 Chris Board 50 Otaro Alaka (IR) 51 Aaron Adeoye (PS) 54 Tyus Bowser 57 Kristian Welch 58 L.J. Fort 90 Pernell McPhee 97 Chauncey Rivers (PS) 99 Matthew Judon 100 NAME 17 Nate Brooks (PS)	ILB ILB ILB OLB ILB ILB OLB OLB OLB POS. OB	60 62 63 66 63 63 60 63 62 62 63 83	232 237 239 250 242 240 232 269 262 261 261 WT 192	21 25 24 27 25 22 30 31 23 28 DEFENSI AGE 24	R 3 2 1 4 R 6 10 R 5 5 VE BACKS (19) EXP. 1	Louisiana State North Dakota State Texas A&M Southeast Missouri State Houston Iowa Northern Iowa Mississippi State Grand Valley State COLLECE North Texas	Ventress, LA Orlando, FL Houston, TX Marion, IL Tyler, TX Iola, WI Waynesville, MO Pahokee, FL Atlanta, GA West Bloomfield, MI HOMETOWN Whitehouse, TX	01 20 FA 18 FA 19 FA 19 D2 17 FA 20 FA 20 FA 20 D5 16 HOW ACO. FA 20
48 Patrick Queen 49 Chris Board 50 Otaro Alaka (IR) 51 Aaron Adeoye (PS) 54 Tyus Bowser 57 Kristian Welch 58 L.J. Fort 90 Permell McPhee 97 Chauncey Rivers (PS) 98 Matthew Judon NO. NAME Value	ILB ILB ILB OLB ILB ILB ILB OLB OLB OLB POS. OB CB CB	60 62 63 66 63 63 60 63 62 63 62 63 HT.	232 237 239 250 242 240 232 269 262 261 WT.	21 25 24 27 25 22 30 31 23 28 DEFENSI AGE	R 3 2 1 4 R 6 10 R 5 VE BACKS (19) EXP.	Louisiana State North Dakota State Texas A&M Southeast Missouri State Houston Iowa Northern Iowa Mississippi State Grand Valley State COLLEGE	Ventress, LA Orlando, FL Houston, TX Marion, IL Tyler, TX Iola, WI Waynesville, MO Pahokee, FL Atlanta, GA West Bloomfield, MI HOMETOWN	01 20 FA 18 FA 19 D2 17 FA 20 FA 20 UFA 20 FA 19 UFA 20 D5 16 HOW ACQ
48 Patrick Queen 49 Chris Board 50 Otaro Alaka (IR) 51 Aaron Adeoye (PS) 54 Tyus Bowser 57 Kristian Welch 58 LJ. Fort 90 Pernell McPhee 97 Chauncey Rivers (PS) 99 Matthew Judon 100 NAME 17 Nate Brooks (PS) 22 Jimmy Smith 23 Anthony Averett 24 Marcus Peters	ILB ILB ILB OLB ILB ILB ILB OLB OLB OLB POS. DB CB CB CB CB CB	60 62 63 64 63 63 60 63 62 63 83 HT. 60 62 5-11 60 60	232 237 239 250 242 240 232 269 262 261 WT 192 210 184 197	21 25 24 27 25 22 30 31 23 23 23 23 23 23 24 24 32 24 32 26 27	R 3 2 1 4 8 6 10 8 7 5 5 7 7 8 7 7 9 7 1 10 3 6	Louisiana State North Dakota State Texas A&M Southeast Missouri State Houston Iowa Northern Iowa Mississippi State Grand Valley State ColLECE North Texas Colorado Alabama Washington	Ventress, LA Orlando, FL Houston, TX Marion, IL Tyler, TX Iola, WI Waynesville, MO Pahokee, FL Atlanta, GA West Bloomfield, MI HOMETOWN Whitehouse, TX Colton, CA Woodbury, NJ Oakland, CA	01 20 FA 18 FA 19 FA 19 D 2 17 FA 20 FA 20 D 5 16 HOW ACO. FA 20 D 1 11 D4a 18 TR (LAR) 19
 48 Patrick Queen 49 Chris Board 50 Otaro Alaka (IR) 51 Aaron Adevye (PS) 54 Tyus Bowser 57 Kristian Welch 58 LJ. Fort 90 Pernell McPhee 97 Chauncey Rivers (PS) 99 Matthew Judon 100 NAME 100 NAME 101 NAte Brooks (PS) 2 Jimmy Smith 23 Anthony Averett 24 Marcus Peters 25 Tavon Young (IR)	ILB ILB ILB OLB OLB OLB OLB OLB POS. PB CB CB CB CB CB CB	60 62 63 64 63 64 63 62 63 62 63 HT. 60 62 5-11 60 5-9	232 237 239 250 242 240 232 269 262 261 WT. 192 210 184 197 185	21 25 24 27 25 22 30 31 23 28 DEFENSIT AGE 24 24 22 26 27 26	R 3 2 1 4 R 6 10 R 5 5 VE BACKS (19) EXP. 1 10 3 6 5 5	Louisiana State North Dakota State Texas A&M Southeast Missouri State Houston Iowa Northern Iowa Mississippi State Grand Valley State CoLLECE North Texas Colorado Alabama Washington Temple	Ventress, LA Orlando, FL Houston, TX Marion, IL Tyler, TX Iola, WI Waynesville, MO Pahokee, FL Atlanta, GA West Bioomfield, MI HOMETOWN Whitehouse, TX Colton, CA Woodbury, NJ Oakland, CA Oxon Hill, MD	0 11 20 FA 18 FA 19 D2 17 FA 20 FA 20 FA 20 FA 20 D5 16 HOW ACO. FA 20 D1 11 D4a 18 TR (LAR) 19 D4a 16
48 Patrick Queen 49 Chris Board 50 Otaro Alaka (IR) 51 Aaron Adeoye (PS) 54 Tyus Bowser 57 Kristian Welch 58 LJ. Fort 90 Pernell McPhee 97 Chauncey Rivers (PS) 99 Matthew Judon 100 NAME 17 Nate Brooks (PS) 22 Jimmy Smith 23 Anthony Averett 24 Marcus Peters	ILB ILB ILB OLB ILB ILB ILB OLB OLB OLB POS. DB CB CB CB CB CB	60 62 63 64 63 63 60 63 62 63 83 HT. 60 62 5-11 60 60	232 237 239 250 242 240 232 269 262 261 WT 192 210 184 197	21 25 24 27 25 22 30 31 23 23 23 23 23 23 24 24 32 24 32 26 27	R 3 2 1 4 8 6 10 8 7 5 5 7 7 8 7 7 9 7 1 10 3 6	Louisiana State North Dakota State Texas A&M Southeast Missouri State Houston Iowa Northern Iowa Mississippi State Grand Valley State ColLECE North Texas Colorado Alabama Washington	Ventress, LA Orlando, FL Houston, TX Marion, IL Tyler, TX Iola, WI Waynesville, MO Pahokee, FL Atlanta, GA West Bloomfield, MI HOMETOWN Whitehouse, TX Colton, CA Woodbury, NJ Oakland, CA	01 20 FA 18 FA 19 FA 19 D 217 FA 20 FA 20 FA 20 D 5 16 HOW ACO. FA 20 0 11 11 D4a 18 TR (LAR) 19
 48 Patrick Queen 49 Chris Board 50 Otaro Alaka (IR) 51 Aaron Adexye (PS) 54 Tyus Bowser 57 Kristian Welch 58 LJ. Fort 90 Pernell McPhee 97 Chauncey Rivers (PS) 99 Matthew Judon Note: Note: 100: NAME 100: NAME 12: Jimmy Smith 23: Anthony Averett 24: Marcus Peters 25: Tavon Young (IR) 26: Geno Stone (R/C19) 28: Jordan Richards 29: Transon Williams	ILB ILB ILB OLB OLB OLB OLB OLB OLB OLB CB CB CB CB CB CB CB CB CB CB CB CB CB	60 62 63 63 63 63 63 63 63 62 63 41 60 62 5-11 60 59 5-11 5-11	232 237 239 250 242 240 232 269 262 261 WT. 192 210 184 197 185 207 215 191	21 25 24 27 25 22 30 31 23 28 DEFENSI AGE 24 32 26 27 26 21 27 26 21 37	R 3 2 1 4 R 6 10 R 5 VE BACKS (19) EXP. 1 10 3 6 5 R 6 13	Louisiana State North Dakota State Texas A&M Southeast Missouri State Houston Iowa Northern Iowa Mississippi State Grand Valley State ColLEGE North Texas Colorado Alabama Washington Temple Iowa Stanford Louisiana Tech	Ventress, LA Orlando, FL Houston, TX Marion, IL Tyler, TX Iola, WI Waynesville, MO Pahokee, FL Atlanta, GA West Bioomfield, MI HOMETOWN Whitehouse, TX Colton, CA Woodbury, NJ Oakland, CA Oxon Hill, MD New Castle, PA Folsom, CA Houma, LA	0 11 20 FA 18 FA 19 FA 19 D2 17 FA 20 FA 20 FA 20 D5 16 HOW ACQ. FA 20 D1 11 D4a 18 TR (LAR) 19 D4a 16 O7 20 FA 20
 48 Patrick Queen 49 Chris Board 50 Otaro Alaka (IR) 51 Aaron Adeoye (PS) 54 Tyus Bowser 57 Kristian Welch 58 L.J. Fort 90 Pernell McPhee 97 Chauncey Rivers (PS) 99 Matthew Judon 7 Nate Brooks (PS) 23 Anthony Averett 24 Marcus Peters 25 Tavon Young (IR) 26 Geno Stone (R/C19) 28 Jordan Richards 29 Tramon Williams 30 Nate Hairston (PS)	ILB ILB ILB OLB OLB ILB ILB OLB OLB OLB OLB CB CB CB CB CB CB CB CB S S CB CB CB CB	60 62 63 63 63 63 60 63 62 63 62 63 80 62 63 711 60 59 5-11 60 5-11 5-11 5-11 5-11 60	232 237 239 250 242 240 232 269 262 261 WT. 192 210 184 197 185 207 215 207 215 191 185	21 25 24 27 25 22 30 31 23 28 0EFENSI 24 32 26 27 26 21 27 26 21 27 37 26	R 3 2 1 4 8 6 10 8 5 5 7 8 6 5 8 8 6 13 4	Louisiana State North Dakota State Texas A&M Southeast Missouri State Houston Iowa Northern Iowa Mississippi State Grand Valley State ColLEGE North Texas Colorado Alabama Washington Temple Iowa Stanford Louisiana Tech Temple	Ventress, LA Orlando, FL Houston, TX Marion, IL Tyler, TX Iola, WI Waynesville, MO Pahokee, FL Atlanta, GA West Bloomfield, MI HOMETOWN Whitehouse, TX Colton, CA Woodbury, NJ Oakland, CA Oxon Hill, MD New Castle, PA Folsom, CA Houma, LA Frederick, MD	0 1 20 FA 18 FA 19 FA 19 D2 17 FA 20 FA 20 D5 16 HOW ACO D 1 11 D4a 18 TR (LAR) 19 D4a 16 D7 20 FA 19 FA 20 D1 11
 48 Patrick Queen 49 Chris Board 50 Otaro Alaka (R) 51 Aaron Adevye (PS) 54 Tyus Bowser 57 Kristian Welch 58 LJ. Fort 90 Pernell McPhee 97 Chauncey Rivers (PS) 99 Matthew Judon 100 NAME 10 Natte Brooks (PS) 2 Jimmy Smith 23 Anthony Averett 24 Marcus Peters 25 Tavon Young (IR) 26 Geno Stone (R/C19) 28 Jordan Richards 29 Tamon Williams 30 Natte Hairston (PS) 31 Khali Dorsey (IR)	ILB ILB ILB OLB OLB OLB OLB OLB OLB OLB CB CB CB CB CB CB CB CB CB CB CB CB CB	60 62 63 66 63 63 63 62 63 62 63 62 5-11 5-11 5-11 5-11 5-11 5-9 5-9 5-9	232 237 239 250 242 240 232 269 262 261 192 210 184 197 185 207 215 191 185 207 215 191	21 25 24 27 25 22 30 31 23 28 DEFENSI AGE 24 32 26 27 26 27 26 21 27 26 21 27 37 26 22	R 3 2 1 4 R 6 10 R 5 VE BACKS (19) EXP. 1 10 3 6 5 R 6 13	Louisiana State North Dakota State Texas A&M Southeast Missouri State Houston Iowa Northern Iowa Mississippi State Grand Valley State Colorado Colorado Colorado Alabama Washington Temple Iowa Stanford Louisiana Tech Temple Northern Arizona	Ventress, LA Orlando, FL Houston, TX Marion, IL Tyler, TX Iola, WI Waynesville, MO Pahokee, FL Atlanta, GA West Bloomfield, MI HOMETOWN Whitehouse, TX Colton, GA Woodbury, NJ Oakland, GA Oxon Hill, MD New Castle, PA Folsom, CA Houma, LA Frederick, MD Ontario, CA	0 11 20 FA 18 FA 19 FA 19 D2 17 FA 20 FA 20 FA 20 D5 16 HOW A20 D 11 D4 18 TR (LA) 19 TR (LA) 19 FA 20 D1 11 D4 16 D7 20 FA 20 FA 20 FA 20 FA 20
 48 Patrick Queen 49 Chris Board 50 Otaro Alaka (IR) 51 Aaron Adeoye (PS) 54 Tyus Bowser 57 Kristian Welch 58 L.J. Fort 90 Pernell McPhee 97 Chauncey Rivers (PS) 99 Matthew Judon 7 Nate Brooks (PS) 23 Anthony Averett 24 Marcus Peters 25 Tavon Young (IR) 26 Geno Stone (R/C19) 28 Jordan Richards 29 Tramon Williams 30 Nate Hairston (PS)	ILB ILB ILB OLB OLB ILB ILB OLB OLB OLB OLB OLB CB CB CB CB CB CB CB CB CB CB CB CB CB	60 62 63 63 63 63 60 63 62 63 62 63 80 62 63 711 60 59 5-11 60 5-11 5-11 5-11 5-11 60	232 237 239 250 242 240 232 269 262 261 WT 192 210 184 197 185 207 215 191 185 191 185 181 185 181 210 200	21 25 24 27 25 22 30 31 23 28 DEFENSI AGE 24 32 26 27 26 21 27 26 21 27 37 26 21 27 37 26 22 23 25	R 3 2 1 4 R 6 10 R 5 5 5 VE BACKS (19) EXP. 1 10 3 6 5 5 R 6 13 4 8 R	Louisiana State North Dakota State Texas A&M Southeast Missouri State Houston Iowa Northern Iowa Mississippi State Grand Valley State ColLEGE North Texas Colorado Alabama Washington Temple Iowa Stanford Louisiana Tech Temple	Ventress, LA Orlando, FL Houston, TX Marion, IL Tyler, TX Iola, WI Waynesville, MO Pahokee, FL Atlanta, GA West Bloomfield, MI HOMETOWN Whitehouse, TX Colton, CA Woodbury, NJ Oakland, CA Oxon Hill, MD New Castle, PA Folsom, CA Houma, LA Frederick, MD	0 1 20 FA 18 FA 19 FA 19 D2 17 FA 20 FA 20 D5 16 HOW ACO D 1 11 D4a 18 TR (LAR) 19 D4a 16 D7 20 FA 19 FA 20 D1 11
 48 Patrick Queen 49 Chris Board 50 Otaro Alaka (R) 51 Aaron Adevye (PS) 54 Tyus Bowser 57 Kristian Welch 58 LJ. Fort 90 Pernell McPhee 97 Chauncey Rivers (PS) 99 Matthew Judon 100 NAME 100 NAME 12 Jimmy Smith 23 Anthony Averett 24 Marcus Peters 25 Tavon Young (IR) 26 Geno Stone (R/C19) 28 Jordan Richards 29 Tramon Williams 30 Nate Hairston (PS) 31 Khali Dorsey (IR) 32 DeShon Elliott 33 Davontae Harris 36 Chuck Clark	ILB ILB ILB OLB OLB OLB OLB OLB OLB OLB OLB CB CB CB CB CB CB CB CB CB CB CB CB CB	60 62 63 66 63 63 62 63 62 63 41 60 62 5-11 5-11 5-11 5-11 5-11 5-11 5-11 5-1	232 237 239 250 242 240 232 269 262 261 192 210 184 197 185 207 215 191 185 207 215 191 185 181 201 200 205	21 25 24 27 25 22 30 31 23 23 26 26 27 26 27 26 21 27 37 26 21 27 37 26 21 27 37 26 21 27 37 26 21 27 25 22 23 32 25	R 3 2 1 4 R 6 10 R 5 5 VE BACKS (19) EXP. 1 10 3 6 6 5 R 6 113 4 R 3 3 4	Louisiana State North Dakota State Texas A&M Southeast Missouri State Houston Iowa Northern Iowa Mississippi State Grand Valley State Colorado Colorado Colorado Alabama Washington Temple Iowa Stanford Louisiana Tech Temple Northern Arizona Texas Illinois State Virginia Tech	Ventress, LA Orlando, FL Houston, TX Marion, IL Tyler, TX Iola, WI Waynesville, MO Pahokee, FL Atlanta, GA West Bioomfield, MI HOMETOWN Whitehouse, TX Colton, CA Woodbury, NJ Oakland, CA Oxon Hill, MD New Castle, PA Folsom, CA Houma, LA Frederick, MD Ontario, CA Dallas, TX Wichita, KS Suffolk, VA	01120 FA 18 FA 19 FA 19 0217 FA 20 FA 20 FA 20 D5 16 HOW ACO, FA 20 01111 D4a 18 TR (LAR) 19 D4a 16 D7 20 FA
 48 Patrick Queen 49 Chris Board 50 Otaro Alaka (IR) 51 Aaron Adexye (PS) 54 Tyus Bowser 57 Kristian Welch 58 LJ. Fort 90 Pernell McPhee 97 Chauncey Rivers (PS) 99 Matthew Judon Not Nather Brooks (PS) 29 Jimmy Smith 22 Jimmy Smith 23 Anthory Averett 24 Marcus Peters 25 Tavor Young (IR) 26 Geno Stone (R/C19) 28 Jordan Richards 30 Nate Hairston (PS) 31 Khalil Dorsey (IR) 32 DeShon Elliott 33 Davontae Hairis 36 Chuck Clark 37 Iman Marshall (IR) 	ILB ILB ILB OLB OLB OLB OLB OLB OLB OLB CB CB CB CB CB CB CB CB CB CB CB CB CB	60 62 63 63 63 63 63 62 63 62 63 62 63 71 60 59 5-11 60 59 5-11 5-11 60 59 5-11 61 5-11 60 61 5-11 60 6-1	232 237 239 250 242 240 232 269 262 261 192 210 184 197 185 207 215 191 185 191 185 181 210 200 200 205 210	21 25 24 27 25 22 30 31 23 28 DEFENSI 24 32 26 27 26 27 26 21 27 26 21 27 26 21 37 26 21 27 26 21 27 26 21 23 25 23	R 3 2 1 4 8 6 10 8 5 5 8 7 1 10 3 6 5 7 8 6 13 4 8 3 3 4 2	Louisiana State North Dakota State Texas A&M Southeast Missouri State Houston Iowa Northern Iowa Mississippi State Grand Valley State ColLEGE North Texas Colorado Alabama Washington Temple Iowa Stanford Louisiana Tech Temple Northern Arizona Texas Illinois State Virginia Tech Southern California	Ventress, LA Orlando, FL Houston, TX Marion, IL Tyler, TX Iola, WI Waynesville, MO Pahokee, FL Atlanta, GA West Bloomfield, MI HOMETOWN Whitehouse, TX Colton, CA Woodbury, NJ Oakland, CA Oxon Hill, MD New Castle, PA Folsom, CA Houma, LA Frederick, MD Ontario, CA Dallas, TX Wichita, KS Suffolk, VA Long Beach, CA	01120 FA 18 FA 19 FA 19 D2 17 FA 20 FA 20 FA 20 D5 16 HOW ACO FA 20 01111 D4a 18 TR (LAR) 19 D4a 18 TR (LAR) 19 FA 20 FA 20 Control 10 FA 20 FA 20 Control 10 FA 20 FA 20 Control 10 FA 20 FA 20
 48 Patrick Queen 49 Chris Board 50 Otaro Alaka (R) 51 Aaron Adevye (PS) 54 Tyus Bowser 57 Kristian Welch 58 LJ. Fort 90 Pernell McPhee 97 Chauncey Rivers (PS) 99 Matthew Judon 100 NAME 100 NAME 12 Jimmy Smith 23 Anthony Averett 24 Marcus Peters 25 Tavon Young (IR) 26 Geno Stone (R/C19) 28 Jordan Richards 29 Tramon Williams 30 Nate Hairston (PS) 31 Khali Dorsey (IR) 32 DeShon Elliott 33 Davontae Harris 36 Chuck Clark	ILB ILB ILB OLB OLB OLB OLB OLB OLB OLB OLB CB CB CB CB CB CB CB CB CB CB CB CB CB	60 62 63 66 63 63 62 63 62 63 62 54 54 54 54 54 54 54 54 54 54 54 54 54	232 237 239 250 242 240 232 269 262 261 192 210 184 197 185 207 215 191 185 207 215 191 185 181 201 200 205	21 25 24 27 25 22 30 31 23 23 26 26 27 26 27 26 21 27 37 26 21 27 37 26 21 27 37 26 21 27 37 26 21 27 25 22 23 32 25	R 3 2 1 4 R 6 10 R 5 5 VE BACKS (19) EXP. 1 10 3 6 6 5 R 6 113 4 R 3 3 4	Louisiana State North Dakota State Texas A&M Southeast Missouri State Houston Iowa Northern Iowa Mississippi State Mississippi State Colorado Alabama Washington Temple Iowa Stanford Louisiana Tech Temple Northern Arizona Texas Ullinois State Virginia Tech Southern California Tennessee State	Ventress, LA Orlando, FL Houston, TX Marion, IL Tyler, TX Iola, WI Waynesville, MO Pahokee, FL Atlanta, GA West Bioomfield, MI HOMETOWN Whitehouse, TX Colton, CA Woodbury, NJ Oakland, CA Oxon Hill, MD New Castle, PA Folsom, CA Houma, LA Frederick, MD Ontario, CA Dallas, TX Wichita, KS Suffolk, VA	0 11 20 FA 18 FA 19 FA 19 D2 17 FA 20 FA 20 FA 20 D5 16 HOW ACO. C 11 D4 18 TR (LAR) 19 D4a 16 D7 20 FA 20 FA 20 D4 16 D7 20 FA 20 FA 20 FA 20 C 11 D4 18 FA 20 FA
48 Patrick Queen 49 Chris Board 50 Otaro Alaka (IR) 51 Aaron Adeoye (PS) 54 Tyus Bowser 57 Kristian Welch 58 LJ. Fort 90 Pernell McPhee 97 Chauncey Rivers (PS) 99 Matthew Judon 70 Nate Brooks (PS) 23 Anthony Averett 24 Marcus Peters 25 Taron Young (IR) 26 Geno Stone (R/C19) 28 Jordan Richards 29 Tramon Williams 30 Nate Hairiston (PS) 31 Khaili Dorsey (IR) 20 DeShne Elliott 33 Davontae Harris 36 Chuck Clark 37 Iman Marshall (IR) 38 Prenel Bonds (K/C19) 39 Nigel Warrior (PS) 31 Anthony Levine Sr.	ILB ILB ILB ILB ILB ILB ILB ILB ILB OLB OLB OLB CB CB CB CB CB CB CB CB CB CB CB CB CB	6-0 6-2 6-3 6-3 6-3 6-3 6-2 6-3 6-2 6-3 6-2 6-3 7-11 6-0 5-9 5-11 5-11 5-11 5-11 6-0 5-9 6-1 5-11 5-11 5-1 5-11 5-11	232 237 239 250 242 240 232 269 262 261 192 210 184 197 185 207 215 191 185 181 210 200 205 210 182 197 207	21 25 24 27 25 22 30 31 23 28 DEFENSI 24 32 26 26 27 26 21 27 26 21 27 26 21 27 26 21 27 26 21 27 26 21 27 26 21 27 26 21 27 26 21 27 26 27 26 27 27 26 27 27 28 27 27 28 27 28 28 28 28 28 28 28 28 28 28 28 28 28	R 3 2 1 4 8 6 10 8 5 7 8 6 10 3 6 5 8 6 13 4 4 8 3 3 4 2 1 8 9	Louisiana State North Dakota State Texas A&M Southeast Missouri State Houston Iowa Northern Iowa Mississippi State Grand Valley State ColLEGE North Texas Colorado Alabama Washington Temple Iowa Stanford Louisiana Tech Temple Northern Arizona Texas Illinois State Virginia Tech Southern California Tennessee State Tennessee State	Ventress, LA Orlando, FL Houston, TX Marion, IL Tyler, TX Iola, WI Waynesville, MO Pahokee, FL Atlanta, GA West Bloomfield, MI HOMETOWN Whitehouse, TX Colton, CA Woodbury, NJ Oakland, CA Oxon HIII, MD New Castle, PA Folsom, CA Houma, LA Frederick, MD Ontario, CA Dallas, TX Wichita, KS Suffolk, VA Long Beach, CA Miami, FL College Park, GA Abbeville, LA	01120 FA 18 FA 19 FA 19 D2 17 FA 20 FA 20 FA 20 D5 16 HOW ACO D1 11 D4a 18 TR (LAR) 19 D4a 18 TR (LAR) 19 D4a 18 TR (LAR) 19 D4a 18 TR 20 FA 20 FA 20 FA 20 FA 20 FA 20 FA 10 FA 20 FA 20 FA 19 FA 20 FA 20 FA 20 FA 19 FA 20 FA 20
 48 Patrick Queen 49 Chris Board 50 Otaro Alaka (IR) 51 Aaron Adeve (PS) 54 Tyus Bowser 57 Kristian Welch 58 LJ. Fort 90 Pernell McPhee 97 Chauncey Rivers (PS) 99 Matthew Judon 100 NAME 10 Natte Brooks (PS) 2 Jammy Smith 23 Anthony Averett 24 Marcus Peters 25 Tavon Young (IR) 26 Geno Stone (R/C19) 28 Jordan Richards 29 Tamon Williams 30 Nate Hairston (PS) 31 Khalil Dorsey (IR) 32 DeShon Elliott 33 Davonta Harristi 36 Chuck Clark 37 Imam Marshall (IR) 38 Terrell Books (R/C19) 39 Nigel Warrior (PS) 41 Anthony Levine Sr. 44 Marcin Humphrey	ILB ILB ILB OLB ILB ILB OLB OLB OLB OLB OLB CB CB CB CB CB CB CB CB CB CB CB CB CB	6-0 6-2 6-3 6-3 6-3 6-3 6-2 6-3 8-2 6-3 8-3 8-1 5-11 5-11 5-11 5-11 5-11 5-11 5-11	232 237 239 250 242 240 269 262 261 192 210 184 197 185 207 215 191 185 181 210 200 205 210 181 210 200 205 210 182 197 197	21 25 24 27 25 22 30 31 23 23 26 24 24 26 24 22 26 27 26 21 27 26 21 27 26 21 27 26 21 27 26 22 23 37 26 22 23 25 25 23 22 33 22 23 23 24 24 22 23 23 24 24 22 25 22 23 23 24 22 23 24 24 24 27 25 22 22 23 23 24 22 23 23 24 24 23 23 23 24 23 23 23 23 26 22 23 26 22 23 26 22 26 26 22 26 26 27 27 26 27 27 26 27 27 26 27 27 27 27 27 27 27 27 27 27 27 27 27	R 3 2 1 4 R 6 10 R 5 5 VE BACKS (19) EXP. 1 10 3 6 5 R 6 13 3 4 8 3 3 4 2 1 R 3 3 4 2 1 R 9 4	Louisiana State North Dakota State Texas A&M Southeast Missouri State Houston Iowa Northern Iowa Mississippi State Grand Valley State Colorado Colorado Alabama Washington Temple Iowa Stanford Louisiana Tech Temple Northern Arizona Texas Illinois State Virginia Tech Southern California Tennessee State Tennessee Tennessee State Alabama	Ventress, LA Orlando, FL Houston, TX Marion, IL Tyler, TX Iola, WI Waynesville, MO Pahokee, FL Atlanta, GA West Bloomfield, MI HOMETOWN Whitehouse, TX Colton, GA Woodbury, NJ Oakland, CA Oxon Hill, MD New Castle, PA Folsom, CA Houma, LA Frederick, MD Ontario, CA Dallas, TX Wichita, KS Suffolk, VA Long Beach, CA Miami, FL College Park, GA Abbeville, LA Hower, AL	0 11 20 FA 18 FA 19 FA 19 D2 17 FA 20 FA 20 FA 20 D5 16 HOW A20 D1 11 D4a 18 TR (LAR) 19 FA 20 D1 11 D4a 16 D7 20 FA 20 FA 20 FA 20 D4a 16 D7 20 FA 20
48 Patrick Queen 49 Chris Board 50 Otaro Alaka (IR) 51 Aaron Adeoye (PS) 54 Tyus Bowser 57 Kristian Welch 58 LJ. Fort 90 Pernell McPhee 97 Chauncey Rivers (PS) 99 Matthew Judon 70 Nate Brooks (PS) 23 Anthony Averett 24 Marcus Peters 25 Taron Young (IR) 26 Geno Stone (R/C19) 28 Jordan Richards 29 Tramon Williams 30 Nate Hairiston (PS) 31 Khaili Dorsey (IR) 20 DeShne Elliott 33 Davontae Harris 36 Chuck Clark 37 Iman Marshall (IR) 38 Prenel Bonds (K/C19) 39 Nigel Warrior (PS) 31 Anthony Levine Sr.	ILB ILB ILB ILB ILB ILB ILB ILB ILB OLB OLB OLB CB CB CB CB CB CB CB CB CB CB CB CB CB	6-0 6-2 6-3 6-3 6-3 6-3 6-2 6-3 6-2 6-3 6-2 6-3 7-11 6-0 5-9 5-11 5-11 5-11 5-11 6-0 5-9 6-1 5-11 5-11 5-1 5-11 5-11	232 237 239 250 242 240 232 269 262 261 192 210 184 197 185 207 215 191 185 181 210 200 205 210 182 197 207	21 25 24 27 25 22 30 31 23 28 DEFENSI AGE 24 32 26 27 26 27 26 21 27 26 21 27 26 21 27 26 21 27 26 21 27 26 21 27 26 21 27 26 21 27 26 21 27 26 27 26 27 27 26 27 27 26 27 27 26 27 27 28 27 28 28 28 28 28 28 28 28 28 28 28 28 28	R 3 2 1 4 R 6 10 R 5 5 VE BACKS (19) EXP. 1 1 3 6 5 R 6 13 4 8 3 3 4 2 1 R 9 4 4 7	Louisiana State North Dakota State Texas A&M Southeast Missouri State Houston Iowa Northern Iowa Mississippi State Grand Valley State ColLEGE North Texas Colorado Alabama Washington Temple Iowa Stanford Louisiana Tech Temple Northern Arizona Texas Illinois State Virginia Tech Southern California Tennessee State Tennessee State	Ventress, LA Orlando, FL Houston, TX Marion, IL Tyler, TX Iola, WI Waynesville, MO Pahokee, FL Atlanta, GA West Bloomfield, MI HOMETOWN Whitehouse, TX Colton, CA Woodbury, NJ Oakland, CA Oxon HIII, MD New Castle, PA Folsom, CA Houma, LA Frederick, MD Ontario, CA Dallas, TX Wichita, KS Suffolk, VA Long Beach, CA Miami, FL College Park, GA Abbeville, LA	01120 FA 18 FA 19 FA 19 D2 17 FA 20 FA 20 FA 20 D5 16 HOW ACO D1 11 D43 18 TR (LAR) 19 D43 18 TR (LAR) 19 D43 18 TR (LAR) 19 D43 18 TR 20 FA 20 FA 20 FA 20 FA 20 FA 20 FA 20 FA 20 FA 10 FA 20 FA 20 FA 20 FA 20 FA 19 FA 20 FA 20
 48 Patrick Queen 49 Chris Board 50 Otaro Alaka (IR) 51 Aaron Adeve (PS) 54 Tyus Bowser 57 Kristian Welch 58 LJ. Fort 90 Pernell McPhee 97 Chauncey Rivers (PS) 99 Matthew Judon 100 NAME 10 Natte Brooks (PS) 2 Jammy Smith 23 Anthony Averett 24 Marcus Peters 25 Tavon Young (IR) 26 Geno Stone (R/C19) 28 Jordan Richards 29 Tamon Williams 30 Nate Hairston (PS) 31 Khalil Dorsey (IR) 32 DeShon Elliott 33 Davonta Harristi 36 Chuck Clark 37 Imam Marshall (IR) 38 Terrell Books (R/C19) 39 Nigel Warrior (PS) 41 Anthony Levine Sr. 44 Marcin Humphrey	ILB ILB ILB ILB OLB OLB OLB OLB OLB OLB CB CB CB CB CB CB CB CB CB CB CB CB CB	60 62 63 63 63 63 63 62 63 62 63 62 63 62 511 60 59 5-11 5-11 5-11 5-11 60 59 6-1 5-11 61 5-11 60 6-1 5-8 6-1 5-11 60 6-1 5-11 60 6-1 5-11 60 6-1 5-11 60 6-1 5-11 60 6-1 5-11 60 6-1 5-11 60 6-1 5-11 60 6-1 5-11 60 6-1 6-1 6-1 6-1 6-1 6-1 6-1 6-2 6-2 6-2 6-2 6-2 6-2 6-2 6-2 6-2 6-2	232 237 239 250 242 240 232 269 262 261 192 210 184 197 215 191 185 181 210 205 210 181 210 205 210 182 191 185 181 210 205 210 182 210 205 210 210 205 210 212 210 205 210 212 217 217 207 197 207 197	21 25 24 27 25 22 30 31 23 28 DEFENSI AGE 24 32 26 27 26 27 26 21 27 26 21 27 26 21 27 26 21 27 26 21 27 26 21 27 26 21 27 26 21 27 26 21 27 26 27 26 27 27 26 27 27 26 27 27 26 27 27 28 27 28 28 28 28 28 28 28 28 28 28 28 28 28	R 3 2 1 4 R 6 10 R 5 5 VE BACKS (19) EXP. 1 10 3 6 5 R 6 13 3 4 8 3 3 4 2 1 R 3 3 4 2 1 R 9 4	Louisiana State North Dakota State Texas A&M Southeast Missouri State Houston Iowa Northern Iowa Mississippi State Grand Valley State Colorado Colorado Alabama Washington Temple Iowa Stanford Louisiana Tech Temple Northern Arizona Texas Illinois State Virginia Tech Southern California Tennessee State Tennessee Tennessee State Alabama	Ventress, LA Orlando, FL Houston, TX Marion, IL Tyler, TX Iola, WI Waynesville, MO Pahokee, FL Atlanta, GA West Bloomfield, MI HOMETOWN Whitehouse, TX Colton, GA Woodbury, NJ Oakland, CA Oxon Hill, MD New Castle, PA Folsom, CA Houma, LA Frederick, MD Ontario, CA Dallas, TX Wichita, KS Suffolk, VA Long Beach, CA Miami, FL College Park, GA Abbeville, LA Hower, AL	0 11 20 FA 18 FA 19 FA 19 D2 17 FA 20 FA 20 FA 20 D5 16 HOW A20 D1 11 D4a 18 TR (LAR) 19 FA 20 D1 11 D4a 16 D7 20 FA 20 FA 20 FA 20 D4a 16 D7 20 FA 20
48 Patrick Queen 49 Chris Board 50 Otaro Alaka (IR) 51 Aaron Adeoye (PS) 54 Tyus Bowser 54 Tyus Bowser 57 Kristan Welch 58 LJ. Fort 90 Pernell McPhee 97 Chauncey Rivers (PS) 99 Matthew Judon Note Brooks (PS) 20 Jammy Smith 23 Anthony Averett 24 Marcus Peters 25 Tavon Young (IR) 26 Geno Stone (R/C19) 28 Jordan Richards 9 Tramon Williams 30 Nate Hairston (PS) 31 Khaill Dorsey (IR) 32 DeShon Elliott 33 Javontae Hairris 6 Chuck Clark 37 Iman Marshall (IR) 38 Terrell Bonds (R/C19) 99 Nigel Warto (PS) 41 Mathon Humphrey 47 Pier	ILB ILB ILB OLB OLB OLB OLB OLB OLB OLB OLB OLB CB CB CB CB CB CB CB CB CB CB CB CB CB	6-0 6-2 6-3 6-3 6-3 6-3 6-2 6-3 6-2 6-3 7-11 6-0 5-9 5-11 5-11 5-11 5-11 5-11 6-0 6-1 5-8 6-1 5-8 6-1 5-1 5-11 6-0 6-1 5-8 6-1 5-1 5-1 5-11 6-0 6-1 5-1 5-1 5-1 5-1 5-1 5-1 5-1 5-1 5-1 5	232 237 239 250 242 240 232 269 262 261 192 210 184 197 185 207 215 191 185 207 215 191 185 207 215 191 185 207 215 191 181 210 205 210 205 210 205 210 205 210 205 210 212 217 207 217 207 217 217 217 217 217 217 217 217 217 21	21 25 24 27 25 22 30 31 23 28 DEFENSI AGE 24 32 26 27 26 27 26 27 26 21 27 26 21 27 26 21 27 26 21 27 26 21 27 26 21 27 26 21 27 26 21 27 26 21 27 26 27 26 27 27 26 27 27 26 27 27 26 27 27 26 27 27 28 27 28 28 28 28 28 28 28 28 28 28 28 28 28	R 3 2 1 4 R 6 10 R 5 VE BACKS (19) EXP. 1 1 10 3 6 5 R 6 13 4 R 6 5 7 R 6 13 4 R 8 3 3 4 2 1 1 R 9 4 7 7 VVE LINE (10) 5 5 5	Louisiana State North Dakota State Texas A&M Southeast Missouri State Houston Iowa Northern Iowa Mississippi State Grand Valley State Colorado Alabama Washington Temple Iowa Stanford Louisiana Tech Temple Northern Arizona Texas Illinois State Virginia Tech Southern California Tennessee State Tennessee State Alabama Lindenwood	Ventress, LA Orlando, FL Houston, TX Marion, IL Tyler, TX Iola, WI Waynesville, MO Pahokee, FL Atlanta, GA West Bloomfield, MI HOMETOWN Whitehouse, TX Colton, CA Woodbury, NJ Oakland, CA Oxon Hill, MD New Castle, PA Folsom, CA Houma, LA Frederick, MD Ontario, CA Dallas, TX Wichita, KS Suffolk, VA Long Beach, CA Miami, FL College Park, GA Abbeville, LA Hoover, AL Port-au-Prince, Haiti	01120 FA 18 FA 19 FA 19 D2 17 FA 20 FA 19 UFA 20 D5 16 HOW ACQ. FA 20 D1 11 D4a 18 TR (LAR) 19 FA 20 FA 20 F
 48 Patrick Queen 49 Chris Board 50 Otaro Alaka (IR) 51 Aaron Adexye (PS) 54 Tyus Bowser 57 Kristian Welch 58 LJ. Fort 90 Pernell McPhee 97 Chauncey Rivers (PS) 99 Matthew Judon Note Brooks (PS) 20 Jimmy Smith 22 Jimmy Smith 23 Anthory Averett 24 Marcus Peters 25 Tavor Young (IR) 26 Geno Stone (R/C19) 28 Jordan Richards 29 Tramon Williams 30 Nate Hairston (PS) 31 Khalil Dorsey (IR) 20 DeShon Elliott 33 Davontae Harris 36 Chuck Clark 71 Iman Marshall (IR) 78 Terrell Bonds (R/C19) 39 Nigel Warrior (PS) 14 Anthon Levine Sr. 44 Marion Humphrey 47 Pierre Desir (PS) 	ILB ILB ILB ILB ILB ILB ILB ILB OLB OLB OLB OLB CB CB CB CB CB CB CB CB CB CB CB CB CB	60 62 63 63 63 63 63 62 63 62 63 62 63 71 60 59 5-11 5-11 5-11 5-11 5-11 5-11 5-11 5	232 237 239 250 242 240 232 269 262 261 192 210 184 197 185 181 185 191 185 181 210 200 205 210 182 197 207 215 191 185 181 210 200 205 210 210 205 210 212 210 207 215 315	21 25 24 27 25 22 30 31 23 28 DEFENSI 24 32 26 26 27 26 27 26 21 27 26 21 27 26 21 27 26 21 27 26 21 27 26 21 27 26 21 27 26 21 27 26 21 27 26 27 26 27 27 26 27 27 26 27 27 28 27 28 27 28 27 28 27 28 28 28 27 28 28 28 28 28 28 28 28 28 28 28 28 28	R 3 2 1 4 8 6 10 8 5 7 7 7 7 7 7 7 7 7 7 7 7 7 7 7 7 7 7	Louisiana State North Dakota State Texas A&M Southeast Missouri State Houston Iowa Northern Iowa Mississippi State Grand Valley State ColLEGE North Texas Colorado Alabama Washington Temple Iowa Stanford Louisiana Tech Temple Northern Arizona Texas Illinois State Virginia Tech Southere California Tennessee State Tennessee State Alabama Lindenwood ColLEGE Nather California	Ventress, LA Orlando, FL Houston, TX Marion, IL Tyler, TX Iola, WI Waynesville, MO Pahokee, FL Atlanta, GA West Bloomfield, MI HOMETOWN Whitehouse, TX Colton, CA Woodbury, NJ Oakland, CA Oxon HII, MD New Castle, PA Folsom, CA Houma, LA Frederick, MD Ontario, CA Dallas, TX Wichita, KS Suffolk, VA Long Beach, CA Miami, FL College Park, GA Abbeville, LA Hoover, AL Hoover, AL Hoover, AL Hoover, AL Ashburn, VA	0 1 20 FA 18 FA 19 FA 19 D2 17 FA 20 FA 20 FA 20 D5 16 HOW AC0 D1 11 D4a 18 TR (LAR) 19 D4a 18 D7 20 FA 20 F
48 Patrick Queen 49 Chris Board 50 Otaro Alaka (IR) 51 Aaron Adeoye (PS) 54 Tyus Bowser 57 Kristian Welch 58 L.J. Fort 90 Pernell McPhee 97 Chauncey Rivers (PS) 98 Matthew Judon 100 NAME 12 Jimmy Smith 23 Anthony Averett 24 Marcus Peters 25 Tavon Young (IR) 26 Geno Stone (R/C19) 28 Jordan Richards 29 Tramon Williams 30 Nate Hariston (PS) 31 Khail Dorsey (IR) 29 Deshon Elliott 33 Davontae Harris 31 Calark 32 Deshon Kilk 33 Davontae Strate 34 Tarthong Levine Sr. 34 Marion Humphrey 34 Marion Lumphrey <tr td=""> Pierre Desir (PS)</tr>	ILB ILB ILB OLB OLB OLB OLB OLB OLB OLB OLB OLB CB CB CB CB CB CB CB CB CB CB CB CB CB	6-0 6-2 6-3 6-3 6-3 6-3 6-2 6-3 6-2 6-3 7-11 6-0 6-2 5-11 5-11 5-11 5-11 5-11 5-11 5-11 5-	232 237 239 250 242 240 232 269 262 261 192 192 210 184 197 185 207 215 191 185 207 215 191 185 207 215 191 185 207 205 210 205 210 205 210 182 197 197 197 197 207 197 192 205 210 205 210 212 212 212 212 212 212 212 212 212	21 25 24 27 25 22 30 31 23 28 DEFENSI AGE 24 32 26 27 37 26 27 26 21 27 37 26 27 27 26 21 27 27 26 21 27 27 26 21 27 27 26 21 27 26 21 27 26 27 27 26 27 27 26 27 27 26 27 27 26 27 27 26 27 27 26 27 27 26 27 27 26 27 27 26 27 27 27 27 26 27 27 27 27 27 28 27 27 28 27 27 28 28 28 29 29 20 20 20 20 20 20 20 20 20 20 20 20 20	R 3 2 1 4 R 6 10 R 5 5 VE BACKS (19) EXP. 1 1 3 3 6 5 R 6 13 3 4 8 6 13 3 4 8 7 7 7 VE LINE (10) EXP. 5 R 7 7	Louisiana State North Dakota State Texas A&M Southeast Missouri State Houston Iowa Northern Iowa Mississippi State Grand Valley State Colorado Colorado Colorado Alabama Washington Temple Iowa Stanford Louisiana Tech Temple Iowa Stanford Louisiana Tech Temple Iowa Staford Louisiana Tech Temple Staford Louisiana Tech Southern California Tennessee State Tennessee State Tennessee State Tennessea State Tennessee State Tennessea State State State State State	Ventress, LA Orlando, FL Houston, TX Marion, IL Tyler, TX Iola, WI Waynesville, MO Pahokee, FL Atlanta, GA West Bioomfield, MI HOMETOWN Whitehouse, TX Cotton, CA Woodbury, NJ Oakland, CA Oxon Hill, MD New Castle, PA Folsom, CA Houma, LA Frederick, MD Ontario, CA Doan Hill, MD New Castle, PA Folsom, CA Houma, LA Frederick, MD Ontario, CA Dallas, TX Wichita, KS Suffok, VA Long Beach, CA Miami, FL College Park, GA Abbeville, LA Hower, AL Port-au-Prince, Haiti	0 11 20 FA 18 FA 19 FA 19 D2 17 FA 20 FA 20 FA 20 D5 16 HOW ACO D1 11 D4a 18 TR (LAR) 19 D4a 16 D7 20 FA 20 FA 20 D4a 16 D7 20 FA 20 D6a 18 FA 20 FA
 48 Patrick Queen 49 Chris Board 50 Otaro Alaka (IR) 51 Aaron Adexye (PS) 54 Tyus Bowser 57 Kristian Welch 58 LJ. Fort 90 Pernell McPhee 97 Chauncey Rivers (PS) 99 Matthew Judon Note Brooks (PS) 20 Jimmy Smith 22 Jimmy Smith 23 Anthory Averett 24 Marcus Peters 25 Tavor Young (IR) 26 Geno Stone (R/C19) 28 Jordan Richards 29 Tramon Williams 30 Nate Hairston (PS) 31 Khalil Dorsey (IR) 20 DeShon Elliott 33 Davontae Harris 36 Chuck Clark 71 Iman Marshall (IR) 78 Terrell Bonds (R/C19) 39 Nigel Warrior (PS) 14 Anthon Levine Sr. 44 Marion Humphrey 47 Pierre Desir (PS) 	ILB ILB ILB ILB ILB ILB ILB ILB OLB OLB OLB OLB CB CB CB CB CB CB CB CB CB CB CB CB CB	60 62 63 63 63 63 63 62 63 62 63 62 63 71 60 59 5-11 5-11 5-11 5-11 5-11 5-11 5-11 5	232 237 239 250 242 240 232 269 262 261 192 210 184 197 185 181 185 191 185 181 210 200 205 210 182 197 207 215 191 185 181 210 200 205 210 210 205 210 212 210 207 215 315	21 25 24 27 25 22 30 31 23 28 DEFENSI 24 32 26 26 27 26 27 26 21 27 26 21 27 26 21 27 26 21 27 26 21 27 26 21 27 26 21 27 26 21 27 26 21 27 26 27 26 27 27 26 27 27 26 27 27 28 27 28 27 28 27 28 27 28 28 28 27 28 28 28 28 28 28 28 28 28 28 28 28 28	R 3 2 1 4 8 6 10 8 5 7 7 7 7 7 7 7 7 7 7 7 7 7 7 7 7 7 7	Louisiana State North Dakota State Texas A&M Southeast Missouri State Houston Iowa Northern Iowa Mississippi State Grand Valley State ColLEGE North Texas Colorado Alabama Washington Temple Iowa Stanford Louisiana Tech Temple Northern Arizona Texas Illinois State Virginia Tech Southere California Tennessee State Tennessee State Alabama Lindenwood ColLEGE Nather California	Ventress, LA Orlando, FL Houston, TX Marion, IL Tyler, TX Iola, WI Waynesville, MO Pahokee, FL Atlanta, GA West Bioomfield, MI HOMETOWN Whitehouse, TX Colton, CA Woodbury, NJ Oakland, CA Oxon HII, MD New Castle, PA Folsom, CA Houma, LA Frederick, MD Ontario, CA Dallas, TX Wichita, KS Suffolk, VA Long Beach, CA Miami, FL College Park, GA Abbeville, LA Hoover, AL Portaeu-Pince, Haiti	0 1 20 FA 18 FA 19 FA 19 D2 17 FA 20 FA 20 FA 20 FA 20 D5 16 HOW ACO. FA 20 D1 11 D4a 18 TR (LAR) 19 D4a 16 D7 20 FA 20 FA 20 D6 18 FA 20 FA 20
48 Patrick Queen 49 Chris Board 50 Otaro Alaka (IR) 51 Aaron Adeoye (PS) 54 Tyus Bowser 7 Kristian Welch 58 J. Fort 90 Pernell McPhee 97 Chauncey Rivers (PS) 99 Matthew Judon Notate Brooks (PS) 20 Jammy Smith 23 Anthony Averett 24 Marcus Peters 25 Tavno Young (IR) 26 Geno Stone (R/C19) 28 Jordan Richards 29 Tarus Voung (IR) 20 Jamson Williams 30 Nate Hairston (PS) 31 Khalil Dorsey (IR) 32 DeShon Elliott 33 Davontae Hairris 36 Chuck Clark 37 Iman Marshall (IR) 38 Terrell Bonds (I/C19) 39 Nigel Ward 40 Marion Humphrey 47 Pi	ILB ILB ILB ILB ILB ILB ILB ILB ILB ILB	60 62 63 66 63 63 62 63 62 63 62 63 62 5-11 60 62 5-11 5-11 5-11 5-11 5-11 5-11 5-11 5-1	232 237 239 250 242 240 232 269 262 261 192 192 210 184 197 185 207 215 191 185 207 215 191 185 207 215 191 185 207 215 191 185 207 215 191 185 207 215 191 185 207 215 191 185 207 215 191 287 315 350 246 300 300	21 25 24 27 25 22 30 31 23 28 DEFENSI AGE 24 32 26 27 26 27 26 21 27 26 27 26 27 26 27 27 26 21 27 26 21 27 26 21 27 26 21 27 26 21 27 26 21 27 26 21 27 26 21 27 26 21 27 26 21 27 26 21 27 26 27 26 27 27 26 27 26 27 26 27 26 27 27 27 26 27 27 27 26 27 27 27 26 27 27 27 27 27 27 27 27 27 27 27 27 27	R 3 2 1 4 R 6 10 R 5 5 R 1 10 3 6 5 R 6 13 4 R 3 3 4 2 1 1 R 9 4 2 1 1 R 9 4 7 7 5 R 7 5 R 7 5 R 1 3	Louisiana State North Dakota State Texas A&M Southeast Missouri State Houston Iowa Northern Iowa Mississippi State Grand Valley State ColLECE North Texas Colorado Alabama Washington Temple Iowa Stanford Louisiana Tech Temple Northern Arizona Texas Illinois State Virginia Tech Southern California Tennessee State Tennessee State Alabama Lindenwood	Ventress, LA Orlando, FL Houston, TX Marion, IL Tyler, TX Iola, WI Waynesville, MO Pahokee, FL Atlanta, GA West Bioomfield, MI HOMETOWN Whitehouse, TX Cotton, CA Woodbury, NJ Oakland, CA Oxon Hill, MD New Castle, PA Folsom, CA Houma, LA Frederick, MD Ontario, CA Doan Hill, MD New Castle, PA Folsom, CA Houma, LA Frederick, MD Ontario, CA Dallas, TX Wichita, KS Suffok, VA Long Beach, CA Miami, FL College Park, GA Abbeville, LA Hower, AL Port-au-Prince, Haiti	b 1 20 FA 18 FA 19 FA 19 D 217 FA 20 FA 20 FA 20 D 17 FA 20 D 17 FA 20 D 17 FA 20 D 111 D 43 FA 20 D 111 D 43 FA 19 FA 20 FA 7
48 Patrick Queen 49 Chris Board 50 Otaro Alaka (IR) 51 Aaron Adexye (PS) 54 Tyus Bowser 7 Kristian Welch 58 J. Fort 90 Pernell McPhee 97 Chauncey Rivers (PS) 99 Matthew Judon Notate Brooks (PS) 29 Jammy Smith 23 Anthony Averett 24 Marcus Peters 25 Tavon Young (IR) 26 Geno Stone (R/C19) 27 Jrams Mulliams 30 Nate Hairston (PS) 31 Khalil Dorsey (IR) 32 DeShon Elliott 33 Davontae Hairris 36 Chuck Clark 37 Iman Marshall (IR) 38 Terrell Bonds (I/C19) 39 Nigel Ward 64 Aarton Humphrey 37 Piere Desir (PS) 31 Mather Marin 39 Aarton	ILB ILB ILB ILB ILB ILB ILB ILB ILB ILB	60 62 63 63 63 63 60 63 62 63 62 63 62 511 60 62 511 511 511 511 511 60 59 5-11 5-11 60 59 5-11 5-11 60 61 5-1 5-11 60 6-1 5-1 5-11 60 6-1 5-1 5-11 60 6-1 5-1 5-11 60 6-1 5-1 5-11 60 6-1 5-1 5-11 60 6-1 5-1 5-11 60 6-1 5-1 5-11 60 6-1 6-1 6-1 6-1 6-1 6-1 6-1 6-1 6-1 6-1	232 237 239 250 242 240 232 269 262 261 192 192 192 193 185 207 215 191 185 207 215 191 185 191 185 181 210 200 205 210 182 205 210 182 197 207 197 197 207 197 192 207 315 350 246 300 300 302	21 25 24 27 25 22 30 31 23 28 0 0 0 0 0 0 0 0 0 0 0 0 0 0 0 0 0 0	R 3 2 1 4 8 6 5 7 8 7 7 5 8 7 7 5 8 7 7 5 8 7 7 5 8 7 7 5 8 7 7 5 8 7 7 5 8 8 7 7 5 8 8 7 7 5 8 8 7 7 5 8 8 7 7 5 8 8 8 7 7 7 7	Louisiana State North Dakota State Texas A&M Southeast Missouri State Houston Iowa Northern Iowa Mississippi State Grand Valley State ColLEGE North Texas Colorado Alabama Washington Temple Iowa Stanford Louisiana Tech Temple Northern Arizona Texas Illinois State Virginia Tech Southern California Tennessee State Alabama Lindenwood CoLLEGE Illinois North Carolina Louisiana Tech Maryland Texas A&M Miami (Fila.)	Ventress, LA Orlando, FL Houston, TX Marion, IL Tyler, TX Iola, WI Waynesville, MO Pahokee, FL Atlanta, GA West Bioomfield, MI HOMETOWN Whitehouse, TX Colton, CA Woodbury, NJ Oakland, CA Oxon Hill, MD New Castle, PA Folsom, CA Houma, LA Frederick, MD Ontario, CA Dallas, TX Wichita, KS Suffolk, VA Long Beach, CA Miami, FL College Park, GA Abbeville, LA Hoover, AL Portau-Prince, Haiti Hoover, AL Portau-Prince, Haiti Hometown Philadelphia, PA Ashburn, VA Neville, LA Bowie, MD McKinney, TX Denver, CO Pehlam, AL	b) 1 20 FA 18 FA 19 FA 19 D2 17 FA 20 FA 20 FA 20 D5 16 HOW ACQ. FA 20 D1 11 D4a 18 TR (LAR) 19 D4a 16 O7 20 FA 20
48 Patrick Queen 49 Chris Board 50 Otaro Alaka (R) 51 Aaron Adeoye (PS) 54 Tyus Bowser 57 Kristian Welch 58 LJ. Fort 90 Pernell McPhee 97 Matthew Judon 100 NAME 117 Nate Brooks (PS) 2 Jarmy Smith 23 Anthony Averett 24 Marcus Peters 25 Tavon Young (IR) 26 Geno Stone (R/C19) 28 Jordan Richards 29 Tramon Williams 30 Nate Hariston (PS) 31 Khali Dorsey (IR) 32 DeShon Elliott 33 Davonta Haristal<(IR)	ILB ILB ILB OLB OLB OLB OLB OLB OLB OLB OLB OLB O	6-0 6-2 6-3 6-3 6-3 6-3 6-2 6-3 8-2 6-3 8-2 6-3 8-1 5-11 5-11 5-11 5-11 5-11 5-11 5-11	232 237 239 250 242 240 232 269 262 261 192 192 210 184 197 185 207 215 191 185 207 215 191 185 207 215 191 185 207 215 191 185 207 215 191 185 207 215 191 185 207 215 215 191 185 207 215 215 191 185 207 215 215 216 242 242 269 262 269 262 261 210 210 200 205 215 215 216 216 216 216 216 216 216 216 216 216	21 25 24 27 25 22 30 31 23 23 26 24 24 26 27 26 27 26 27 26 27 26 27 26 27 26 27 26 27 26 27 26 27 26 27 26 27 26 23 37 25 23 25 23 23 25 25 23 24 20 26 23 25 25 23 23 24 24 24 26 26 27 27 26 27 27 26 27 27 26 27 27 26 27 27 27 27 27 27 27 27 27 27 27 27 27	R 3 2 1 4 8 6 10 8 5 5 7 1 10 3 6 5 8 8 6 13 3 4 6 13 4 8 3 3 4 2 1 1 8 9 9 4 7 7 5 8 7 5 8 7 5 8 7 7 5 8 8 9 9	Louisiana State North Dakota State Texas A&M Southeast Missouri State Houston Iowa Northern Iowa Mississippi State Grand Valley State Colorado Colorado Alabama Washington Temple Iowa Stanford Louisiana Tech Temple Iowa Staford Louisiana Tech Temple Iowa Staford Louisiana Tech Temple Iowa Staford Louisiana State Virginia Tech Southern California Tennessee State Tennessee State Tennessee State Alabama Lindenwood ColLEGE Illinois North Carolina Louisiana Tech Maryland Texas A&M Miami (Fila.) Mississippi State Cincinnati	Ventress, LA Orlando, FL Houston, TX Marion, IL Tyler, TX Iola, WI Waynesville, MO Pahokee, FL Atlanta, GA West Bloomfield, MI HOMETOWN Whitehouse, TX Colton, GA Woodbury, NJ Oakland, CA Oxon Hill, MD New Castle, PA Folsom, CA Houma, LA Frederick, MD Ontario, CA Dallas, TX Wichita, KS Suffolk, VA Long Beach, CA Miami, FL College Park, GA Abbeville, LA Hoover, AL Port-su-Prince, Haiti HOMETOWN Philadelphia, PA Ashburn, VA Neville, LA Bowie, MD McKinney, TX Derver, CO Pelham, AL East Liverpool, OH	 D1 20 FA 18 FA 19 FA 19 D2 17 FA 20 FA 19 UFA 20 FA 20 FA 20 D5 16 HOW ACO. D1 11 D4a 16 D7 20 FA 21 D1 17 FA 20 FA 19 FA 19 FA 19 FA 19 FA 20 FA 19 FA 20 <l< td=""></l<>
48 Patrick Queen 49 Chris Board 50 Otaro Alaka (IR) 51 Aaron Adexye (PS) 54 Tyus Bowser 7 Kristian Welch 58 J. Fort 90 Pernell McPhee 97 Chauncey Rivers (PS) 99 Matthew Judon Notate Brooks (PS) 29 Jammy Smith 23 Anthony Averett 24 Marcus Peters 25 Tavon Young (IR) 26 Geno Stone (R/C19) 27 Jrams Mulliams 30 Nate Hairston (PS) 31 Khalil Dorsey (IR) 32 DeShon Elliott 33 Davontae Hairris 36 Chuck Clark 37 Iman Marshall (IR) 38 Terrell Bonds (I/C19) 39 Nigel Ward 64 Aarton Humphrey 37 Piere Desir (PS) 31 Mather Marin 39 Aarton	ILB ILB ILB ILB ILB ILB ILB ILB ILB ILB	60 62 63 63 63 63 60 63 62 63 62 63 62 511 60 62 511 511 511 511 511 60 59 5-11 5-11 60 59 5-11 5-11 60 61 5-1 5-11 60 6-1 5-1 5-11 60 6-1 5-1 5-11 60 6-1 5-1 5-11 60 6-1 5-1 5-11 60 6-1 5-1 5-11 60 6-1 5-1 5-11 60 6-1 5-1 5-11 60 6-1 6-1 6-1 6-1 6-1 6-1 6-1 6-1 6-1 6-1	232 237 239 250 242 240 232 269 262 261 192 192 192 193 185 207 215 191 185 207 215 191 185 191 185 181 210 200 205 210 182 205 210 182 197 207 197 197 207 197 192 207 315 350 246 300 300 302	21 25 24 27 25 22 30 31 23 28 0 0 0 0 0 0 0 0 0 0 0 0 0 0 0 0 0 0	R 3 2 1 4 8 6 5 7 8 7 7 5 8 7 7 5 8 7 7 5 8 7 7 5 8 7 7 5 8 7 7 5 8 8 7 7 5 8 8 7 7 5 8 8 7 7 5 8 8 7 7 5 8 8 8 7 7 7 5 8 8 7 7 7 7	Louisiana State North Dakota State Texas A&M Southeast Missouri State Houston Iowa Northern Iowa Mississippi State Grand Valley State ColLEGE North Texas Colorado Alabama Washington Temple Iowa Stanford Louisiana Tech Temple Northern Arizona Texas Illinois State Virginia Tech Southern California Tennessee State Alabama Lindenwood CoLLEGE Illinois North Carolina Louisiana Tech Maryland Texas A&M Miami (Fila.)	Ventress, LA Orlando, FL Houston, TX Marion, IL Tyler, TX Iola, WI Waynesville, MO Pahokee, FL Atlanta, GA West Bioomfield, MI HOMETOWN Whitehouse, TX Colton, CA Woodbury, NJ Oakland, CA Oxon Hill, MD New Castle, PA Folsom, CA Houma, LA Frederick, MD Ontario, CA Dallas, TX Wichita, KS Suffolk, VA Long Beach, CA Miami, FL College Park, GA Abbeville, LA Hoover, AL Portau-Prince, Haiti Hoover, AL Portau-Prince, Haiti Hometown Philadelphia, PA Ashburn, VA Neville, LA Bowie, MD McKinney, TX Denver, CO Pehlam, AL	01120 FA 18 FA 19 FA 19 D2 17 FA 20 FA 20 FA 20 D5 16 HOW ACQ FA 20 D1 11 D4a 18 TR (LAR) 19 D4a 16 D7 20 FA
48 Patrick Queen 49 Chris Board 50 Otaro Alaka (IR) 51 Aaron Adeve (PS) 54 Tyus Bowser 57 Kristian Welch 58 L.J. Fort 90 Pernell McPhee 97 Chauncey Rivers (PS) 98 Matthew Judon 100 NAME 12 Jammy Smith 23 Anthony Averett 24 Marcus Peters 25 Tavon Young (IR) 26 Geno Stone (R/C19) 28 Jordan Richards 29 Tramon Williams 30 Nate Hariston (PS) 31 Khail Dorsey (IR) 29 Deshon Elliott 33 Davontae Harris 36 Chuck Clark 31 Taveri Boads (I/C19) 32 Harion Humphrey 34 Marton Humphrey 37 Pierre Desir (PS) 34 Marton Humphrey 37 Jaust	ILB ILB ILB ILB OLB OLB OLB OLB OLB OLB OLB OLB OLB CB CB CB CB CB CB CB CB CB CB CB CB CB	60 62 63 63 63 63 60 63 62 63 62 63 62 53 511 60 59 5-11 5-11 5-11 60 59 5-11 5-11 60 61 5-11 5-11 60 61 5-1 5-11 60 61 5-1 5-11 60 61 5-1 5-11 60 61 5-1 5-1 5-11 60 61 5-1 5-1 60 61 5-1 5-1 60 61 5-1 5-1 60 61 5-1 60 61 5-1 60 62 63 65 65 65 65 65 65 65 65 65 65 65 65 65	232 237 239 250 242 240 232 269 262 261 192 192 210 184 197 215 191 185 207 215 191 185 207 215 191 185 207 215 191 185 207 215 191 185 207 215 191 192 205 210 205 215 210 205 215 210 205 215 210 205 215 210 205 215 210 205 215 210 205 207 205 210 205 210 205 210 205 210 205 210 205 207 205 210 205 205	21 25 24 27 25 22 30 31 23 28 0 0 0 0 0 0 0 0 0 0 0 0 0 0 0 0 0 0	R 3 2 1 4 R 6 10 R 5 S R 1 10 3 6 5 S R 6 13 4 R 6 5 S R 6 13 4 R 8 3 3 4 2 1 1 R 9 9 4 7 7 5 S R 7 5 5 R 7 5 5 8 7 7 5 8 8 8 8 8 8 9 8 8 8 7 9 8 8 8 8 9 8 8 8 8	Louisiana State North Dakota State Texas A&M Southeast Missouri State Houston Iowa Northern Iowa Mississippi State Grand Valley State Colorado Colorado Colorado Alabama Washington Temple Iowa Stanford Louisiana Tech Temple Iowa Stanford Louisiana Tech Temple Northern Arizona Texas Illinois State Virginia Tech Southern California Tennessee State Tennessee State Coluce Illinois North Carolina Louisiana Tech Maryland Texas A&M Miami (Fla.) Mississippi State Cincinnati Texas Tech Missouri Southern St.	Ventress, LA Orlando, FL Houston, TX Marion, IL Tyler, TX Iola, WI Waynesville, MO Pahokee, FL Atlanta, GA West Bloomfield, MI HOMETOWN Whitehouse, TX Colton, CA Woodbury, NJ Oakland, CA Oxon Hill, MD New Castle, PA Folsom, CA Houma, LA Frederick, MD Ontario, CA Dallas, TX Wichita, KS Suffolk, VA Long Beach, CA Miami, FL College Park, GA Abbeville, LA Hoover, AL Port-au-Prince, Haiti HOMETOWN Philadelphia, PA Ashburn, VA Neville, LA Bowie, MD McKinney, TX Denver, CO Pelham, AL East Liveppool, OH Longview, TX	 D1 20 FA 18 FA 19 FA 19 D2 17 FA 20 FA 20 FA 20 FA 20 FA 20 D5 16 HOW ACQ FA 20 D1 11 D4a 18 TR (LAR) 19 D4a 16 D7 20 FA 21 FA 21 FA 21 FA 20 FA 19 FA 20 FA 20
48 Patrick Queen 49 Chris Board 50 Otaro Alaka (IR) 51 Aaron Adeve (PS) 54 Tyus Bowser 57 Kristian Welch 58 LJ. Fort 90 Pernell McPhee 97 Chauncey Rivers (PS) 99 Matthew Judon 100 NAME 120 Jammy Smith 23 Anthony Averett 24 Marcus Peters 25 Tavn Oroug (IR) 26 Geno Stone (R/C19) 28 Jordan Richards 29 Tarmon Williams 30 Nate Hairston (PS) 31 Shail Dorsey (IR) 32 DeShon Elliott 33 Davontae Hairsis 36 Chuck Clark 37 Inam Marshall (IR) 38 Terrell Bonds (R/C19) 39 Nigel Waritor (PS) 44 Maron Humphrey 47 Pierre Desir (PS) 10 <td< td=""><td>ILB ILB ILB ILB ILB ILB ILB ILB ILB ILB</td><td>60 62 63 63 63 63 62 63 62 63 62 63 62 5-11 60 62 5-11 5-11 5-11 5-11 5-11 5-11 5-11 5-1</td><td>232 237 239 250 242 240 232 269 262 261 192 192 210 184 197 185 207 215 191 185 207 215 191 185 207 215 191 185 207 215 191 185 207 215 191 185 207 215 191 185 207 215 191 185 207 215 210 205 207 205 210 205 207 207 205 207 207 205 207 207 207 207 207 207 207 207 207 207</td><td>21 25 24 27 25 22 30 31 23 28 DEFENSI AGE 24 32 26 27 27 26 27 27 26 27 27 26 27 27 26 27 27 26 27 27 26 27 27 26 27 27 26 27 27 26 27 27 26 27 27 26 27 27 26 27 27 26 27 27 26 27 27 27 26 27 27 26 27 27 26 27 27 27 26 27 27 27 27 27 26 27 27 27 27 27 27 27 27 27 27 27 27 27</td><td>R 3 2 1 4 R 6 10 R 5 F P EXP. 1 10 3 6 5 R 6 13 4 R 6 13 4 R 8 3 3 4 2 1 1 R 9 4 7 7 5 R 7 5 R 7 5 R 7 5 R 7 5 8 R 1 1 8 9 8 8 8 8 8 8 8 8 8 8 8 8 8 8 8 9 8</td><td>Louisiana State North Dakota State Texas A&M Southeast Missouri State Houston Iowa Northern Iowa Mississippi State Grand Valley State Colorado Colorado Alabama Washington Temple Iowa Stanford Louisiana Tech Temple Iowa Stanford Louisiana Tech Temple Northern Arizona Texas Illinois State Virginia Tech Southern California Tennessee State Alabama Lindenwood COLLECE Illinois North Carolina Louisiana Tech Maryland Texas A&M Mismi (FLa.) Mississippi State Cininati Texas Tech Missouri Southern St.</td><td>Ventress, LA Orlando, FL Houston, TX Marion, IL Tyler, TX Iola, WI Waynesville, MO Pahokee, FL Atlanta, GA West Bioomfield, MI HOMETOWN Whitehouse, TX Colton, CA Woodbury, NJ Oakland, CA Oxon Hill, MD New Castle, PA Folsom, CA Houma, LA Frederick, MD Ontario, CA Dallas, TX Wichita, KS Suffolk, VA Long Beach, CA Miami, FL College Park, GA Abbeville, LA Boer, AL Port-au-Prince, Haiti HOMETOWN Philadelphia, PA Ashburn, VA Neville, LA Bowie, MD McKinney, TX Beiney, CO Pelham, AL East Liveppool, OH Longview, TX Kirkwood, MO</td><td> D1 20 FA 18 FA 19 FA 19 D2 17 FA 20 FA 20 FA 20 FA 20 D5 16 HOW ACQ, FA 20 D17 D17 D44 16 D7 20 D11 D44 16 D7 20 FA 21 FA 20 FA 20 FA 21 FA 21 FA 20 FA 21 FA 21 FA 21 FA 21 FA 20 FA 19 FA 20 FA 19 FA 20 FA 19 FA 20 EX 20 UKA (Den,) 20 D5 20 D3 13 HOW ACQ</td></td<>	ILB ILB ILB ILB ILB ILB ILB ILB ILB ILB	60 62 63 63 63 63 62 63 62 63 62 63 62 5-11 60 62 5-11 5-11 5-11 5-11 5-11 5-11 5-11 5-1	232 237 239 250 242 240 232 269 262 261 192 192 210 184 197 185 207 215 191 185 207 215 191 185 207 215 191 185 207 215 191 185 207 215 191 185 207 215 191 185 207 215 191 185 207 215 210 205 207 205 210 205 207 207 205 207 207 205 207 207 207 207 207 207 207 207 207 207	21 25 24 27 25 22 30 31 23 28 DEFENSI AGE 24 32 26 27 27 26 27 27 26 27 27 26 27 27 26 27 27 26 27 27 26 27 27 26 27 27 26 27 27 26 27 27 26 27 27 26 27 27 26 27 27 26 27 27 26 27 27 27 26 27 27 26 27 27 26 27 27 27 26 27 27 27 27 27 26 27 27 27 27 27 27 27 27 27 27 27 27 27	R 3 2 1 4 R 6 10 R 5 F P EXP. 1 10 3 6 5 R 6 13 4 R 6 13 4 R 8 3 3 4 2 1 1 R 9 4 7 7 5 R 7 5 R 7 5 R 7 5 R 7 5 8 R 1 1 8 9 8 8 8 8 8 8 8 8 8 8 8 8 8 8 8 9 8	Louisiana State North Dakota State Texas A&M Southeast Missouri State Houston Iowa Northern Iowa Mississippi State Grand Valley State Colorado Colorado Alabama Washington Temple Iowa Stanford Louisiana Tech Temple Iowa Stanford Louisiana Tech Temple Northern Arizona Texas Illinois State Virginia Tech Southern California Tennessee State Alabama Lindenwood COLLECE Illinois North Carolina Louisiana Tech Maryland Texas A&M Mismi (FLa.) Mississippi State Cininati Texas Tech Missouri Southern St.	Ventress, LA Orlando, FL Houston, TX Marion, IL Tyler, TX Iola, WI Waynesville, MO Pahokee, FL Atlanta, GA West Bioomfield, MI HOMETOWN Whitehouse, TX Colton, CA Woodbury, NJ Oakland, CA Oxon Hill, MD New Castle, PA Folsom, CA Houma, LA Frederick, MD Ontario, CA Dallas, TX Wichita, KS Suffolk, VA Long Beach, CA Miami, FL College Park, GA Abbeville, LA Boer, AL Port-au-Prince, Haiti HOMETOWN Philadelphia, PA Ashburn, VA Neville, LA Bowie, MD McKinney, TX Beiney, CO Pelham, AL East Liveppool, OH Longview, TX Kirkwood, MO	 D1 20 FA 18 FA 19 FA 19 D2 17 FA 20 FA 20 FA 20 FA 20 D5 16 HOW ACQ, FA 20 D17 D17 D44 16 D7 20 D11 D44 16 D7 20 FA 21 FA 20 FA 20 FA 21 FA 21 FA 20 FA 21 FA 21 FA 21 FA 21 FA 20 FA 19 FA 20 FA 19 FA 20 FA 19 FA 20 EX 20 UKA (Den,) 20 D5 20 D3 13 HOW ACQ
48 Patrick Queen 49 Chris Board 50 Otaro Alaka (IR) 51 Aaron Adeoye (PS) 54 Tyus Bowser 7 Kristian Welch 52 Jirata Melch 58 L.J. Fort 90 Pernell McPhee 97 Chauncey Rivers (PS) 99 Matthew Judon 17 Nate Brooks (PS) 2 Jirmy Smith 23 Anthony Averett 24 Marcus Peters 25 Tavon Young (IR) 26 Geno Stone (R/C19) 21 Jirms No Marthall Dorsey (IR) 28 Dardan Richards 29 Tramon Williams 30 Nate Hairiston (PS) 31 Khalil Dorsey (IR) 28 Deshon Elliott 39 Nigel Wardin (IR) 37 Iman Marshall (IR) 38 Terrell Bonds (I/C19) 39 Nigel Wardi 49 Aaron Crawford (PS)	ILB ILB ILB ILB ILB ILB ILB ILB ILB ILB	60 62 63 63 63 63 60 63 62 63 62 63 62 511 60 62 511 511 511 511 511 511 511 511 511 51	232 237 239 250 242 240 232 269 262 261 192 192 192 193 185 207 215 191 185 207 215 191 185 207 215 210 205 210 205 210 205 210 197 207 197 207 197 207 197 192 207 215 210 205 210 210 205 210 210 205 210 212 213 214 214 214 214 214 214 214 214 214 214	21 25 24 27 25 22 30 31 23 28 DEFENSI 24 32 26 27 26 21 27 26 27 27 26 27 26 27 27 26 27 27 26 27 26 27 27 27 26 27 27 26 27 27 26 27 27 27 26 27 27 27 27 26 27 27 27 27 27 26 27 27 27 27 27 27 27 27 27 27 27 27 27	R 3 2 1 4 8 6 6 7 7 9 8 6 7 7 7 7 7 7 7 7 7 7 7 7 7 7 7 7 7 7	Louisiana State North Dakota State Texas A&M Southeast Missouri State Houston Iowa Northern Iowa Mississippi State Grand Valley State Colleado Colleado Colorado Alabama Washington Temple Iowa Stanford Louisiana Tech Temple Northern Arizona Texas Illinois State Virginia Tech Southern California Tennessee State Alabama Lindenwood ColLECE Illinois North Carolina Louisiana Tech Maryland Texas Exate Colleado Waryland Texas Exate Colcado North Carolina Louisiana Tech Maryland Texas A&M Miami (Fla.) Mississiphi State Cincinnati Texas Tech Missouri Southern St.	Ventress, LA Orlando, FL Houston, TX Marion, IL Tyler, TX Iola, WI Waynesville, MO Pahokee, FL Atlanta, GA West Bloomfield, MI HOMETOWN Whitehouse, TX Colton, GA Woodbury, NJ Oakland, GA Oxon Hill, MD New Castle, PA Folson, CA Houma, LA Frederick, MD Ontario, CA Dallas, TX Wichita, KS Suffolk, VA Long Beach, CA Miami, FL College Park, GA Abbevile, LA Hoover, AL Port-au-Prince, Haiti HOMETOWN Philadelphia, PA Ashburn, VA Neville, LA Bowie, MD McKinney, TX Denver, CO Pehlam, AL East Liverpool, OH Longview, TX Kirkwood, MO	D1 20 FA '18 FA '19 FA '19 U2 '17 FA '20 FA '20 FA '20 D5 '16 UFA '20 D5 '16 UFA '20 D1 '11 D4a '18 TR (LAR) '19 D4a '16 D4a '16 D5a '0 Sa '
48 Patrick Queen 49 Chris Board 50 Otaro Alaka (IR) 51 Aaron Adeve (PS) 54 Tyus Bowser 57 Kristian Welch 58 LJ. Fort 90 Pernell McPhee 97 Chauncey Rivers (PS) 98 Matthew Judon 100 NAME 12 Jammy Smith 23 Anthony Averett 24 Marcus Peters 25 Tavon Young (IR) 26 Geno Stone (R/C19) 28 Jordan Richards 29 Tramon Williams 30 Nate Hairston (PS) 31 Khalil Dorsey (IR) 32 DeShon Elliott 33 Davontae Harris 36 Chuck Clark 31 Taveri Bonds (I/C19) 329 Nigal Warrior (PS) 34 Marton Humphrey 34 Marton Humphrey 37 Justin Ellis 33 Calais Campbell 34 Bardon Mubuike	ILB ILB ILB ILB ILB ILB ILB ILB ILB ILB	60 62 63 63 63 63 62 63 62 63 62 63 62 5-11 60 62 5-11 5-11 5-11 5-11 5-11 5-11 5-11 5-1	232 237 239 250 242 240 232 269 262 261 192 192 210 184 197 185 207 215 191 185 207 215 191 185 207 215 191 185 207 215 191 185 207 215 191 182 205 210 205 207 205 210 205 207 207 207 205 207 207 207 207 207 207 207 207 207 207	21 25 24 27 25 22 30 31 23 28 DEFENSI AGE 24 32 26 27 27 26 27 27 26 27 27 26 27 27 26 27 27 26 27 27 26 27 27 26 27 27 26 27 27 26 27 27 26 27 27 26 27 27 26 27 27 26 27 27 26 27 27 27 26 27 27 26 27 27 26 27 27 27 26 27 27 27 27 27 26 27 27 27 27 27 27 27 27 27 27 27 27 27	R 3 2 1 4 R 6 10 R 5 F P EXP. 1 10 3 6 5 R 6 13 4 R 6 13 4 R 8 3 3 4 2 1 1 R 9 4 7 7 5 R 7 5 R 7 5 R 7 5 R 7 5 8 R 1 1 8 9 8 8 8 8 8 8 8 8 8 8 8 8 8 8 8 9 8	Louisiana State North Dakota State Texas A&M Southeast Missouri State Houston Iowa Northern Iowa Mississippi State Grand Valley State Colorado Colorado Alabama Washington Temple Iowa Stanford Louisiana Tech Temple Iowa Stanford Louisiana Tech Temple Northern Arizona Texas Illinois State Virginia Tech Southern California Tennessee State Tennessee State ColLEGE Illinois North Carolina Louisiana Tech Maryland Texas A&M Miami (Fila.) Mississippi State Cincinnati Texas Tech Missouri Southern St.	Ventress, LA Orlando, FL Houston, TX Marion, IL Tyler, TX Iola, WI Waynesville, MO Pahokee, FL Atlanta, GA West Bioomfield, MI HOMETOWN Whitehouse, TX Cotton, CA Woodbury, NJ Oakland, CA Doon Hill, MD New Castle, PA Folsom, CA Houma, LA Frederick, MD Ontario, CA Dallas, TX Wichita, KS Suffok, VA Long Beach, CA Miami, FL College Park, GA Abbeville, LA Bowie, AL Port-su-Prince, Haiti HOMETOWN Philadelphia, PA Ashburn, VA Newille, LA Bowie, MD McKinney, TX Denver, CO Petham, AL East Liverpool, OH Longview, TX Kirkwood, MO HOMETOWN	D1 20 FA 18 FA 19 FA 19 D2 17 FA 20 FA 20 FA 20 D5 16 HOW ACO D 111 D4s 18 TR (LAR) 19 D4s 16 D7 20 FA 20 FA 20 D4s 16 D7 20 FA 20 F
48 Patrick Queen 49 Chris Board 50 Otaro Alaka (IR) 51 Aaron Adeoye (PS) 54 Tyus Bowser 7 Kristian Welch 52 Jirata Welch 58 L.J. Fort 90 Pernell McPhee 97 Chauncey Rivers (PS) 99 Matthew Judon 17 Nate Brooks (PS) 2 Jirmy Smith 23 Anthony Averett 24 Marcus Peters 25 Tavon Young (IR) 26 Geno Stone (R/C19) 21 Jirms No Williams 30 Nate Hairston (PS) 31 Khalil Dorsey (IR) 28 Deshon Elliott 30 Sontae Hairris 6 Chuck Clark 37 Iman Marshall (IR) 38 Terrell Bonds (I/C19) 90 Nigel Wartor (PS) 7 Pierre Desir (PS) 71 Justin Ellis 73	ILB ILB ILB ILB ILB ILB ILB ILB ILB ILB	60 62 63 63 63 63 62 63 62 63 82 51 51 51 51 51 51 51 51 51 51 51 51 51	232 237 239 250 242 240 232 269 262 261 192 192 210 184 197 195 207 215 191 185 207 215 191 185 207 215 191 185 207 205 210 182 197 205 210 182 197 205 210 205 205 210 205 207 205 207 205 207 205 205 207 205 205 205 200 205 205 200 205 205 200 205 205	21 25 24 27 25 22 30 31 23 28 DEFENSI AGE 24 24 22 26 27 26 27 26 27 26 27 26 27 26 27 27 26 27 27 26 21 27 26 21 27 26 21 27 26 21 27 26 21 27 26 21 27 26 21 27 26 21 27 26 21 27 26 21 27 26 21 27 26 21 27 26 21 27 26 21 27 26 21 27 26 21 27 26 21 27 26 27 27 26 21 27 26 21 27 26 21 27 26 21 27 26 21 27 26 21 27 26 21 27 26 21 27 26 21 27 26 21 27 26 21 27 26 21 27 26 22 23 23 25 23 23 25 23 24 26 27 27 26 27 27 26 27 27 26 27 27 26 22 23 23 25 23 25 23 23 25 23 23 25 23 24 24 22 23 23 25 23 24 24 27 25 23 23 25 23 24 24 22 23 23 24 25 23 24 24 27 25 23 23 25 23 23 25 23 24 24 22 23 23 25 23 23 25 23 24 24 22 23 23 25 23 24 24 24 22 23 23 24 24 24 22 23 23 25 23 24 24 24 24 22 23 23 25 23 24 24 24 22 23 23 25 25 23 24 24 22 23 23 25 25 23 23 25 23 24 24 24 24 22 23 24 24 24 23 24 24 24 22 23 23 24 24 24 24 23 24 24 23 24 24 23 24 24 23 24 24 23 23 25 23 23 25 23 23 24 24 24 22 23 23 24 24 24 29 25 23 23 23 23 23 23 23 23 23 23 23 23 23	R 3 2 1 4 R 6 10 R 5 5 R 6 13 3 6 6 13 3 6 6 13 3 4 8 8 7 7 7 5 8 7 7 5 8 7 7 5 8 7 7 5 8 8 4 2 1 1 8 9 9 8 8 8 13 8 9 9 8 8 13 13 8 9 9 9 9	Louisiana State North Dakota State Texas A&M Southeast Missouri State Houston Iowa Northern Iowa Mississippi State Grand Valley State Colleado Colleado Colorado Alabama Washington Temple Iowa Stanford Louisiana Tech Temple Northern Arizona Texas Illinois State Virginia Tech Southern California Tennessee State Alabama Lindenwood ColLECE Illinois North Carolina Louisiana Tech Maryland Texas Exate Colleado Waryland Texas Exate Colcado North Carolina Louisiana Tech Maryland Texas A&M Miami (Fla.) Mississiphi State Cincinnati Texas Tech Missouri Southern St.	Ventress, LA Orlando, FL Houston, TX Marion, IL Tyler, TX Iola, WI Waynesville, MO Pahokee, FL Atlanta, GA West Bloomfield, MI HOMETOWN Whitehouse, TX Colton, GA Woodbury, NJ Oakland, GA Oxon Hill, MD New Castle, PA Folson, CA Houma, LA Frederick, MD Ontario, CA Dallas, TX Wichita, KS Suffolk, VA Long Beach, CA Miami, FL College Park, GA Abbevile, LA Hoover, AL Port-au-Prince, Haiti HOMETOWN Philadelphia, PA Ashburn, VA Neville, LA Bowie, MD McKinney, TX Denver, CO Pehlam, AL East Liverpool, OH Longview, TX Kirkwood, MO	D1 20 FA '18 FA '19 FA '19 U2 '17 FA '20 FA '20 FA '20 D5 '16 UFA '20 D5 '16 UFA '20 D1 '11 D4a '18 TR (LAR) '19 D4a '16 D4a '16 D5a '0 Sa '

DEPTH CHART

Compiled by Ravens PR staff on Dec. 9

OFFEN	SE						
WR	83	Willie Snead IV+	80	Miles Boykin		88	Dez Bryant
WR	15	Marquise Brown	<u>13</u>	<u>Devin Duvernay</u>		<u>11</u>	James Proche II
LT	78	Orlando Brown Jr.					
LG	77	Bradley Bozeman	68	Matt Skura		<u>67</u>	Ben Bredeson
С	65	Patrick Mekari	68	Matt Skura		<u>63</u>	Trystan Colon-Castillo
RG	72	Ben Powers	<u>74</u>	<u>Tyre Phillips</u>		<u>67</u>	Ben Bredeson
RT	70	D.J. Fluker - or -	<u>74</u>	<u>Tyre Phillips</u>			
TE	89	Mark Andrews	82	Luke Willson			
QB	8	Lamar Jackson	7	Trace McSorley			
FB	42	Patrick Ricard					
RB	21	Mark Ingram II	35	Gus Edwards	- or -	<u>27</u>	J.K. Dobbins 43 Justice Hill
DEFEN	SE						
DT	93	Calais Campbell	<u>92</u>	Justin Madubuike		<u>96</u>	Broderick Washington*
NT	98	Brandon Williams	71	Justin Ellis			
DE	95	Derek Wolfe	53	Jihad Ward			
RUSH	91	Yannick Ngakoue	90	Pernell McPhee		45	Jaylon Ferguson
MLB	<u>48</u>	Patrick Queen	49	Chris Board		<u>57</u>	Kristian Welch
WLB	58	L.J. Fort - or -	<u>40</u>	<u>Malik Harrison</u>			
SAM	99	Matthew Judon	54	Tyus Bowser			
LCB	24	Marcus Peters	22	Jimmy Smith*		33	Davontae Harris
SS	36	Chuck Clark	41	Anthony Levine Sr.			
FS	32	DeShon Elliott	28	Jordan Richards		<u>26</u>	Geno Stone+
RCB	44	Marlon Humphrey	29	Tramon Williams*			
SPECIA		AMS					
Р	4	Sam Koch					
К	9	Justin Tucker					
н	4	Sam Koch					
LS	46	Morgan Cox					
KOR	<u>13</u>	<u>Devin Duvernay</u>	43	Justice Hill		<u>11</u>	James Proche II
PR	<u>11</u>	James Proche II	83	Willie Snead IV+		15	Marquise Brown
			<u>All Rookie</u>	s Underlined * Miss	sed Last G	ame w/	Injury + Reserve/COVID-19
PRONU	JNCI	ATIONS					

PLAYERS: Aaron Adeoye (uh-DAY-oh-yay); Otaro Alaka (oh-TARE-oh); Calais Campbell (cuh-LAY-us); Khalil Dorsey (kuh-LIL); Devin Duvernay (DOO-ver-nay); Parker Ehinger (en-GUR); Matthew Judon (JOO-don); Sam Koch (Cook); Anthony Levine Sr. (luh-VEEN); Justin Madubuike (mad-uh-BEE-kay); Patrick Mekari (muh-CARE-ee); Yannick Ngakoue (yah-NEEK, in-GAH-kway); James Proche (pro-SHAY); Matt Skura (SKUR-uh); Jihad Ward (JUH-hahd); Tavon Young (TAY-von) COACHES: Richard Angulo (an-GOO-low); Andy Bischoff (BISH-off); Joe D'Alessandris (dell-ah-SAN-dress); Craig Ver Steeg (ver-STEGG); T.J. Weist (WEEST)

COACHING STAFF

John Harbaugh - Head Coach	Chris Hewitt - Pass Defense Coordinator
Chris Horton - Special Teams Coordinator	Sterling Lucas - Defensive Asst./D-line
Don Martindale - Defensive Coordinator	Mike Macdonald - Linebackers Coach
Greg Roman - Offensive Coordinator	Jesse Minter - Defensive Backs Coach
David Culley - Asst. Head Coach/Pass Coord./WRs	Steve Saunders - Head Strength & Conditioning Coach
Richard Angulo - Asst. Offensive Line Coach	James Urban - Quarterbacks Coach
Andy Bischoff - Asst. Tight Ends Coach	Craig Ver Steeg - Sr. Assistant/RBs
Randy Brown - Special Teams Coach	Anthony Watson - Asst. Strength & Conditioning Coach
Joe Cullen - Defensive Line Coach	Matt Weiss - Running Backs Coach
Joe D'Alessandris - Offensive Line Coach	T.J. Weist - Asst. Special Teams Coach
Bobby Engram - Tight Ends Coach	Drew Wilkins - Outside Linebackers Coach

HOW THE RAVENS ARE BUILT

YEAR 2006	DRAFTEES (34)	FREE AGENTS (25)	ROOKIE FREE AGENT (22)	TRADES/WAIVERS (4)
2000	P Sam Koch (6a)		LC Morgon Cov (EA '10)	
2010	CB Jimmy Smith (1)		LS Morgan Cox (FA '10)	
2012		DB/LB Anthony Levine Sr. (FA '12)	K Justin Tucker (FA '12)	
2012	DT Brandon Williams (3)	DB/LB Antiony Levine SI. (FA 12)	K JUSTIII TUCKEI (FA 12)	
2015	TE Nick Boyle (5a) *			
2016	T Ronnie Stanley (1) * CB Tavon Young (4a) * WR/RS Chris Moore (4b) Φ OLB Matthew Judon (5)		C/G Matt Skura (FA '16)	
2017	CB Marlon Humphrey (1) OLB Tyus Bowser (2) S Chuck Clark (6)		FB/DL Patrick Ricard (FA '17)	
2018	QB Lamar Jackson (1b) T Orlando Brown Jr. (3a) TE Mark Andrews (3b) CB Anthony Averett (4a) S DeShon Elliott (6a) G/C Bradley Bozeman (6c)	QB Robert Griffin III (FA '18) * WR/RS Willie Snead IV (RSFA NO '18) v	ILB Chris Board (FA '18) RB Gus Edwards (FA '18)	
2019	WR Marquise Brown (1) OLB Jaylon Ferguson (3a) WR Miles Boykin (3b) RB Justice Hill (4a) G Ben Powers (4b) CB Iman Marshall (4c) * QB Trace McSorley (6)	DT Justin Ellis (FA '19) ILB L.J. Fort (FA '19) G Will Holden (FA '19) ^ RB Mark Ingram II (UFA NO '19) S Jordan Richards (FA '19) DE Jihad Ward (FA '19)	OLB Aaron Adeoye (FA '19) * ILB Otaro Alaka (FA '19) * CB Terrell Bonds (FA '19) v G/C Patrick Mekari (FA '19) WR Antoine Wesley (FA '19) *	CB Marcus Peters (TR LAR '19)
2020	ILB Patrick Queen (1) RB J.K. Dobbins (2) DT Justin Madubuike (3a) WR Devin Duvernay (3b) ILB Malik Harrison (3c) G/T Tyre Phillips (3d) G Ben Bredeson (4) DT Broderick Washington (5) WR James Proche II (6) S Geno Stone (7) V	DB Nate Brooks (FA '20) $^{\land}$ WR Dez Bryant (FA '20) TE Sean Culkin (FA '20) Σ DB Pierre Desir (FA '20) $^{\land}$ G Parker Ehinger (FA '20) $^{\land}$ G/T D.J. Fluker (FA '20) $^{\land}$ DT Braxton Hoyett (FA '20) $^{\land}$ DT Braxton Hoyett (FA '20) $^{\land}$ OLB Pernell McPhee (UFA '20) LS Nick Moore (FA '20) $^{\land}$ G/T R.J. Prince (FA '20) $^{\land}$ TE Eric Tomlinson (FA '20) $^{\land}$ WR DeAndrew White (FA '20) * CB Tramon Williams (FA '20) TE Luke Willson (FA '20) DE Derek Wolfe (UFA Den. '20)	TE Jake Breeland (FA '20) δ C Trystan Colon-Castillo (FA '20) DT Aaron Crawford (FA '20) ^ CB Khalil Dorsey (FA '20) * QB Tyler Huntley (FA '20) ^ WR Jaylon Moore (FA '20) ^ OLB Chauncey Rivers (FA '20) ^ S Nigel Warrior (FA '20) ^ ILB Kristian Welch (FA '20) RB Ty'Son Williams (FA '20) ^ TE Eli Wolf (FA '20) Σ	DE Calais Campbell (TR Jax. '20) CB Davontae Harris (FA '20) DE Yannick Ngakoue (TR Min. '20)

Key: *Injured Reserve, ^Practice Squad, RFA = Rookie Free Agent, RSFA = Restricted Free Agent, TR = Trade, UFA = Unrestricted Free Agent, δ = Reserve/NFI, Σ = Practice Squad Injured Reserve, V = Reserve/COVID-19, Φ = Designated Return from IR

PARTICIPATION CHART

Ache Ache Boo Boo </th <th></th> <th>CLE</th> <th>@ HOU</th> <th>KC</th> <th>@ WAS</th> <th>CIN</th> <th>@ PHI</th> <th>PIT</th> <th>@ IND</th> <th>@ NE</th> <th>TEN</th> <th>@ PIT</th> <th>DAL</th> <th>@ CLE</th> <th>JAX</th> <th>NYG</th> <th>@ CIN</th> <th></th> <th></th> <th></th> <th></th>		CLE	@ HOU	KC	@ WAS	CIN	@ PHI	PIT	@ IND	@ NE	TEN	@ PIT	DAL	@ CLE	JAX	NYG	@ CIN				
base here <	PLAYERS	9/13	9/20	9/28	10/4													GP	GS	DNP	IN
Singelige P P P P<	Jerell Adams									^					-	-	-			-	
International barbon <br< td=""><td>Aaron Adeoye</td><td></td><td></td><td></td><td></td><td></td><td></td><td></td><td></td><td></td><td></td><td>-</td><td></td><td>-</td><td>-</td><td>-</td><td>-</td><td>1</td><td>0</td><td>0</td><td></td></br<>	Aaron Adeoye											-		-	-	-	-	1	0	0	
microscole	Otaro Alaka	-	Р	Р			IR	IR	IR		IR			-	-	-	-	5	0	0	0
Display P P P P <td>Mark Andrews</td> <td>-</td> <td></td> <td>-</td> <td></td> <td></td> <td>2</td> <td></td> <td></td>	Mark Andrews	-														-			2		
Inc. Liston m ²					-															-	
Date P										1									1		
diriediriedir<																			1		
bit by mt mt <t< td=""><td></td><td></td><td></td><td></td><td></td><td></td><td></td><td></td><td></td><td></td><td></td><td></td><td></td><td></td><td></td><td></td><td></td><td></td><td></td><td>-</td><td></td></t<>																				-	
IntrolymonUU															-	-			-		
IncidenceAAABAAAAAAABBBBCCC															-	-			-		
mathem Norm Norm Norm Norm <th< td=""><td></td><td></td><td></td><td></td><td></td><td></td><td></td><td></td><td></td><td></td><td></td><td></td><td></td><td></td><td></td><td></td><td></td><td></td><td></td><td></td><td></td></th<>																					
Nome Nove Nove <th< td=""><td></td><td></td><td></td><td></td><td></td><td></td><td></td><td></td><td></td><td></td><td></td><td></td><td></td><td></td><td></td><td>-</td><td></td><td></td><td>-</td><td>-</td><td></td></th<>																-			-	-	
interportantpwite<																-					
District		-		-		-		-	-										-		
Dir Synd MOT MO																					
Same Source OP OP OP OP OP P															-	-					
Dise bar 65 65 75 <									DT						-	-	-				
Constraint Pi Pi< Pi															-	-			-		
Norma P <td></td> <td>-</td> <td>-</td> <td></td> <td></td> <td></td> <td></td>																-	-				
Auge: Control R <																-	-		0		
Sam Cala NUT Pi Pi <							PS	PS		PS									-		
Pine bar A N N N N </td <td></td> <td>Р</td> <td></td> <td>-</td> <td>-</td> <td>-</td> <td>-</td> <td></td> <td></td> <td></td> <td></td>												Р		-	-	-	-				
D D P		۸	^	۸	٨			٨	^	۸	۸	PS		-	-	-	-	1	0	0	
Date Decret PS PS PA		Р	Р	Р	Р	Р	Р	Р	Р	Р	Р		P	-	-	-	-	11	0		
Deep Decomp. P P P <th< td=""><td></td><td>PS</td><td>PS</td><td>Р</td><td>Р</td><td>Р</td><td>Р</td><td>Р</td><td>Р</td><td>IR</td><td>IR</td><td></td><td>IR</td><td>-</td><td>-</td><td>-</td><td>-</td><td></td><td>0</td><td>0</td><td></td></th<>		PS	PS	Р	Р	Р	Р	Р	Р	IR	IR		IR	-	-	-	-		0	0	
Oai Edward P		Р	Р	Р	Р	Р	Р	Р	Р	Р	Р	WR	WR	•	•	-	-	12	2	0	0
Share frame (NO7 NO7 NO7 NO7 NO7 <th< td=""><td></td><td></td><td></td><td>Р</td><td></td><td></td><td></td><td></td><td>RB</td><td></td><td></td><td></td><td></td><td>-</td><td>-</td><td>-</td><td>-</td><td>12</td><td>4</td><td>0</td><td>0</td></th<>				Р					RB					-	-	-	-	12	4	0	0
Jamin Bin P																-					
jupon Linden Marin Marin <t< td=""><td></td><td></td><td></td><td></td><td></td><td></td><td></td><td></td><td>-</td><td></td><td></td><td></td><td></td><td></td><td></td><td>-</td><td></td><td></td><td></td><td></td><td></td></t<>									-							-					
Display<										1				-	-	-	-				
DescriptionPNO<		-																			
Material allowingMotMotMotMotPiXPPXXXXXXXNNPNPNPNPNN <td></td> <td></td> <td>· ·</td> <td></td> <td>-</td> <td></td>			· ·																	-	
District finition P P X <								WLB	N	N		WLB		-	-	-	-				
Xauer Genning NO PS								N	^	^		^		•	-	-	-				
Name Name <th< td=""><td></td><td>-</td><td></td><td></td><td></td><td></td><td></td><td></td><td></td><td></td><td></td><td></td><td></td><td></td><td></td><td></td><td></td><td></td><td></td><td></td><td></td></th<>		-																			
Disponse lighting *		NOT		PSIR	PSIR	PSIR													-	-	
Under Harding UND WED P		^		^	^	Â	PS	PS	PS	PS											
Jaute Hill N P							^ 	^ D	^	-			-								
With Hader PS																					
Inden Index Index <th< td=""><td></td><td></td><td></td><td></td><td></td><td></td><td></td><td></td><td></td><td></td><td></td><td></td><td></td><td></td><td>-</td><td>-</td><td>-</td><td><u> </u></td><td></td><td></td><td></td></th<>															-	-	-	<u> </u>			
Type Hundrigh PS P <t< td=""><td></td><td></td><td></td><td></td><td></td><td></td><td></td><td></td><td></td><td></td><td></td><td></td><td></td><td></td><td>-</td><td>-</td><td>-</td><td></td><td></td><td></td><td></td></t<>															-	-	-				
Mark hegen BB RB RB RB RB P RC10 BB - - - - - 0 0																					
Linary Lockson OB OB OB AM SAM																-					
Matthewydon SAM SAM <th< td=""><td></td><td></td><td></td><td></td><td></td><td></td><td></td><td></td><td></td><td></td><td></td><td></td><td></td><td></td><td></td><td>-</td><td></td><td></td><td></td><td></td><td></td></th<>																-					
Sam toch P<																					
Anthong Levine St. P DB P														-	-	-					
Justin Marchaluke N N N N N P		P	DB	P	P	P	N	P	P	P	P	P	P	-	-	-	-		1		
man Marchall <i>R R R R R R</i> (7) <i>R</i> (7)														-	-	-	-		2		5
Penel MuPbe RUSH N						IR	IR	IR	IR	R/C19				-	-	-	-			0	
Trace McSolery N N N N N N N RC19 P X - - - 1 0 1 9 1 0 1 9 Chris Moore N<		RUSH	RUSH	RUSH	RUSH	RUSH	RUSH	RUSH	Р	Р	RUSH	R/C19	RUSH	-	-	-	-	11	9	0	0
Period Metari P P P RG RG C R/C19 C - - - 11 5 0 0 0 Chris Moore PS			N	N	N	N	N	N	N	N					-	-	-	1	0	1	
Darlow Moore PS		Р	Р	Р	Р	RG	Р	Р	RG	RG	C	R/C19	C	-	-	-	-	11	5	0	0
Jaylon Moore PS	Chris Moore	N	N	N	N	N	N	Р	IR	IR	IR	IR	IRD	-	-	-	-	1	0	0	6
Yannick Ngakoue A A P RUSH P RUSH P L. L <thl< th=""> L L L</thl<>	Jaylon Moore	PS	PS	PS	PS	PS	PS	PS	PS	PS	PS	PS	PS	-	-	-	-	0	0	0	0
Marcus Priers RCB LCB <				PS										-	-	-	-	1			
Type Phillips RG RG RG N RG RG IR IR IR P P - - 8 7 0 1 Ben Powers P <t< td=""><td>Yannick Ngakoue</td><td></td><td>1</td><td></td><td></td><td></td><td></td><td></td><td></td><td></td><td></td><td></td><td></td><td></td><td>-</td><td>-</td><td></td><td></td><td>-</td><td>-</td><td></td></t<>	Yannick Ngakoue		1												-	-			-	-	
Den Powers P P P P P P P RG RG PG · <					-									-	-	-	-		12		
D.T. Frinze NOT NOT <th< td=""><td></td><td></td><td></td><td></td><td></td><td></td><td></td><td></td><td></td><td></td><td></td><td></td><td></td><td></td><td>-</td><td>-</td><td>-</td><td></td><td>7</td><td></td><td></td></th<>															-	-	-		7		
James Proche III P																					
MLB MLB <td>R.J. Prince</td> <td></td> <td></td> <td>NOT</td> <td></td> <td>-</td> <td></td> <td></td> <td>-</td> <td>•</td> <td></td>	R.J. Prince			NOT												-			-	•	
Patrick Roard FB P FB P FB P		-	· ·	P M/D		•															
Jordan Richards P																				-	
Chauncy Rivers PS PS PS PS PS PS PS PS PS P PS P																					
Jake Rodgers A C <t< td=""><td></td><td></td><td></td><td></td><td></td><td></td><td></td><td></td><td></td><td></td><td></td><td></td><td></td><td></td><td></td><td>-</td><td></td><td></td><td></td><td></td><td></td></t<>																-					
Matt Skura C <thc< td=""><td></td><td>r3 </td><td>10</td><td> S N</td><td>гэ ^</td><td></td><td>r3 ^</td><td>гэ ^</td><td>r'3 </td><td>r3 </td><td>гэ ^</td><td></td><td></td><td></td><td></td><td><u> </u></td><td></td><td></td><td></td><td></td><td></td></thc<>		r3 	10	S N	гэ ^		r3 ^	гэ ^	r'3 	r3 	гэ ^					<u> </u>					
Jinny Smith P P RCB P RCB P RCB N P LCB N - - - 10 5 0 2 Wille Snad IV WR WR P WR WR P WR P WR P WR P WR P WR P/ WR N		r r	r r	C C	C	C C	r c	r	r	r r	TF										
Willie Snead IV WR WR WR P WR P WR P WR P/C19																					
Ronnie Stanley LT LT LT LT LT LT LT LT IR																					
Geno Stone N N N N PS PS PS P P N R/C19 P. I <thi< th=""> I I</thi<>																					
A A																					
Justin Tucker P N N N R/C19 P - - - - 7 0 0 4 Nigel Marrior PS PS <td></td>																					
Mind Ward P P P P P P P N N N N R/C19 P - - - - 7 0 0 4 Nigel Warior PS PS </td <td></td> <td>Р</td> <td></td>		Р	Р	Р	Р	Р	Р	Р	Р	Р	Р										
Nigel Warrior PS PS <td></td>																					
Broderick Washington P N P N P N P N P N P N P N P N P N P																					
Kristian Welch PS PS/R PS/R PS/R PS/R PS P														-	-	-	- 1				
Antoine Wesley IR I														-	-	-	-	7			
DeAndrew White ^ 1 1 1 1 1 1 N										IR					-	-					
Brandon Williams NT NT NT NT NT NT NT NT N N NT . <td></td> <td></td> <td></td> <td></td> <td></td> <td>^</td> <td></td> <td></td> <td>۸</td> <td>۸</td> <td></td> <td></td> <td></td> <td></td> <td>-</td> <td>-</td> <td></td> <td></td> <td></td> <td></td> <td></td>						^			۸	۸					-	-					
Tramon Williams NOT P P P N - - - - 3 0 0 1 Ty Son Williams PS - - - 0 Use Wilsof </td <td></td> <td>NT</td> <td>NT</td> <td>NT</td> <td>NT</td> <td>NT</td> <td>R/C19</td> <td>NT</td> <td>NT</td> <td>NT</td> <td>N</td> <td>N</td> <td>NT</td> <td>-</td> <td>-</td> <td>-</td> <td>-</td> <td>9</td> <td>9</td> <td>0</td> <td></td>		NT	NT	NT	NT	NT	R/C19	NT	NT	NT	N	N	NT	-	-	-	-	9	9	0	
Ty'son Williams PS PS </td <td>Tramon Williams</td> <td></td> <td></td> <td></td> <td>NOT</td> <td></td> <td></td> <td></td> <td></td> <td></td> <td></td> <td></td> <td></td> <td></td> <td>-</td> <td>-</td> <td>-</td> <td></td> <td>0</td> <td></td> <td>1</td>	Tramon Williams				NOT										-	-	-		0		1
Luke Willson A A A A A A A A P P P P - - - - 3 0 0 0 Derek Wolfe DE P P P P P P P P P P P - - - - 3 0 0 0 Derek Wolfe DE DE DE DE DE DE DE DE DE - - - 10 5 0 2 Eli Wolf PS PS PS PS PS PS PSIR PSIR PSIR - - - 0 0 0 0 Tayon Young P P IR				PS						PS				-	-	-	-				
Eli Wolf PS PS PS PS PS PSIR PSIR PSIR PSIR - - - 0 <td>Luke Willson</td> <td></td> <td></td> <td>۸</td> <td></td> <td></td> <td></td> <td></td> <td></td> <td></td> <td></td> <td></td> <td></td> <td>-</td> <td>-</td> <td>-</td> <td>-</td> <td></td> <td></td> <td></td> <td></td>	Luke Willson			۸										-	-	-	-				
Tavon Young P P IR																					
LEGEND:																				-	
	Tavon Young	р Р	P	IR	IR	IR	IR	IR	IR	IR	IR	IR	IR	•	-	-		2	U	U	U
	LEGEND:																				

Bold-Staters, P=Player was a substitution, N=On Inactive List, X=Did Not Play (Non-injury), R/C19=Reserve/COVID-19, IR=Injured Reserve, PS=Practice Squad, NOT=Not on Roster, PSIR=Practice Squad/Injured Reserve, R/NFIN=Reserve/NFIN, IRD=Injured Reserve – Designated For Return, #=Roster Exemption, ^=With Other Team

GAME-BY-GAME STARTERS

						OFFENSE						
DATE	OPPONENT	WR	LT	LG	С	RG	RT	TE	QB	FB	RB	WR
9/13	Cleveland	W. Snead IV/ M. Boykin	R. Stanley	B. Bozeman	M. Skura	<u>T. Phillips</u>	O. Brown Jr.	N. Boyle	L. Jackson	P. Ricard	M. Ingram II	
9/20	at Houston	M. Boykin/ W. Snead IV	R. Stanley	B. Bozeman	M. Skura	<u>T. Phillips</u>	O. Brown Jr.	N. Boyle	L. Jackson		M. Ingram II	M. Brown
9/28	Kansas City	W. Snead IV	R. Stanley	B. Bozeman	M. Skura	<u>T. Phillips</u>	O. Brown Jr.	N. Boyle	L. Jackson	P. Ricard	M. Ingram II	M. Brown
10/4	at Washington	M. Boykin	O. Brown Jr.	B. Bozeman	M. Skura	<u>T. Phillips</u>	D. Fluker	M. Andrews/ N. Boyle	L. Jackson		M. Ingram II	M. Brown
10/11	Cincinnati	W. Snead IV	R. Stanley	B. Bozeman	M. Skura	P. Mekari	0. Brown Jr.	N. Boyle	L. Jackson	P. Ricard	M. Ingram II	M. Brown
10/18	at Philadelphia	W. Snead IV/ M. Boykin	R. Stanley	B. Bozeman	M. Skura	<u>T. Phillips</u>	O. Brown Jr.	N. Boyle	L. Jackson		M. Ingram II	M. Brown
11/1	Pittsburgh	M. Boykin	R. Stanley	B. Bozeman	M. Skura	<u>T. Phillips</u>	0. Brown Jr.	N. Boyle	L. Jackson	P. Ricard	G. Edwards	M. Brown
11/8	at Indianapolis	W. Snead IV/ M. Boykin	O. Brown Jr.	B. Bozeman	M. Skura	P. Mekari	D. Fluker	N. Boyle	L. Jackson		G. Edwards	M. Brown
11/15	at New England	M. Boykin	O. Brown Jr.	B. Bozeman	M. Skura	P. Mekari	D. Fluker	N. Boyle/ M. Andrews	L. Jackson		M. Ingram II	M. Brown
11/22	Tennessee	W. Snead IV	0. Brown Jr.	B. Bozeman	P. Mekari	B. Powers	D. Fluker	M. Skura	L. Jackson	P. Ricard	G. Edwards	M. Brown
12/2	at Pittsburgh	M. Boykin/ <u>D. Duvernay</u>	O. Brown Jr.	B. Bozeman	T. Colon-Castillo	B. Powers	D. Fluker	E. Tomlinson	R. Griffin III		G. Edwards	M. Brown
12/8	Dallas	M. Boykin/ D. Duvernay	0. Brown Jr.	B. Bozeman	P. Mekari	B. Powers	<u>T. Phillips</u>		L. Jackson	P. Ricard	M. Ingram II	M. Brown
12/14	at Cleveland			-								
12/20	Jacksonville											
12/27	N.Y. Giants											
1/3	at Cincinnati											

DEFENSE													
DATE	OPPONENT	DT	NT	DE	RUSH	MLB	WLB	SAM	LCB	SS	FS	RCB	DB
9/13	Cleveland	C. Campbell	B. Williams	D. Wolfe	P. McPhee	P. Queen	M. Harrison	M. Judon	M. Humphrey	C. Clark	D. Elliott	M. Peters	
9/20	at Houston	C. Campbell	B. Williams		P. McPhee	P. Queen	L. Fort	M. Judon	M. Humphrey	C. Clark	D. Elliott	M. Peters	A. Levine Sr.
9/28	Kansas City	C. Campbell	B. Williams		P. McPhee	P. Queen	L. Fort	M. Judon	M. Peters	C. Clark	D. Elliott	J. Smith	M. Humphrey
10/4	at Washington	C. Campbell	B. Williams		P. McPhee	P. Queen	L. Fort	M. Judon	M. Peters	C. Clark	D. Elliott	A. Averett	M. Humphrey
10/11	Cincinnati	C. Campbell	B. Williams		P. McPhee	P. Queen	L. Fort	M. Judon	M. Peters	C. Clark	D. Elliott	J. Smith	M. Humphrey
10/18	at Philadelphia	C. Campbell	J. Ellis		P. McPhee	P. Queen	L. Fort	M. Judon	M. Peters	C. Clark	D. Elliott	J. Smith	M. Humphrey
11/1	Pittsburgh	C. Campbell	B. Williams		P. McPhee	<u>P. Queen</u> / C. Board	L. Fort	M. Judon	M. Peters	C. Clark	D. Elliott	M. Humphrey	
11/8	at Indianapolis	C. Campbell	B. Williams		Y. Ngakoue	P. Queen	M. Harrison	M. Judon	M. Peters	C. Clark	D. Elliott	J. Smith	T. Bonds
11/15	at New England	J. Madubuike	B. Williams	D. Wolfe	Y. Ngakoue	P. Queen	M. Harrison	M. Judon	M. Peters	C. Clark	D. Elliott	M. Humphrey	
11/22	Tennessee	J. Madubuike	J. Ellis	D. Wolfe	P. McPhee	P. Queen	M. Harrison	M. Judon	M. Peters	C. Clark	D. Elliott	M. Humphrey	
12/2	at Pittsburgh		J. Ellis	D. Wolfe	Y. Ngakoue	P. Queen	L. Fort	J. Ferguson	M. Peters	C. Clark	D. Elliott	J. Smith	M. Humphrey
12/8	Dallas	C. Campbell	B. Williams	D. Wolfe	P. McPhee	P. Queen		T. Bowser	M. Peters	C. Clark	D. Elliott	D. Harris	M. Humphrey
12/14	at Cleveland							-					
12/20	Jacksonville												
12/27	N.Y. Giants												
1/3	at Cincinnati			-									

Rookies underlined.

TRANSACTIONS

DATE	POS.	PLAYER	TRANSACTION
1/6	WR	Antoine Wesley	Placed on the Practice Squad Injured list
1/6	RB	Paul Perkins	Signed to practice squad
1/8	G	Parker Ehinger	Placed on Injured Reserve
1/8	Т	Andre Smith	Signed to the 53-man roster
1/12	LB	Aaron Adeoye	Re-signed to Reserve/Future contract
1/12	DB	Terrell Bonds	Re-signed to Reserve/Future contract
1/12 1/12	G DE	Will Holden	Re-signed to Reserve/Future contract
1/12	WR	Ufomba Kamalu Sean Modster	Re-signed to Reserve/Future contract Re-signed to Reserve/Future contract
1/12	DE	Mike Onuoha	Re-signed to Reserve/Future contract
1/12	T	R.J. Prince	Re-signed to Reserve/Future contract
1/12	TE	Charles Scarff	Re-signed to Reserve/Future contract
1/12	WR	Antoine Wesley	Re-signed to Reserve/Future contract
2/6	T	Andre Smith	Re-signed to a one-year contract
2/10	S	Chuck Clark	Signed to a three-year contract extension
2/13	DB	Jordan Richards	Re-signed to a one-year contract
2/14	S	Tony Jefferson	Contract terminated
3/11 3/13	G OLB	Marshal Yanda Matthew Judon	Placed on the Reserve/Retired list Designated the 2020 franchise tag player
3/13		De'Anthony Thomas	Re-signed
3/16	G/T	James Hurst	Contract terminated
3/18	TE	Hayden Hurst	Traded with a 2020 fourth-round draft choice to Atlanta in exchange for
		•	second- and fifth-round selections in the 2020 draft
3/18	Р	Sam Koch	Signed to a two-year contract extension
3/19	DE	Calais Campbell	Acquired from the Jacksonville Jaguars in exchange for a 2020 fifth-round draft choice
3/20	DE	Chris Wormley	Traded with a seventh-round pick in the 2021 Draft to Pittsburgh in
			exchange for a fifth-round pick in 2021
3/21	DE	Calais Campbell	Signed to a one-year contract extension
3/21	DT	Justin Ellis	Re-signed
3/21	DE	Jihad Ward	Re-signed
3/24 3/26		Jimmy Smith Anthony Levine Sr.	Re-signed Re-signed
3/20	WR	Chris Moore	Re-signed
3/20	LS	Nick Moore	Signed
3/31	DE	Derek Wolfe	Signed
4/8	DE	Ufomba Kamalu	Contract terminated
4/10	С	Matt Skura	Re-signed to a restricted free agent offer sheet
4/30	С	Trystan Colon-Castillo	
4/30	QB	Tyler Huntley	Signed
4/30	K	Nick Vogel	Signed
5/1 5/1	CB FB	Jeff Hector Bronson Rechsteiner	Signed Signed
5/4	WR	Michael Dereus	Signed
5/4	C	Sean Pollard	Signed
5/4	OLB	Chauncey Rivers	Signed
5/4	LB	Jake Ryan	Signed
5/5	CB	Khalil Dorsey	Signed
5/5	WR	Jaylon Moore	Signed
5/5	CB	Josh Nurse	Signed
5/5	S	Nigel Warrior	Signed
5/5 5/5	OLB TE	Marcus Willoughby Eli Wolf	Signed
5/5	DT	Broderick Washington	Signed
5/6	TE	Jake Breeland	Signed
5/6	OLB	John Daka	Signed
5/6	P	Dom Maggio	Signed
5/6	LB	Kristian Welch	Signed
5/6	G	Ben Bredeson	Signed
5/6	DT	Justin Madubuike	Signed
5/6	WR	James Proche II	Signed
5/7	G	Evan Adams	Signed Signed
5/7 5/7	DT RB	Aaron Crawford J.K. Dobbins	Signed
5/7	S	Geno Stone	Signed
5/8	G	Tyre Phillips	Signed
5/9	G	Daishawn Dixon	Signed
5/11	G/T	D.J. Fluker	Signed
5/12	OLB	Pernell McPhee	Re-signed
5/12	WR	Sean Modster	Waived
7/14	OLB	Malik Harrison	Signed 2020 draft choice
7/23	WR	Devin Duvernay	Signed 2020 draft choice
7/23 7/25	LB	Patrick Queen Mike Onuoha	Signed 2020 draft choice Waived
7/25	S	Nigel Warrior	Placed on Reserve/COVID-19
7/27	TE	Jake Breeland	Placed on the Non-Football Injury (NFI) list
7/27	G	Evan Adams	Waived
7/27	G	Daishawn Dixon	Waived
7/27	G	R.J. Prince	Waived
7/27	К	Nick Vogel	Waived
7/27		De'Anthony Thomas	Placed on the Reserve/Voluntary Opt-Out list
7/28	RB	Gus Edwards	Re-signed exclusive rights free agent
7/28	G	Parker Ehinger	Signed
7/28	T	Andre Smith	Placed on the Reserve/Voluntary Opt-Out list
8/1	СВ	Jeff Hector	Waived

8/1	DT	Daylon Mack	Waived
8/1 8/2	P C/G	Dom Maggio Matt Skura	Waived Placed on the Physically Unable to Perform list
8/2	TE	Jake Breeland	Waived, who reverted to Injured Reserve on Aug. 5
8/4	S	Nigel Warrior	Activated off Reserve/COVID-19
8/10	FB	Bronson Rechsteiner	Waived
8/12 8/16	RB/RS C/G	Kenjon Barner Matt Skura	Signed Activated off the Physically Unable to Perform List
8/17	CB	Iman Marshall	Placed on Injured Reserve
8/22	WR	Antoine Wesley	Placed on Injured Reserve
8/23	S	Earl Thomas III	Terminated the contract of vested veteran
8/25 8/25	P WR	Johnny Townsend DeAndrew White	Signed free agent Signed free agent
8/29	RB	Ty'Son Williams	Signed
8/31	OLB	John Daka	Waived
8/31 8/31	WR C	Michael Dereus Sean Pollard	Waived Waived
8/31	WR	DeAndrew White	Placed on Injured Reserve
9/5	TE	Jerell Adams	Terminated the contract of vested veteran
9/5	OLB	Aaron Adeoye	Waived
9/5 9/5	CB RB/RS	Kenjon Barner Terrell Bonds	Terminated the contract of vested veteran Waived
9/5	C	Trystan Colon-Castillo	
9/5	DT	Aaron Crawford	Waived
9/5	CB	Khalil Dorsey	Waived
9/5 9/5	G G	Parker Ehinger Will Holden	Terminated the contract of vested veteran Waived
9/5	QB	Tyler Huntley	Waived
9/5	WR	Jaylon Moore	Waived
9/5	LS	Nick Moore	Waived
9/5 9/5	CB S	Josh Nurse Jordan Richards	Waived Terminated the contract of vested veteran
9/5	OLB	Chauncey Rivers	Waived
9/5	TE	Charles Scarff	Waived
9/5 9/5	WR P	Jaleel Scott Johnny Townsend	Waived Waived
9/5	S	Nigel Warrior	Waived
9/5	ILB	Kristian Welch	Waived
9/5	RB	Ty'Son Williams	Waived
9/5 9/5	OLB TE	Marcus Willoughby Eli Wolf	Waived Waived
9/6	TE	Jerell Adams	Signed to practice squad
9/6	OLB	Aaron Adeoye	Signed to practice squad
9/6	CB	Terrell Bonds	Signed to practice squad
0/6	C	Tryston Colon-Costillo	Signed to practice squad
9/6 9/6	C DT	Trystan Colon-Castillo Aaron Crawford	Signed to practice squad Signed to practice squad
9/6 9/6	DT CB	Aaron Crawford Khalil Dorsey	Signed to practice squad Signed to practice squad
9/6 9/6 9/6	DT CB G	Aaron Crawford Khalil Dorsey Will Holden	Signed to practice squad Signed to practice squad Signed to practice squad
9/6 9/6 9/6 9/6	DT CB G QB	Aaron Crawford Khalil Dorsey Will Holden Tyler Huntley	Signed to practice squad Signed to practice squad Signed to practice squad Signed to practice squad
9/6 9/6 9/6 9/6 9/6 9/6	DT CB G	Aaron Crawford Khalil Dorsey Will Holden	Signed to practice squad Signed to practice squad Signed to practice squad
9/6 9/6 9/6 9/6 9/6 9/6 9/6	DT CB G QB WR LS S	Aaron Crawford Khalil Dorsey Will Holden Tyler Huntley Jaylon Moore Nick Moore Jordan Richards	Signed to practice squad Signed to practice squad
9/6 9/6 9/6 9/6 9/6 9/6 9/6 9/6	DT CB QB WR LS S OLB	Aaron Crawford Khalil Dorsey Will Holden Tyler Huntley Jaylon Moore Nick Moore Jordan Richards Chauncey Rivers	Signed to practice squad Signed to practice squad
9/6 9/6 9/6 9/6 9/6 9/6 9/6	DT CB G QB WR LS S	Aaron Crawford Khalil Dorsey Will Holden Tyler Huntley Jaylon Moore Nick Moore Jordan Richards	Signed to practice squad Signed to practice squad
9/6 9/6 9/6 9/6 9/6 9/6 9/6 9/6 9/6 9/6	DT CB QB WR LS S OLB S RB RB	Aaron Crawford Khalil Dorsey Will Holden Tyler Huntley Jaylon Moore Nick Moore Jordan Richards Chauncey Rivers Nigel Warrior Kristian Welch Ty'Son Williams	Signed to practice squad Signed to practice squad
9/6 9/6 9/6 9/6 9/6 9/6 9/6 9/6 9/6 9/6	DT CB QB WR LS S OLB S RB RB TE	Aaron Crawford Khalil Dorsey Will Holden Tyler Huntley Jaylon Moore Nick Moore Jordan Richards Chauncey Rivers Nigel Warrior Kristian Welch Ty'Son Williams Eli Wolf	Signed to practice squad Signed to practice squad
9/6 9/6 9/6 9/6 9/6 9/6 9/6 9/6 9/6 9/6	DT CB G QB WR LS S OLB S RB RB TE S	Aaron Crawford Khali Dorsey Will Holden Tyler Huntley Jaylon Moore Jordan Richards Chauncey Rivers Nigel Warrior Kristian Welch Ty'Son Williams Eli Wolf Jordan Richards	Signed to practice squad Signed to practice squad Activated from practice squad
9/6 9/6 9/6 9/6 9/6 9/6 9/6 9/6 9/6 9/6	DT CB QB WR LS S OLB S RB RB TE	Aaron Crawford Khalil Dorsey Will Holden Tyler Huntley Jaylon Moore Nick Moore Jordan Richards Chauncey Rivers Nigel Warrior Kristian Welch Ty'Son Williams Eli Wolf	Signed to practice squad Paced on Practice squad hijured Reserve
9/6 9/6 9/6 9/6 9/6 9/6 9/6 9/6 9/6 9/6	DT CB G QB WR LS S OLB S RB RB TE S TE ILB S	Aaron Crawford Khalil Dorsey Will Holden Tyler Huntley Jaylon Moore Nick Moore Jordan Richards Chauncey Rivers Nigel Warrior Kristian Welch Ty'Son Williams Eli Wolf Jordan Richards Xavier Grimble Kristian Welch Jordan Richards	Signed to practice squad Signed to practice
9/6 9/6 9/6 9/6 9/6 9/6 9/6 9/6 9/6 9/6	DT CB G QB WR LS S OLB S RB RB TE S TE ILB S TE	Aaron Crawford Khalil Dorsey Will Holden Tyler Huntley Jaylon Moore Nick Moore Jordan Richards Chauncey Rivers Nigel Warrior Kristian Welch Ty'Son Williams Eli Wolf Jordan Richards Xavier Grimble Kristian Welch Jordan Richards Sean Culkin	Signed to practice squad Signed to practice squad Activated from practice squad Placed on Practice squad Signed to practice squad
9/6 9/6 9/6 9/6 9/6 9/6 9/6 9/6 9/6 9/6	DT CB G QB WR LS S OLB S RB RB TE S TE ILB S	Aaron Crawford Khalil Dorsey Will Holden Tyler Huntley Jaylon Moore Nick Moore Jordan Richards Chauncey Rivers Nigel Warrior Kristian Welch Ty'Son Williams Eli Wolf Jordan Richards Xavier Grimble Kristian Welch Jordan Richards	Signed to practice squad Placed on Practice squad Placed on Practice squad Placed on Practice squad Placed on Practice squad
9/6 9/6 9/6 9/6 9/6 9/6 9/6 9/6 9/6 9/6	DT CB G QB WR LS S OLB S S RB RB RB RB TE S TE LLB S TE TE CB CB	Aaron Crawford Khalil Dorsey Will Holden Tyler Huntley Jaylon Moore Nick Moore Jordan Richards Chauncey Rivers Nigel Warrior Kristian Welch Ty'Son Williams Eli Wolf Jordan Richards Xavier Grimble Kristian Welch Jordan Richards Sean Culkin Xavier Grimble Terrell Bonds Khalil Dorsey	Signed to practice squad Placed on Practice squad Signed to practice squad Placed on Practice squad Placed on Practice squad Placed on Practice squad Activated from practice squad Activated from practice squad
9/6 9/6 9/6 9/6 9/6 9/6 9/6 9/6 9/6 9/6	DT CB G QB WR LS S S OLB S RB RB TE S S TE LLB S TE CB CB S	Aaron Crawford Khalil Dorsey Will Holden Tyler Huntley Jaylon Moore Nick Moore Jordan Richards Chauncey Rivers Nigel Warrior Kristian Welch Ty'Son Williams Eli Wolf Jordan Richards Xavier Grimble Kristian Welch Jordan Richards Sean Culkin Xavier Grimble Terrell Bonds Khalil Dorsey Jordan Richards	Signed to practice squad Signed to practice squad Injured Reserve Activated from practice squad Placed on Practice squad Placed on practice squad Placed on practice squad Signed to practice squad Signed from practice squad Signed from practice squad
9/6 9/6 9/6 9/6 9/6 9/6 9/6 9/6 9/6 9/6	DT CB QB WR LS S OLB S S RB RB RB TE S TE LLB LLB LLB CB CB CB	Aaron Crawford Khali Dorsey Will Holden Tyler Huntley Jaylon Moore Jordan Richards Chauncey Rivers Nigel Warrior Kristian Welch Ty'Son Williams Eli Wolf Jordan Richards Xavier Grimble Kristian Welch Jordan Richards Sean Culkin Xavier Grimble Terrell Bonds Khali Dorsey Jordan Richards Tavon Young	Signed to practice squad Placed on Practice squad Placed on Practice squad Placed on Practice squad Signed from the practice squad Signed from the practice squad Signed from practice squad Placed on Practice squad Signed from the practice squad Signed from the practice squad
9/6 9/6 9/6 9/6 9/6 9/6 9/6 9/6 9/6 9/6	DT CB G QB WR LS S S OLB S RB RB TE S S TE LLB S TE CB CB S	Aaron Crawford Khalil Dorsey Will Holden Tyler Huntley Jaylon Moore Nick Moore Jordan Richards Chauncey Rivers Nigel Warrior Kristian Welch Ty'Son Williams Eli Wolf Jordan Richards Xavier Grimble Kristian Welch Jordan Richards Sean Culkin Xavier Grimble Terrell Bonds Khalil Dorsey Jordan Richards	Signed to practice squad Signed to practice squad Injured Reserve Activated from practice squad Placed on Practice squad Placed on practice squad Placed on practice squad Signed to practice squad Signed from practice squad Signed from practice squad
9/6 9/6 9/6 9/6 9/6 9/6 9/6 9/6 9/6 9/6 9/6 9/6 9/6 9/6 9/12 9/15 9/12 9/22 9/22 9/27 9/27 9/27 9/20 10/3 10/6	DT CB G QB WR LS S OLB S S RB RB RB TE S TE CB CB CB CB CB CB CB CB CB CB	Aaron Crawford Khalil Dorsey Will Holden Tyler Huntley Jaylon Moore Nick Moore Jordan Richards Chauncey Rivers Nigel Warrior Kristian Welch Ty'Son Williams Eli Wolf Jordan Richards Xavier Grimble Kristian Welch Jordan Richards Sean Culkin Xavier Grimble Terrell Bonds Khalil Dorsey Jordan Richards Tavon Young Marcus Gilchrist Khalil Orsey Jerell Adams	Signed to practice squad Placed on Practice squad Injured Reserve Activated from practice squad Signed to practice squad Placed on Practice squad Injured Reserve Activated from practice squad Signed to practice squad Activated from practice sq
9/6 9/6 9/6 9/6 9/6 9/6 9/6 9/6 9/6 9/6	DT CB G QB WR LS S S CDLB S S TE TE S S TE CB CB S CB CB CB CB CB TE LLB	Aaron Crawford Khali Dorsey Will Holden Tyler Huntley Jaylon Moore Jordan Richards Chauncey Rivers Nigel Warrior Kristian Welch Ty'Son Williams Eli Wolf Jordan Richards Xavier Grimble Kristian Welch Jordan Richards Sean Culkin Xavier Grimble Terrell Bonds Khalil Dorsey Jordan Richards Tavon Young Marcus Gilchrist Khalil Dorsey Jordam Kichards	Signed to practice squad Placed on Practice squad Placed on Practice squad Activated from practice squad Activated from practice squad Signed to practice squad Signed to practice squad Activated from practice squad
9/6 9/6 9/6 9/6 9/6 9/6 9/6 9/6 9/6 9/6	DT CB G QB WR LS S S OLB S S TE TE TE CB CB CB CB CB CB CB CB CB CB CB CB CB	Aaron Crawford Khali Dorsey Will Holden Tyler Huntley Jaylon Moore Nick Moore Jordan Richards Chauncey Rivers Nigel Warrior Kristian Welch Ty'Son Williams Eli Wolf Jordan Richards Xavier Grimble Kristian Welch Jordan Richards Sean Culkin Xavier Grimble Terrell Bonds Khali Dorsey Jordan Richards Tavon Young Marcus Gilchrist Khali Dorsey Jerell Adams Kristian Welch Geno Stone	Signed to practice squad Placed on Practice squad Injured Reserve Activated from practice squad Signed from the practice squad Signed to practice squad Signed from pract
9/6 9/6 9/6 9/6 9/6 9/6 9/6 9/6 9/6 9/6	DT CB Q Q Q Q W R LS S S OLB S S R B R B R B R B R B T E ILB S C B C B C B C B C B C B S C B S S C B S S S S	Aaron Crawford Khalil Dorsey Will Holden Tyler Huntley Jaylon Moore Nick Moore Jordan Richards Chauncey Rivers Nigel Warrior Kristian Welch Ty'Son Williams Eli Wolf Jordan Richards Xavier Grimble Kristian Welch Jordan Richards Sean Culkin Xavier Grimble Terrell Bonds Khalil Dorsey Jordan Richards Tavon Young Marcus Gilchrist Khalil Dorsey Jerell Adams Kristian Welch Geno Stone	Signed to practice squad Placed on Practice squad Placed on Practice squad Signed to practice squad Placed on Practice squad Placed on Practice squad Signed from the practice squad Activated from practice squad Signed from the practice squad Signed from the practice squad Signed from practice squad Activated from practice squad Activated from practice squad Terminated from practice squad Restored to practice squad<
9/6 9/6 9/6 9/6 9/6 9/6 9/6 9/6 9/6 9/6	DT CB G QB WR LS S S OLB S RB RB RB RB RB RB RB CB CB CB CB CB CB CB CB CB C	Aaron Crawford Khali Dorsey Will Holden Tyler Huntley Jaylon Moore Jordan Richards Chauncey Rivers Nigel Warrior Kristian Welch Ty'Son Williams Eli Wolf Jordan Richards Xavier Grimble Kristian Welch Jordan Richards Sean Culkin Xavier Grimble Terrell Bonds Khalil Dorsey Jordan Richards Tavon Young Marcus Gilchrist Khalil Dorsey Jordam Kichards Tavon Young Marcus Gilchrist Khalil Dorsey Jordam Kichards Kristian Welch Geno Stone Trystan Colon-Castillo	Signed to practice squad Placed on Practice squad Placed on Practice squad Activated from practice squad Signed to practice squad Signed to practice squad Activated from practice squad
9/6 9/6 9/6 9/6 9/6 9/6 9/6 9/6 9/6 9/6	DT CB G QB WR LS S OLB S RB RB RB TE S TE TE CB CB CB CB CB CB S CB S C S S C S S S C S S S S S S S S S S S S S	Aaron Crawford Khali Dorsey Will Holden Tyler Huntley Jaylon Moore Nick Moore Jordan Richards Chauncey Rivers Nigel Warrior Kristian Welch Ty'Son Williams Eli Wolf Jordan Richards Xavier Grimble Kristian Welch Jordan Richards Sean Culkin Xavier Grimble Terrell Bonds Khali Dorsey Jordan Richards Tavon Young Marcus Gilchrist Khali Dorsey Jerell Adams Kristian Welch Geno Stone Khali Dorsey Geno Stone Trystan Colon-Castillc Marcus Gilchrist	Signed to practice squad Placed on Practice squad Placed on Practice squad Signed from the practice squad Retrivet from practice squad Signed from the practice squad Signed to practice squad Signed to practice squad
9/6 9/6 9/6 9/6 9/6 9/6 9/6 9/6 9/6 9/6 9/6 9/6 9/6 9/6 9/6 9/6 9/6 9/12 9/12 9/27 9/20 9/27 9/20 10/3 10/6 10/9 10/10 10/112	DT CB G QB WR LS S OLB S RB RB TE S TE CB CB CB CB CB CB CB CB CB CB	Aaron Crawford Khali Dorsey Will Holden Tyler Huntley Jaylon Moore Nick Moore Orden Richards Chauncey Rivers Nigel Warrior Kristian Welch Ty'Son Williams Eli Wolf Jordan Richards Xavier Grimble Kristian Welch Jordan Richards Sean Culkin Xavier Grimble Terrell Bonds Khalil Dorsey Jordan Richards Tavon Young Marcus Gilchrist Khalil Dorsey Jerell Adams Kristian Welch Geno Stone Khalil Dorsey Geno Stone Trystan Colon-Castillo Marcus Gilchrist Otaro Alaka	Signed to practice squad Placed on Practice squad Injured Reserve Activated from practice squad Signed from the practice squad Signed to practice squad Signed to practice squad Signed from the practice squad Signed from practice squad Signed from practice squad Signed from practice squad Restored to practice squad
9/6 9/6 9/6 9/6 9/6 9/6 9/6 9/6 9/6 9/6 9/6 9/6 9/6 9/12 9/12 9/12 9/27 9/20 10/3 10/6 10/9 10/10 10/12 10/12	DT CB G QB WR LS S OLB S RB RB RB RB RB RB RB RB CB CB CB CB CB CB CB CB CB C	Aaron Crawford Khali Dorsey Will Holden Tyler Huntley Jaylon Moore Jordan Richards Chauncey Rivers Nigel Warrior Kristian Welch Ty'Son Williams Eli Wolf Jordan Richards Xavier Grimble Kristian Welch Jordan Richards Sean Culkin Xavier Grimble Terrell Bonds Khalil Dorsey Jordan Richards Tavon Young Marcus Gilchrist Khalil Dorsey Jordam Kichards Tavon Young Marcus Gilchrist Khalil Dorsey Jordam Kichards Tavon Young Marcus Gilchrist Khalil Dorsey Jorel Adams Kristian Welch Geno Stone Trystan Colon-Castillo Marcus Gilchrist Otaro Alaka	Signed to practice squad Placed on Practice squad Placed on Practice squad Activated from practice squad Signed to practice squad Activated from practice squad Activated from practice squad Activated from practice squad Cativated from practice squad Restored to practice squad Restored to practice squad
9/6 9/6 9/6 9/6 9/6 9/6 9/6 9/6 9/6 9/6 9/6 9/6 9/6 9/6 9/12 9/12 9/27 9/27 9/27 9/27 9/27 9/27 9/27 9/27 9/27 9/20 10/6 10/6 10/10 10/112 10/12 10/12	DT CB G QB WR LS S S OLB S RB RB TE S TE TE TE CB CB CB CB CB CB CB S CB CB CB S CB CB S CC S S CC S S	Aaron Crawford Khali Dorsey Will Holden Tyler Huntley Jaylon Moore Jordan Richards Chauncey Rivers Nigel Warrior Kristian Welch Ty'Son Williams Eli Wolf Jordan Richards Xavier Grimble Kristian Welch Jordan Richards Sean Culkin Xavier Grimble Terrell Bonds Khali Dorsey Jordan Richards Tavon Young Marcus Gilchrist Khalil Dorsey Jerell Adams Kristian Welch Geno Stone Khali Dorsey Geno Stone Trystan Colon-Castillo Marcus Gilchrist Otaro Alaka Trystan Colon-Castillo Marcus Gilchrist	Signed to practice squad Placed on Practice squad Signed from the practice squad Signed from the practice squad Signed to practice squad Signed to practice squad Signed from the practice squad Activated from practice squad Restored to practice squad Waived Signed from the practice squad
9/6 9/6 9/6 9/6 9/6 9/6 9/6 9/6 9/6 9/6 9/6 9/6 9/6 9/6 9/6 9/6 9/6 9/12 9/12 9/27 9/20 9/27 9/20 9/27 9/20 9/27 9/30 10/3 10/6 10/9 10/10 10/12 10/12 10/12 10/17 10/17	DT CB G G QB WR LS S OLB S RB RB TE TE CB CB CB CB CB CB CB CB CB CB	Aaron Crawford Khali Dorsey Will Holden Tyler Huntley Jaylon Moore Nick Moore Jordan Richards Chauncey Rivers Nigel Warrior Kristian Welch Ty'Son Williams Eli Wolf Jordan Richards Xavier Grimble Kristian Welch Jordan Richards Sean Culkin Xavier Grimble Terrell Bonds Khalil Dorsey Jordan Richards Tavon Young Marcus Gilchrist Khalil Dorsey Jerell Adams Kristian Welch Geno Stone Khalil Dorsey Geno Stone Trystan Colon-Castillo Marcus Gilchrist Otaro Alaka Trystan Colon-Castillo Marcus Gilchrist Kristian Welch	Signed to practice squad Placed on Practice squad Injured Reserve Activated from practice squad Signed from the practice squad to the 53-man roster Placed on Injured Reserve Signed from practice squad Terminated from practice squad Waived Signed from the practice squad Activated from practice squad Activated from pra
9/6 9/6 9/6 9/6 9/6 9/6 9/6 9/6 9/6 9/6 9/6 9/6 9/6 9/6 9/12 9/12 9/27 9/27 9/27 9/27 9/27 9/27 9/27 9/27 9/27 9/20 10/6 10/6 10/10 10/112 10/12 10/12	DT CB QQ QB WR LS S OLB S RB RB RB TE S S TE LLB S CB CB CB CB CB CB CB CB CB CB	Aaron Crawford Khali Dorsey Will Holden Tyler Huntley Jaylon Moore Jordan Richards Chauncey Rivers Nigel Warrior Kristian Welch Ty'Son Williams Eli Wolf Jordan Richards Xavier Grimble Kristian Welch Jordan Richards Sean Culkin Xavier Grimble Terrell Bonds Khali Dorsey Jordan Richards Tavon Young Marcus Gilchrist Khalil Dorsey Jerell Adams Kristian Welch Geno Stone Khali Dorsey Geno Stone Trystan Colon-Castillo Marcus Gilchrist Otaro Alaka Trystan Colon-Castillo Marcus Gilchrist	Signed to practice squad Placed on Practice squad Signed from the practice squad Signed from the practice squad Signed to practice squad Signed to practice squad Signed from the practice squad Activated from practice squad Restored to practice squad Waived Signed from the practice squad
9/6 9/6 9/6 9/6 9/6 9/6 9/6 9/6 9/6 9/6 9/6 9/6 9/6 9/6 9/12 9/13 9/12 9/27 9/20 10/10 10/12 10/12 <	DT CB G QB WR LS S S OLB S RB RB TE TE TE TE CB CB CB CB CB CB CB CB CB CB CB CB CB	Aaron Crawford Khali Dorsey Will Holden Tyler Huntley Jaylon Moore Jordan Richards Chauncey Rivers Nigel Warrior Kristian Welch Ty'Son Williams Eli Wolf Jordan Richards Xavier Grimble Kristian Welch Jordan Richards Sean Culkin Xavier Grimble Terrell Bonds Khalil Dorsey Jordan Richards Tavon Young Marcus Gilchrist Khalil Dorsey Jordan Richards Tavon Young Marcus Gilchrist Khalil Dorsey Jordan Richards Tavon Young Marcus Gilchrist Khalil Dorsey Jordan Richards Trystan Colon-Castillo Marcus Gilchrist Otaro Alaka Trystan Colon-Castillo Marcus Gilchrist Kristian Welch Brandon Williams	Signed to practice squad Signed to practice squad Activated from practice squad Placed on Practice squad Activated from practice squad Placed on Practice squad Signed to practice squad Activated from practice squad Signed to practice squad Placed on Practice squad Activated from practice squad Activated from practice squad Activated from practice squad Placed on Practice squad Activated from practice squad Ac
9/6 9/6 9/6 9/6 9/6 9/6 9/6 9/6 9/6 9/6 9/6 9/6 9/6 9/10 9/11 9/12 9/12 9/12 9/27 9/20 10/10 10/10 10/11	DT CB G QB WR LS S S OLB S RB RB TE TE TE TE CB CB CB CB CB CB CB CB CB CB CB CB CB	Aaron Crawford Khali Dorsey Will Holden Tyler Huntley Jaylon Moore Jordan Richards Chauncey Rivers Nigel Warrior Kristian Welch Jordan Richards Xavier Grimble Kristian Welch Jordan Richards Sean Culkin Xavier Grimble Terrell Bonds Khalil Dorsey Jordan Richards Sean Culkin Xavier Grimble Terrell Bonds Khalil Dorsey Jordan Richards Tavon Young Marcus Gilchrist Khalil Dorsey Jordam Kichards Tavon Young Marcus Gilchrist Khalil Dorsey Jorel Adams Kristian Welch Geno Stone Trystan Colon-Castillo Marcus Gilchrist Otaro Alaka Dravon Gilchrist Charo Gon-Castillo Nate Hairston Marcus Gilchrist Kristian Welch Brandon Williams Anthony Averett	Signed to practice squad Placed on Practice squad Placed on Practice squad Signed from the practice squad Activated from practice squad Activated from practice squad Activated from practice squad Cativated from practice squad Activated from practice squad Cativated from practice squad Signed for the practice squad

TRANSACTIONS

10/27 S	Marcus Gilchrist	Terminated from exection around	11/28 DB	Pierre Desir	Signed to practice squad
-		Terminated from practice squad	11/28 CB	Khalil Dorsey	Placed on Reserve/COVID-19
10/27 WR	Dez Bryant	Signed to practice squad	11/28 OLB	Jaylon Ferguson	Placed on Reserve/COVID-19
10/31 CB	Terrell Bonds	Activated from practice squad	11/28 G/T	D.J. Fluker	Placed on Reserve/COVID-19
10/31 ILB	Kristian Welch	Activated from practice squad			
11/2 CB	Marlon Humphrey	Placed on Reserve/COVID-19	11/28 G	Will Holden	Placed on Practice Squad Reserve/COVID-19
11/3 CB	Terrell Bonds	Placed on Reserve/COVID-19	11/28 T	Jake Rodgers	Signed to the 53-man roster
11/3 OLB	Tyus Bowser	Placed on Reserve/COVID-19	11/28 DT	Ĵ	on Placed on Reserve/COVID-19
11/3 S	DeShon Elliott	Placed on Reserve/COVID-19	11/28 CB	Tavon Young	Placed on Reserve/COVID-19
11/3 ILB	L.J. Fort	Placed on Reserve/COVID-19	11/30 TE	Mark Andrews	Placed on Reserve/COVID-19
11/3 TE	Xavier Grimble	Restored to practice squad	11/30 CB	Terrell Bonds	Placed on Reserve/COVID-19
11/3 ILB	Malik Harrison	Placed on Reserve/COVID-19	11/30 OLB	Jaylon Ferguson	Activated off Reserve/COVID-19
11/3 OLB	Matthew Judon	Placed on Reserve/COVID-19	11/30 G/T	D.J. Fluker	Activated off Reserve/COVID-19
11/3 G/T	Tyre Phillips	Placed on Injured Reserve	11/30 CB	Davontae Harris	Signed to the 53-man roster
11/3 ILB	Patrick Queen	Placed on Reserve/COVID-19	11/30 OLB	Matthew Judon	Placed on Reserve/COVID-19
11/3 T	Ronnie Stanley	Placed on Injured Reserve	11/30 CB	Iman Marshall	Activated off Reserve/COVID-19
11/3 TE	Eli Wolf	Placed on Practice Squad Injured Reserve	11/30 G/T	Tyre Phillips	Activated from Injured Reserve/Designated for Return
11/5 OLB	Matthew Judon	Activated off Reserve/COVID-19	11/30 WR	Willie Snead IV	Placed on Reserve/COVID-19
11/7 CB	Terrell Bonds	Restored to the practice squad from the Reserve/COVID-19 list	11/30 DT	Broderick Washingto	on Activated off Reserve/COVID-19
11/7 CB	Terrell Bonds	Signed from the practice squad to the 53-man roster	12/1 CB	Khalil Dorsey	Activated off Reserve/COVID-19
11/7 OLB	Tyus Bowser	Activated off Reserve/COVID-19	12/1 QB	Trace McSorley	Activated off Reserve/COVID-19
11/7 WR	Dez Bryant	Activated from practice squad	12/1 DT	Brandon Williams	Activated off Reserve/COVID-19
11/7 S	DeShon Elliott	Activated off Reserve/COVID-19	12/1 DT 12/1 CB	Tavon Young	Activated off Reserve/COVID-19
			12/1 OB 12/2 OLB	Aaron Adeoye	Activated from practice squad as a COVID-19 replacement
11/7 ILB	L.J. Fort	Activated off Reserve/COVID-19	12/2 OLB 12/2 DT	Aaron Crawford	Activated from practice squad as a COVID-19 replacement
11/7 ILB	Malik Harrison	Activated off Reserve/COVID-19	12/2 DT 12/2 TE	Sean Culkin	Activated from practice squad as a COVID-19 replacement
	S Chris Moore	Placed on Injured Reserve	12/2 QB	Tyler Huntley	Activated from practice squad as a COVID-19 replacement
11/7 ILB	Patrick Queen	Activated off Reserve/COVID-19	12/2 QB 12/2 LS	Nick Moore	
11/7 S	Geno Stone	Activated from practice squad	12/2 LS 12/2 G/T		Activated from practice squad as a COVID-19 replacement
11/7 ILB	Kristian Welch	Signed from the practice squad to the 53-man roster		R.J. Prince	Activated from practice squad as a COVID-19 replacement
11/10 DB	Nate Brooks	Signed to practice squad		Chauncey Rivers	Activated from practice squad as a COVID-19 replacement
11/10 CB	Khalil Dorsey	Placed on Injured Reserve	12/2 S	Geno Stone	Placed on Reserve/COVID-19
11/10 G/T	R.J. Prince	Signed to practice squad	12/2 TE	Eric Tomlinson	Activated from practice squad as a COVID-19 replacement
11/10 CB	Tramon Williams	Signed free agent	12/2 RB	Ty'Son Williams	Activated from practice squad as a COVID-19 replacement
11/11 CB	Marlon Humphrey	Activated off Reserve/COVID-19	12/2 TE	Luke Willson	Activated from practice squad as a COVID-19 replacement
11/12 CB	Iman Marshall	Placed on Reserve/COVID-19	12/4 CB	Anthony Averett	Activated from Injured Reserve/Designated for Return
11/14 S	Geno Stone	Activated from practice squad	12/4 RB	Tommy Bohanon	Signed to practice squad
11/17 CB	Terrell Bonds	Placed on Injured Reserve	12/4 TE	Sean Culkin	Placed on Practice Squad Injured Reserve
11/17 TE	Nick Boyle	Placed on Injured Reserve	12/4 RB	J.K. Dobbins	Activated off Reserve/COVID-19
11/17 S	Geno Stone	Signed from the practice squad to the 53-man roster	12/4 G	Parker Ehinger	Signed to practice squad
11/17 TE	Luke Willson	Signed to practice squad	12/4 QB	Robert Griffin III	Placed on Injured Reserve
11/18 CB	Davontae Harris	Acquired off waivers (Den.)	12/4 DT	Braxton Hoyett	Signed to practice squad
11/20 TE	Xavier Grimble	Terminated from practice squad	12/4 OLB	Pernell McPhee	Activated off Reserve/COVID-19
11/20 OB	Trace McSorley	Placed on Reserve/COVID-19	12/4 G/C	Patrick Mekari	Activated off Reserve/COVID-19
11/21 WR	Dez Bryant	Activated from practice squad	12/4 WR/R	S Chris Moore	Activated from Injured Reserve/Designated for Return
11/21 G	Will Holden	Activated from practice squad	12/4 C/G	Matt Skura	Activated off Reserve/COVID-19
11/21 TE	Luke Willson	Activated from practice squad	12/4 TE	Luke Willson	Signed from the practice squad to the 53-man roster
11/23 RB	J.K. Dobbins	Placed on Reserve/COVID-19	12/5 DE	Calais Campbell	Activated off Reserve/COVID-19
11/23 RB	Mark Ingram II	Placed on Reserve/COVID-19	12/5 RB	Mark Ingram II	Activated off Reserve/COVID-19
11/23 KB 11/23 G/T	Tyre Phillips	Designated for Return off Injured Reserve	12/5 DE	Jihad Ward	Activated off Reserve/COVID-19
11/23 G/T 11/23 TE	Eric Tomlinson	· · · · · · · · · · · · · · · · · · ·	12/7 RB	Tommy Bohanon	Terminated from practice squad
11/23 TE 11/23 DT	Brandon Williams	Signed to practice squad	12/7 LS	Morgan Cox	Activated off Reserve/COVID-19
		Placed on Reserve/COVID-19	12/7 DB	Pierre Desir	Activated from practice squad
11/24 OLB	Pernell McPhee	Placed on Reserve/COVID-19	12/7 DB 12/7 QB	Lamar Jackson	Activated off Reserve/COVID-19
11/25 DE	Calais Campbell	Placed on Reserve/COVID-19	12/7 QD 12/7 DT	Justin Madubuike	Activated off Reserve/COVID-19
11/25 G/C	Patrick Mekari	Placed on Reserve/COVID-19		L Patrick Ricard	Activated off Reserve/COVID-19
11/25 T	Jake Rodgers	Acquired off waivers (Den.)			
11/25 C/G	Matt Skura	Placed on Reserve/COVID-19	12/7 T 12/7 TE	Jake Rodgers	Waived
11/26 DE	Jihad Ward	Placed on Reserve/COVID-19		Eric Tomlinson	Activated from practice squad
11/27 LS	Morgan Cox	Placed on Reserve/COVID-19	12/9 TE	Mark Andrews	Activated off Reserve/COVID-19
11/27 QB	Lamar Jackson	Placed on Reserve/COVID-19	12/9 G	Will Holden	Restored to the practice squad from Reserve/COVID-19
11/27 DT	Justin Madubuike	Placed on Reserve/COVID-19	12/9 OLB	Matthew Judon	Activated off Reserve/COVID-19
	L Patrick Ricard	Placed on Reserve/COVID-19			
11/28 WR	Dez Bryant	Signed from the practice squad to the 53-man roster			

39

2020 STATISTICS

WON 7, LOST 5						IEAD COAC	NU 101		
09/13 09/20 09/28 10/04 10/11 10/18 11/01 11/08 11/15 11/22 12/02 12/08 TEAM STATISTICS	W W W W U U U U U W		38-6 33-16 20-34 31-17 27-3 30-28 24-28 24-10 17-23 24-30 (14-19 34-17	<u>(</u> 0T)	Cleveland at Houston Kansas Cit at Washing Cincinnati at Philadel Pittsburgh at Indianap at New Eng Tennessee at Pittsbur Dallas	y y phia polis gland gh	5,5	500 145	OPP.
FIRST DOWNS Rushing Passing Penalty Third Down-M Third Down-M Fourth Down Fourth Down Fourth Down TOTAL NET YARDS Avg. Per Gam Total Plays Avg. Per Gam Total Rushes Avg. Per Rust NET YARDS RUSHI Avg. Per Gam Sacked/YardS Gross Yards Attempts/Con Pct. of Comp Had Intercept PUNTS/AVERAGE Net Punting A PUNT RETURN/AV KICKOFF RETURN/ INTERCEPTION RE PENALTIES/YARDS FUMBLES/BALL LC TOUCHDOWNS Rushing Passing Returns EXTRA POINTS/AT	lade/Att fficiency Made/At Efficienc s e NG e S Lost NG e S Lost npletions ed verage G. AVG. TURN/A' S DST	y VG.				68/ 43 64 4, 33 2, 10 2, 11 277 2, 314(4) 63 45/4 21, 17/2 77 6/ 1	227 108 105 14 1456 8.6% 9.714 1.3% 9.88.3 5.55 028 69.0 392 5.2 031 158 1.1% 9.9 45.1 198 8.3.1% 9.45.1 198 8.3.1%		263 70 167 26 53/148 35.8% 12/27 44.4% 4,052 337.7 786 5.2 1,339 111.0 307 4.4 2,713 226.1 28/214 2,927 157/299 65.4% 7 46/46.9 28/214 28/214 28/214 28/214 28/214 28/214 28/214 28/214 28/214 28/214 28/214 28/214 28/214 21/21 21/
AVG. TIME OF POS	SESSIO	N	01			30	0:32	07	29:28
* SCORE BY PERIO TEAM OPPONENTS	05		Q1 78 42	Q2 103 73	Q3 58 33	Q4 77 77		0T 0 6	PTS 316 231
SCORING J. Tucker M. Andrews J. Dobbins M. Brown G. Edwards L. Jackson W. Snead IV M. Boykin N. Boyle M. Ingram II C. Clark D. Duvernay L. Fort P. Queen P. Ricard TEAM OPPONENTS	TD 0 4 4 4 3 2 2 2 2 1 1 1 1 1 1 3 6 28	RU 0 4 0 4 4 4 0 0 0 0 0 0 0 0 0 0 0 0 0	42 PA 0 6 0 4 0 0 3 2 2 0 0 0 0 0 0 1 8 17	RT 0 0 0 0 0 0 0 0 0 0 0 0 0 0 0 0 0 0 0	33 K-PAT 35/35 0/0 15/35 18/22	FG 21/23 0/0 0/0 0/0 0/0 0/0 0/0 0/0 0/0 0/0 0/	2PT 0 0 0 0 0 0 0 0 0 0 0 0 0 0 0 0 0 0 0	S 0 0 0 0 0 0 0 0 0 0 0 0 0	231 PTS 98 36 26 24 24 24 12 12 12 12 6 6 6 6 6 6 6 316 231

* RUSHING	NO.	YDS		VG	LONG	TD
L. Jackson G. Edwards	116 101	669 487		5.8 4.8	50t 36	4
J. Dobbins	83	407		4.0 5.4	44	4
M. Ingram II	63	260		4.1	30t	2
R. Griffin III	12	69		5.8	39	0
D. Duvernay	2	41		0.5	42	0
J. Hill T. McSorley	9 3	35 16		3.9 5.3	19 9	0 0
M. Brown	1	1		1.0	1	Ő
M. Skura	1	(0.0	0	Ō
P. Ricard	1	-1		1.0	-1	0
TEAM	392	2,028		5.2 4.4	50t 74	14
OPPONENTS * RECEIVING	301 TAR	1,339 NO.			74 LONG	8 TD
M. Brown	75	41	YDS 555	AVG 13.5	70t	4
M. Andrews	60	38	454	11.9	31t	6
W. Snead IV	40	28	379	13.5	34	3
D. Duvernay	24	19	201	10.6	39	0
J. Dobbins M. Boykin	22 26	17 15	103 191	6.1 12.7	19 38t	0 2
M. Boykin N. Boyle	17	14	113	8.1	21	2
P. Ricard	9	7	35	5.0	9	1
M. Ingram II	8	6	50	8.3	18	0
D. Bryant	7	4	28	7.0	16	0
J. Hill G. Edwards	4 7	4 3	12 42	3.0 14.0	6 31	0 0
J. Proche II	3	3 1	42 14	14.0	31 14	0
L. Willson	3	1	12	12.0	12	Ő
TEAM	305	198	2,189	11.1	70t	18
OPPONENTS	439	299	2,927	9.8	50	17
* INTERCEPTIONS M. Peters	NO. 3	<u>YDS</u> 17		VG 5.7	LONG 12	TD 0
T. Bowser	2	36		5.7 8.0	25	0
M. Humphrey	1	8		8.0	8	Ő
P. Queen	1	Û		0.0	0	0
TEAM	7	61		8.7	25	0
OPPONENTS	9	58		6.4	33t	2
* OFFENSIVE FUMBLES		FUM	LST		REC	TD
L. Jackson R. Griffin III		7 1	3 1		3 0	0 0
G. Edwards		1	1		Ö	Ő
P. Ricard		1	1		0	Ō
J. Smith		0	0		1	0
C. Clark		1	0		1	0
M. Peters M. Skura		1 4	0 0		0 0	0 0
N. Boyle		0	0		1	0
M. Ingram II		Õ	õ		2	Õ
W. Snead IV		1	0		0	0
M. Andrews		2	0		0	0
J. Dobbins TEAM		0 19	0 6		<u>1</u> 9	<u> </u>
OPPONENTS		24	11		4	Ő
* PUNTING	NO.	YDS AV			IN LG	В
S. Koch		2,028 45			20 59	0
TEAM		2,028 45			20 59 13 66	0
OPPONENTS * PUNT RETURNS	46 2 RET	2,157 46 FC	.9 41.3 YDS	AVG	13 66 LONG	0 TD
J. Proche II	21	16	175	8.3	17	TD 0
TEAM	21	16	175	8.3	17	0
OPPONENTS	15	17	71	4.7	11	0
* KICKOFF RETURNS	NO.	YDS		VG	LONG	TD
D. Duvernay	16	468		9.3	93t	1
M. Brown TEAM	1 17	30 498		0.0 9.3	30 93t	<u> </u>
OPPONENTS	22	498		9.3 2.0	66	0
* FIELD GOALS	1-19	20-29)-39	40-49	50+
J. Tucker	0/0	6/6	1	5/6	8/8	2/3
TEAM OPPONENTS	0/0	6/6		5/6	8/8	2/3
	0/0	4/4		3/3	6/9	0/4

J. Tucker: (41G) (32G, 39G, 47G, 20G) (26G, 42G) (46G) (46G, 61WR, 39G) (46G, 55G, 46G) (51G) (48G) (24G) (30G, 27G, 29G) (-) (36WL, 35G, 22G) (-) (36WL, 35G, 22G) (-) (36WL, 35G, 22G) (25G, 27G) (31G, 40WR, 53WL, 52WR) (-) (36WL, 35G, 22G) (25G, 27G) (31G, 40WR, 53WL, 52WR)

2-Pt Conv: J. Dobbins 1, TM 1-1, OPP 3-5

SACKS: C. Campbell 4.0, M. Judon 4.0, M. Humphrey 2.5, D. Elliott 2.5, T. Bowser 2.0, P. Queen 2.0, J. Ferguson 2.0, P. McPhee 2.0, J. Ward 2.0, C. Clark 1.5, J. Smith 1.0, M. Peters 1.0, Y. Nackawa 1.0, C. Paard 0.5, TM 22.0, ODD 27.0

Ngakoue 1.0, C. Board 0.5, TM 28.0, UPP 27.0												
* PASSING	ATT	CMP	YDS	CMP%	YDS/ATT	TD	TD%	INT	INT%	LONG	SACK/LOST	RATING
L. Jackson	293	187	2,055	63.8	7.0	17	5.8	7	2.4	47	24/138	93.9
R. Griffin III	14	8	42	57.1	3.0	0	0.0	2	14.3	9	3/20	22.6
T. McSorley	6	2	77	33.3	12.8	1	16.7	0	0.0	70t	0/0	121.5
S. Koch	1	1	15	100.0	15.0	0	0.0	0	0.0	15	0/0	118.8
TEAM	314	198	2,189	63.1	7.0	18	5.7	9	2.9	70t	27/158	90.8
OPPONENTS	457	299	2,927	65.4	6.4	17	3.7	7	1.5	50	28/214	89.3

DEFENSIVE & SPECIAL TEAMS STATISTICS

2020 REGULAR SEASON BALTIMORE RAVENS DEFENSIVE STATS (THROUGH WEEK 13)														
PLAYER	TOTAL	SOLO	ASST.	SACKS/YDS.	TFL	QBH	FR	FF	INT./YDS.	PD				
Queen, Patrick	83	54	29	2.0/13.0	5	6	2	2	1/0	2				
Clark, Chuck	75	44	31	1.5/11.0	3	3	3	2	0/0	1				
Humphrey, Marlon	64	55	9	2.5/14.5	3	4	0	6	1/8	7				
Elliott, DeShon	62	42	20	2.5/14.0	3	5	0	2	0/0	3				
Peters, Marcus	46	41	5	1.0/10.0	1	1	2	3	3/17	8				
Wolfe, Derek	44	17	27	0.0/0.0	5	3	0	0	0/0	0				
Fort, L.J.	37	25	12	0.0/0.0	2	1	2	1	0/0	2				
Judon, Matthew	33	22	11	4.0/37.0	6	17	0	0	0/0	2				
Harrison, Malik	32	18	14	0.0/0.0	1	0	0	0	0/0	1				
McPhee, Pernell	30	24	6	2.0/14.0	2	11	0	0	0/0	1				
Ferguson, Jaylon	28	19	9	2.0/25.0	7	5	1	0	0/0	0				
Campbell, Calais	26	17	9	4.0/27.5	5	10	0	0	0/0	6				
Smith, Jimmy	26	22	4	1.0/1.0	2	1	1	0	0/0	1				
Bowser, Tyus	23	11	12	2.0/23.0	3	12	0	0	2/36	4				
Williams, Brandon	22	13	9	0.0/0.0	1	1	0	0	0/0	1				
Board, Chris	18	10	8	0.5/1.0	0	2	0	1	0/0	1				
Averett, Anthony	17	14	3	0.0/0.0	0	0	0	0	0/0	2				
Ward, Jihad	13	5	8	2.0/15.0	3	6	0	0	0/0	0				
Ellis, Justin	12	6	6	0.0/0.0	0	0	0	0	0/0	1				
Madubuike, Justin	11	6	5	0.0/0.0	0	1	0	0	0/0	0				
Ngakoue, Yannick	6	6	0	1.0/8.0	0	1	0	1	0/0	1				
Williams, Tramon	6	4	2	0.0/0.0	0	2	0	0	0/0	0				
Bonds, Terrell	5	5	0	0.0/0.0	0	0	0	0	0/0	0				
Gilchrist, Marcus	3	3	0	0.0/0.0	0	0	0	0	0/0	0				
Harris, Davontae	3	3	0	0.0/0.0	0	0	0	0	0/0	1				
Levine Sr., Anthony	2	2	0	0.0/0.0	0	0	1	0	0/0	0				
Washington, Broderick	2	0	2	0.0/0.0	0	0	0	0	0/0	0				
Young, Tavon	2	2	0	0.0/0.0	0	0	0	0	0/0	0				
Crawford, Aaron	1	0	1	0.0/0.0	0	0	0	0	0/0	0				
Dorsey, Khalil	1	1	0	0.0/0.0	0	0	0	0	0/0	0				
TOTALS	733	491	242	28.0/214.0	52	92	12	18	7/61	45				

ASST.=Assist, TFL=Tackle for a Loss, INT.=Interception, FR=Fumble Recovery, FF=Forced Fumble, PD=Pass Defense

2020 RAVENS SPECIAL TEAMS													
POS.	PLAYER	TTL.	SOLO	ASST.	FF	FR	BL						
RB	Hill, Justice	8	5	3	1	0	0						
ILB	Board, Chris	6	5	1	0	0	0						
ILB	Harrison, Malik	6	3	3	0	0	0						
ILB	Fort, L.J.	5	3	2	0	0	0						
DB/LB	Levine Sr., Anthony	3	1	2	0	1	0						
S	Richards, Jordan	3	2	1	0	0	0						
ILB	Welch, Kristian	3	2	1	0	0	0						
LS	Cox, Morgan	2	1	1	0	0	0						
CB	Harris, Davontae	2	2	0	1	0	0						
ILB	Alaka, Otaro	1	0	1	0	0	0						
СВ	Bonds, Terrell	1	1	0	0	0	0						
WR	Boykin, Miles	1	1	0	0	0	0						
СВ	Dorsey, Khalil	1	1	0	0	0	0						
WR/RS	Moore, Chris	1	1	0	0	0	0						
ILB	Queen, Patrick	1	1	0	0	0	0						
К	Tucker, Justin	1	1	0	0	0	0						
СВ	Williams, Tramon	1	0	1	0	0	0						
	TOTALS	46	30	16	2	1	0						

DEFENSIVE STATS BY RANK														
SACKS		INTERCEPTIONS		TACKLES FOR LO	SS	PASSES DEFENSE	ED	QBH						
PLAYER	NO.	PLAYER	NO.	PLAYER	NO.	PLAYER	NO.	PLAYER	NO.					
Campbell, Calais	4.0	Peters, Marcus	3	Ferguson, Jaylon	7	Peters, Marcus	8	Judon, Matthew	17					
Judon, Matthew	4.0	Bowser, Tyus	2	Judon, Matthew	6	Humphrey, Marlon	7	Bowser, Tyus	12					
Elliott, DeShon	2.5	Humphrey, Marlon	1	Campbell, Calais	5	Campbell, Calais	6	McPhee, Pernell	11					
Humphrey, Marlon	2.5	Queen, Patrick	1	Queen, Patrick	5	Bowser, Tyus	4	Campbell, Calais	10					
Bowser, Tyus	2.0			Wolfe, Derek	5	Elliott, DeShon	3	Queen, Patrick	6					
Ferguson, Jaylon	2.0			Bowser, Tyus	3	Averett, Anthony	2	Ward, Jihad	6					
McPhee, Pernell	2.0			Clark, Chuck	3	Fort, L.J.	2	Elliott, DeShon	5					
Queen, Patrick	2.0			Elliott, DeShon	3	Judon, Matthew	2	Ferguson, Jaylon	5					
Ward, Jihad	2.0			Humphrey, Marlon	3	Queen, Patrick	2	Humphrey, Marlon	4					
Clark, Chuck	1.5			Ward, Jihad	3	Board, Chris	1	Clark, Chuck	3					
Ngakoue, Yannick	1.0			Fort, L.J.	2	Clark, Chuck	1	Wolfe, Derek	3					
Peters, Marcus	1.0			McPhee, Pernell	2	Ellis, Justin	1	Board, Chris	2					
Smith, Jimmy	1.0			Smith, Jimmy	2	Harris, Davontae	1	Williams, Tramon	2					
Board, Chris	0.5			Harrison, Malik	1	Harrison, Malik	1	Fort, L.J.	1					
				Peters, Marcus	1	McPhee, Pernell	1	Madubuike, Justin	1					
				Williams, Brandon	1	Ngakoue, Yannick	1	Ngakoue, Yannick	1					
						Smith, Jimmy	1	Peters, Marcus	1					
						Williams, Brandon	1	Smith, Jimmy	1					
								Williams, Brandon	1					

FORCED FUMBLES		FUMBLE RECOVER	ES		
PLAYER	NO.	PLAYER	NO.		
Humphrey, Marlon	6	Clark, Chuck	3		
Peters, Marcus	3	Fort, L.J.	2		
Clark, Chuck	2	Peters, Marcus	2		
Elliott, DeShon	2	Queen, Patrick	2		
Queen, Patrick	2	Ferguson, Jaylon	1		
Board, Chris	1	Levine Sr., Anthony	1		
Fort, L.J.	1	Smith, Jimmy	1		
Ngakoue, Yannick	1				

GAME-BY-GAME OFFENSE

			202	0 REGUL	AR SEAS	SON RA	VENS GA	ME-BY-	GAME O	FFENSE							
	09/13	09/20 @	09/28	10/04 @	10/11	10/18	11/01	11/08	11/15	11/22	12/02	12/08	12/14 @	12/20	12/27	01/03 @	
	CLE	HÕU	KC	WĂS	CIN	@ PHI	PIT	@ IND	@ NE	TEN	@ PIT	DAL	@ CLE	JAX	NYG	CIN	Totals
FIRST DOWNS Total	23	23	16	18	17	17	25	19	19	21	10	19					227
Rushing	7	11	8	7	6	7	13	9	7	9	8	16					108
Passing Penalty	16 0	11 1	5 3	10 1	10 1	10 0	11 1	9 1	11 1	9 3	1 1	2 1					105 14
THIRD DOWNS	Ū		•			Ū				•	•						••
Attempts	11 6	14 5	9 3	11 5	15 7	16	15 8	13 5	13 6	15 9	13 3	11 5					156
Converted Percentage	54.5%	35.7%	33.3%	45.5%	, 46.7%	6 37.5%	。 53.3%	38.5%	46.2%	9 60.0%	3 23.1%	45.5%					68 43.6%
FOURTH DOWNS	_	_		_				_			_						
Attempts Converted	0 0	2 2	1 0	2 2	1 0	0 0	2 1	1 1	3 1	0 0	1 1	1 1					14 9
Percentage	Õ	100.0%	0.0%	100.0%	0.0%	Ö	50.0%	100.0%	33.3%	Ö	100.0%	100.0%					64.3%
TOT. OFFENSE	201	407	000	250	220	255	457	244	257	200	010	401					4.050
Net Yards Plays	381 58	407 65	228 53	350 56	332 62	355 67	457 79	266 63	357 64	306 63	219 49	401 54					4,059 733
Avg./Play	6.6	6.3	4.3	6.3	5.4	5.3	5.8	4.2	5.6	4.9	4.5	7.4					5.5
RUSHING Net Yards	111	230	158	144	161	182	265	110	115	129	129	294					2,028
Rush. Att.	30	37	21	32	24	37	47	38	28	33	28	37					392
Avg./Att.	3.7	6.2	7.5	4.5	6.7	4.9	5.6	2.9	4.1	3.9	4.6	7.9					5.2
PASSING Net Yards	270	177	70	206	171	173	192	156	242	177	90	107					2,031
Attempts	26	24	28	23	37	27	28	23	34	29	18	17					314
Completions Completion Pct	21 80.8%	18 75.0%	15 53.6%	15 65.2%	19 51.4%	16 59.3%	13 46.4%	19 82.6%	24 70.6%	17 58.6%	9 50.0%	12 70.6%					198 63.1%
Avg. Gain Per Pass Play	9.6	6.3	2.2	8.6	4.5	5.8	6.0	6.2	6.7	5.9	4.3	6.3					6.0
Intercepted Cross Verde	0 284	0 204	0 97	2 208	1 180	0 186	2 208	0 170	1 249	1 186	1 110	1 107					9 2,189
Gross Yards Sacked	2.0	4.0	4.0	1.0	1.0	3.0	4.0	2.0	2.0	1.0	3.0	0.0					27.0
Yards Lost	14	27	27	2	9	13	16	14	7	9	20	0					158
PENALTIES Number	7	3	6	5	4	12	9	5	8	6	7	4					76
Yards	66	21	45	30	25	132	110	55	64	81	86	23					738
FUMBLES	2	0	3	0	0	2	4	3	3	0	1	1					19
Number Lost	1	0	1	0	0	0 0	2	1	0	0	1	0					6
PUNTING	105		4.47		4 7 7	005	440		454	107	0.01						
Yards Punts	125 3	94 2	147 3	141 3	177 4	325 7	119 3	268 6	151 3	126 3	321 7	34 1					2,028 45
Net Avg.	41.3	42.0	46.7	48.0	38.3	43.6	38.0	41.2	50.3	42.0	45.0	34.0					43.0
Gross Avg. Touchbacks	41.7 0	47.0 0	49.0 0	47.0 0	44.3 1	46.4 0	39.7 0	44.7 0	50.3 0	42.0 0	45.9 0	34.0 0					45.1 1
Punts Blocked	0	0	0	0	0	0	0	Ō	0	0	0	Ó					0
Punt Returns Punt Return Yards	2 26	1 8	1 16	3 28	3 10	5 43	1 15	2 13	0 0	1 7	2 9	0 0					21 175
Punt Return Avg.	13.0	8.0	16.0	9.3	3.3	8.6	15.0	6.5	0	7.0	4.5	Ő					8.3
SCORING	0.0	00	00	01	07	00	0.4	0.4	17	0.4	14	24					217
Points 01	38 10	33 3	20 3	31 7	27 10	30 14	24 7	24 7	17 0	24 3	14 7	34 7					316 78
Q1 Q2	14	17	7	14	7	3	10	0	10	11	0	10					103
Q3 Q4	7 7	3 10	3 7	7 3	3 7	7 6	0 7	7 10	7 0	7 3	0 7	7 10					58 77
OT	Ō	0	0	0	Ó	Ó	Ō	0	Ō	Ō	0	0					0
TD Rushing TD Passing	2 3	1 1	0 1	2 2	0 2	2 1	1 2	2 0	0 2	1 1	1 1	2 2					14 18
TD KO Returns	Ō	Ó	1	0	0	Ó	0	Ō	0	ò	Ó	0					1
TD Punt Returns TD Sp. Teams	0 0	0 0	0 0					0									
TD Def. Returns	ŏ	1	Ō	Ō	1	1	Ō	1	Ō	Ō	Ō	Ō					4
Total TDs	5 5	3 3	2 2	4 4	3 3	3 3	3	3 3	2 2	2 2	2 2	4 4					36 36
PAT Attempts PAT Made	5 5	3	2	4	3	3	3	3	2	2	2	4					36
FG Attempts	1	4 4	2 2	1 1	3 2	3 3	1 1	1 1	1 1	3 3	0 0	3 2					23 21
FG Made Safety	0	Ó	0	ò	0	Õ	0	ò	ò	3 0	Ō	0					0
2-Pt Áttempts	0	0	0	0	0	0	0	0	0	1	0	0					1
2-Pt Made Time of Possession	0 29:58	0 34:51	0 26:04	0 29:22	0 25:21	0 36:30	0 35:22	0 33:26	0 32:34	1 31:06	0 26:21	0 27:34					1 368:29
KICKOFFS																	
Kickoff Returns Kickoff Return Yards	2 64	3 55	2 119	0 0	1 30	1 37	1 20	1 23	1 24	2 54	2 44	1 28					17 498
Kickoff Return Avg.	32.0	18.3	59.5	0	30.0	37.0	20.0	23.0	24.0	27.0	22.0	28.0					29.3
J																	

GAME-BY-GAME DEFENSE

			202	20 REGU	LAR SE	ASON RA	AVENS G	GAME-BY	-GAME D	EFENSE							
	09/13	09/20 @	09/28	10/04 @	10/11	10/18 @	11/01	11/08 @	11/15	11/22	12/02 @	12/08	12/14 @	12/20	12/27	01/03 @	
	CLE	Ноп	KC	WĂS	CIN	PHI	PIT	IND	@ NE	TEN	PÏT	DAL	CLE	JAX	NYG	CĨN	Totals
FIRST DOWNS Total	20	18	29	24	12	19	19	20	25	26	22	29					263
Rushing	6	2	5	6	3	6	3	7	11	8	5	8					70
Passing Penalty	10 4	15 1	22 2	17 1	9 0	10 3	11 5	11 2	10 4	16 2	16 1	20 1					167 26
THIRD DOWNS			2		U	0	0										20
Attempts	12	9 3	13	13	16 3	12 3	9 3	12	11 5	12	14	15					148 53
Converted Percentage	3 25.0%	3 33.3%	10 76.9%	4 30.8%	3 18.8%	3 25.0%	3 33.3%	2 16.7%	5 45.5%	5 41.7%	6 42.9%	6 40.0%					35.8%
FOURTH DOWNS																	
Attempts Converted	3 0	1 0	2 0	3 2	3 2	3 1	0 0	4 2	1 1	1 1	2 0	4 3					27 12
Percentage	0.0%	0.0%	0.0%	66.7%	66.7%	33.3%	Ö	50.0%	100.0%	100.0%	0.0%	75.0%					44.4%
TOT. OFFENSE	0.07	004	F17	0.40	005	064	001	000	000	400	004	000					4.050
Net Yards Plays	306 68	304 57	517 73	343 70	205 65	364 64	221 50	339 65	308 58	423 68	334 71	388 77					4,052 786
Avg./Play	4.5	5.3	7.1	4.9	3.2	5.7	4.4	5.2	5.3	6.2	4.7	5.0					5.2
RUSHING Net Yards	138	51	132	69	70	194	48	112	173	173	68	111					1,339
Rush. Att.	27	17	31	22	28	18	16	21	39	34	20	28					301
Avg./Att.	5.1	3.0	4.3	3.1	2.5	10.8	3.0	5.3	4.4	5.1	3.4	4.0					4.4
PASSING Net Yards	168	253	385	274	135	170	173	227	135	250	266	277					2,713
Attempts	39	36	42	45	30	40	32	44	18	32	51	48					457
Completions Completion Pct	21 53.8%	25 69.4%	31 73.8%	32 71.1%	19 63.3%	21 52.5%	21 65.6%	25 56.8%	14 77.8%	23 71.9%	36 70.6%	31 64.6%					299 65.4%
Avg. Gain Per Pass Play	4.1	6.3	9.2	5.7	3.6	3.7	5.1	5.2	7.1	7.4	5.2	5.7					5.6
Intercepted Gross Yards	1 189	1 275	0 385	0 314	1 183	0 213	0 182	1 227	0 142	1 266	1 266	1 285					7 2,927
Sacked	2.0	4.0	0.0	3.0	7.0	6.0	2.0	0.0	1.0	2.0	0.0	1.0					28.0
Yards Lost	21	22	0	40	48	43	9	0	7	16	0	8					214
PENALTIES Number	8	4	6	2	5	3	3	4	3	4	5	7					54
Yards	80	22	38	20	40	20	30	30	18	44	40	58					440
FUMBLES	2	1	1	1	ŋ	4	ŋ	2	0	2	2	0					24
Number Lost	3 2	1 1	1	1	3 2	4	3 1	2 1	0	3 0	3 1	0					11
PUNTING	4.07		= 0		0.54				470								
Yards Punts	137 3	140 3	58 1	229 5	351 7	295 6	253 6	204 4	173 4	93 2	177 4	47 1					2,157 46
Net Avg.	37.0	44.0	42.0	40.2	43.0	42.0	39.7	37.8	43.3	43.0	42.0	47.0					41.3
Gross Ávg. Touchbacks	45.7 0	46.7 0	58.0 0	45.8 0	50.1 2	49.2 0	42.2 0	51.0 2	43.3 0	46.5 0	44.3 0	47.0 0					46.9 4
Punts Blocked	Ó	0	0	0	0	Ó	0	0	0	0	0	0					Ó
Punt Returns Punt Return Yards	1 1	1 10	1 7	1 -3	1 4	3 20	1 5	4 21	0 0	0 0	2 6	0 0					15 71
Punt Return Avg.	1.0	10.0	7.0	-3.0	4.0	6.7	5.0	5.3	Ö	Ő	3.0	0					4.7
SCORING	,	10	0.4	17	~	00	0.0	10	00	20	10	17					001
Points Q1	6 6	16 0	34 6	17 0	3 0	28 0	28 7	10 7	23 0	30 7	19 6	17 3					231 42
02	0	10	21	10	0	0	0	3	13	3	6	7					73
Q3 Q4	0 0	0 6	0 7	0 7	0 3	6 22	14 7	0 0	10 0	3 11	0 7	0 7					33 77
OT	Ō	0	0	0	0	0	0	0	0	6	0	Ö					6
TD Rushing TD Passing	0 1	0 1	1 4	2 0	0 0	1 2	1 2	1 0	1 2	1 2	0 1	0 2					8 17
TD KO Returns	0	ò	Ó	Ō	0	0	0	ŏ	0	0	Ō	0					0
TD Punt Returns TD Sp. Teams	0 0	0	0 0	0 0	0 0	0 0					0						
TD Def. Returns	Õ	0	0	0	0	Õ	1	ŏ	Ō	Ō	1	0					2
Total TDs	1	1 1	5 5	2 2	0 0	4 4	4 4	1	3 3	3 2	2 2	2 2					28 27
PAT Attempts PAT Made	0	1	4	2	Õ	2	4	1	2	2	1	2					21
FG Attempts	1 0	3 3	1 0	2 1	1 1	1 0	0 0	1 1	1 1	3 3	2 2	4 1					20 13
FG Made Safety	0	3 0	0	0	0	0	0	0	0	3 0	0	0					0
2-Pt Áttempts	Ő	0	0	0	0	4	Ő	0	0	1	Ó	0					5
2-Pt Made Time of Possession	0 30:02	0 25:09	0 33:56	0 30:38	0 34:39	2 23:30	0 24:38	0 26:34	0 27:26	1 33:33	0 33:39	0 32:26					3 356:10
KICKOFFS																	
Kickoff Returns Kickoff Return Yards	0 0	1 17	1 19	2 30	0 0	2 43	2 48	4 103	0 0	3 47	3 52	4 126					22 485
Kickoff Return Avg.	0	17.0	19.0	15.0	0	43 21.5	24.0	25.8	0	15.7	17.3	31.5					22.0
3																	

LONGEST PLAYS FROM SCRIMMAGE

			RAVENS						OPPONENT		
DATE	OPPONENT	QTR	RAVENS PLAYER	YARDS	SCORE	DATE	OPPONENT	QTR	OPP. PLAYER	YARDS	SCORE
12/02	at Pittsburgh	4	Trace McSorley -> Marquise Brown	70T	L, 19-14	10/18	at Philadelphia	3	Miles Sanders run	74	W, 28-30
10/04	at Washington	2	Lamar Jackson run	50T	W, 31-17	10/18	at Philadelphia	3	Carson Wentz -> John Hightower	50	W, 28-30
09/13	Cleveland	1	Lamar Jackson -> Marquise Brown	47	W, 38-6	11/22	Tennessee	3	Ryan Tannehill -> Corey Davis	50	L, 24-30 (OT)
09/20	at Houston	4	J.K. Dobbins run	44	W, 33-16	09/28	Kansas City	2	Patrick Mahomes -> Mecole Hardman	49T	L, 20-34
10/11	Cincinnati	1	Devin Duvernay run	42	W, 27-3	10/04	at Washington	2	Dwayne Haskins Jr> Antonio Gibson	40	W, 17-31
11/01	Pittsburgh	4	Lamar Jackson -> Devin Duvernay	39	L, 28-24	10/18	at Philadelphia	4	Carson Wentz run	40	W, 28-30
12/02	at Pittsburgh	2	Robert Griffin III run	39	L, 19-14	10/04	at Washington	4	Dwayne Haskins Jr> Terry McLaurin	39	W, 17-31
12/08	Dallas	2	Lamar Jackson -> Miles Boykin	38T	W, 34-17	09/20	at Houston	2	Deshaun Watson -> Brandin Cooks	38	W, 16-33
10/18	at Philadelphia	3	Lamar Jackson run	37T	W, 30-28	09/28	Kansas City	1	Patrick Mahomes -> Tyreek Hill	33	L, 20-34
12/08	Dallas	1	Lamar Jackson run	37T	W, 34-17	09/13	Cleveland	1	Nick Chubb run	29	W, 6-38
12/08	Dallas	2	Gus Edwards run	36	W, 34-17	09/28	Kansas City	2	Patrick Mahomes -> Travis Kelce	29	L, 20-34
10/11	Cincinnati	2	J.K. Dobbins run	34	W, 27-3	11/22	Tennessee	5	Derrick Henry run	29T	L, 24-30 (OT)
11/01	Pittsburgh	1	Lamar Jackson -> Willie Snead IV	34	L, 28-24	09/13	Cleveland	2	Baker Mayfield -> David Njoku	28	W, 6-38
10/04	at Washington	1	Lamar Jackson -> Marquise Brown	33	W, 31-17	12/08	Dallas	4	Andy Dalton -> Michael Gallup	28	W, 17-34
10/18	at Philadelphia	2	Lamar Jackson -> Willie Snead IV	32	W, 30-28	12/02	at Pittsburgh	2	Ben Roethlisberger -> Eric Ebron	27	L, 14-19
11/01	Pittsburgh	4	Lamar Jackson -> Willie Snead IV	32	L, 28-24	10/11	Cincinnati	1	Joe Burrow -> Tee Higgins	26	W, 3-27
10/04	at Washington	2	Lamar Jackson -> Marquise Brown	31	W, 31-17	10/18	at Philadelphia	2	Miles Sanders run	26	W, 28-30
11/15	at New England	2	Lamar Jackson -> Gus Edwards	31	L, 23-17	11/15	at New England	3	Cam Newton -> Jakobi Meyers	26	L, 17-23
11/22	Tennessee	3	Lamar Jackson -> Mark Andrews	31T	L, 30-24 (OT)	11/15	at New England	3	Damien Harris run	25	L, 17-23
09/20	at Houston	4	Mark Ingram II run	30T	W, 33-16	11/22	Tennessee	4	Ryan Tannehill -> A.J. Brown	25	L, 24-30 (OT)
09/28	Kansas City	1	Lamar Jackson run	30	L, 34-20	09/20	at Houston	3	Deshaun Watson -> Brandin Cooks	24	W, 16-33
10/11	Cincinnati	3	Lamar Jackson -> Marquise Brown	30	W, 27-3	09/28	Kansas City	3	Patrick Mahomes -> Clyde Edwards-Helaire	24	L, 20-34
11/22	Tennessee	2	Lamar Jackson -> Mark Andrews	30	L, 30-24 (OT)	11/01	Pittsburgh	3	Ben Roethlisberger -> JuJu Smith-Schuster	24	L, 24-28
12/08	Dallas	2	J.K. Dobbins run	30	W, 34-17	11/15	at New England	2	Jakobi Meyers -> Rex Burkhead	24T	L, 17-23
09/20	at Houston	1	Lamar Jackson -> Mark Andrews	29	W, 33-16	11/22	Tennessee	4	Derrick Henry run	24	L, 24-30 (OT)
11/01	Pittsburgh	1	J.K. Dobbins run	28	L, 28-24	09/20	at Houston	4	Deshaun Watson -> Randall Cobb	23	W, 16-33
09/13	Cleveland	2	Lamar Jackson -> Miles Boykin	25	W, 38-6	09/13	Cleveland	1	Kareem Hunt run	22	W, 6-38
09/20	at Houston	2	Lamar Jackson -> Marguise Brown	25	W, 33-16	09/28	Kansas City	1	Tyreek Hill run	22	L, 20-34
10/04	at Washington	2	Lamar Jackson -> Mark Andrews	25T	W, 31-17	11/22	Tennessee	4	Ryan Tannehill -> Corey Davis	22	L, 24-30 (OT)
11/01	Pittsburgh	2	Gus Edwards run	25	L, 28-24	12/02	at Pittsburgh	2	Ben Roethlisberger -> Chase Claypool	22	L, 14-19
09/28	Kansas City	3	Gus Edwards run	24	L, 34-20	09/13	Cleveland	3	Baker Mayfield -> David Njoku	21	W, 6-38
10/18	at Philadelphia	3	Lamar Jackson run	24	W, 30-28	11/08	at Indianapolis	4	Philip Rivers -> Mo Alie-Cox	21	W, 10-24
11/01	Pittsburgh	4	Lamar Jackson -> Willie Snead IV	24	L, 28-24	11/22	Tennessee	2	Ryan Tannehill run	21	L, 24-30 (OT)
12/08	Dallas	4	Gus Edwards run	24	W, 34-17	09/13	Cleveland	3	Baker Mayfield -> Jarvis Landry	20	W, 6-38
09/20	at Houston	4	Lamar Jackson -> Willie Snead IV	22	W, 33-16	09/28	Kansas City	2	Patrick Mahomes -> Tyreek Hill	20T	L, 20-34
09/20	at Houston	4	Gus Edwards run	22	W, 33-16	10/18	at Philadelphia	2	Jalen Hurts run	20	W, 28-30
10/04	at Washington	3	Lamar Jackson -> Mark Andrews	22T	W, 31-17	11/08	at Indianapolis	1	Philip Rivers -> Zach Pascal	20	W, 10-24
09/13	Cleveland	2	Lamar Jackson -> Marquise Brown	21	W, 38-6	11/15	at New England	2	Cam Newton -> Ryan Izzo	20	L, 17-23
09/13	Cleveland	3	Lamar Jackson -> Mark Andrews	21	W, 38-6						
10/18	at Philadelphia	4	Lamar Jackson run	21	W, 30-28						
11/08	at Indianapolis	3	Lamar Jackson -> Nick Boyle	21	W, 24-10						
11/15	at New England		Lamar Jackson -> Willie Snead IV	21	L, 23-17						
12/08	Dallas	4	Gus Edwards run	21	W, 34-17						
09/13	Cleveland	2	Lamar Jackson -> Willie Snead IV	20	W, 38-6						
10/11	Cincinnati	3	Mark Ingram II run	20	W, 27-3						
10/18	at Philadelphia	3	Lamar Jackson -> Marquise Brown	20	W, 30-28						
11/01	Pittsburgh	4	Gus Edwards run	20	L, 28-24						
11/08	at Indianapolis	3	Lamar Jackson -> Marquise Brown	20	W, 24-10						
12/08	Dallas		Lamar Jackson -> Marguise Brown	20T	W, 34-17						
TOTALS			49 - 1,452 (29.6), 10 TDS (21 RUNS, 4 TDS,		-		3	38 - 1	,105 (29.1), 4 TDS (11 RUNS, 1 TD, 27 PASSES, 3	TDS)	

TEAM SUPERLATIVES

	1		OFFENSIVE			
HIGH	DATE	OPPONENT	CATEGORY	OPPONENT	DATE	LOW
38	9/13	vs. Cleveland	Points	at Pittsburgh	12/2	14
17	9/20	at Houston	Points in a Quarter	at Pittsburgh 3 more at 0.	12/2	0
24	9/13	vs. Cleveland	Points in a Half	at Pittsburgh 3 more at 7.	12/2	7
5	9/13	vs. Cleveland	Total Touchdowns	at Pittsburgh 3 more at 2.	12/2	2
79	11/1	vs. Pittsburgh	Total Plays	at Pittsburgh	12/2	49
457	11/1	vs. Pittsburgh	Total Net Yards	at Pittsburgh	12/2	219
25	11/1	vs. Pittsburgh	Total First Downs	at Pittsburgh	12/2	10
16	12/8	vs. Dallas	First Downs Rushing	vs. Cincinnati	10/11	6
16	9/13	vs. Cleveland	First Downs Passing	at Pittsburgh	12/2	1
3	11/22	vs. Tennessee 1 more at 3.	First Down Penalties	at Philadelphia 1 more at 0.	10/18	0
60%	11/22	vs. Tennessee	Third Down Efficiency	at Pittsburgh	12/2	23%
7.4	12/8	vs. Dallas	Average Yards Per Play	at Indianapolis	11/8	4.2
294	12/8	vs. Dallas	Total Net Yards Rushing	at Indianapolis	11/8	110
47	11/1	vs. Pittsburgh	Rushing Attempts	vs. Kansas City	9/28	21
7.9	12/8	vs. Dallas	Rushing Average Yards	at Indianapolis	11/8	2.9
2	12/8	vs. Dallas 4 more at 2.	Rushing Touchdowns	at New England 2 more at 0.	11/15	0
270	9/13	vs. Cleveland	Total Net Yards Passing	vs. Kansas City	9/28	70
37	10/11	vs. Cincinnati	Passing Attempts	vs. Dallas	12/8	17
24	11/15	at New England	Passing Completions	at Pittsburgh	12/2	9
3	9/13	vs. Cleveland	Passing Touchdowns	at Indianapolis	11/8	0
9.6	9/13	vs. Cleveland	Passing Yards Average	vs. Kansas City	9/28	2.2
2	11/1	vs. Pittsburgh 1 more at 2.	Passes Thrown for Interception	at Indianapolis 4 more at 0.	11/8	0
4	11/1	vs. Pittsburgh 2 more at 4.	Times Sacked	vs. Dallas	12/8	0
27	9/28	vs. Kansas City 1 more at 27.	Sack Yards Lost	vs. Dallas	12/8	0
7	12/2	at Pittsburgh 1 more at 7.	Total Punts	vs. Dallas	12/8	1
325	10/18	at Philadelphia	Total Punt Yards	vs. Dallas	12/8	34
50.3	11/15	at New England	Punt Gross Average Yards	vs. Dallas	12/8	34
50.3	11/15	at New England	Punt Net Average Yards	vs. Dallas	12/8	34
5	10/18	at Philadelphia	Punt Returns	vs. Dallas 1 more at 0.	12/8	0
43	10/18	at Philadelphia	Punt Return Yards	vs. Dallas 1 more at 0.	12/8	0
16.0	9/28	vs. Kansas City	Punt Return Yards Average	vs. Dallas 1 more at 0.0.	12/8	0.0
3	9/20	at Houston	Kickoff Returns	at Washington	10/4	0
119	9/28	vs. Kansas City	Kickoff Return Yards	at Washington	10/4	0
12	10/18	at Philadelphia	Total Penalties	at Houston	9/20	3
132	10/18	at Philadelphia	Penalty Yards	at Houston	9/20	21
4	11/1	vs. Pittsburgh	Total Fumbles	vs. Tennessee 3 more at 0.	11/22	0
2	11/1	vs. Pittsburgh	Fumbles Lost	vs. Dallas 6 more at 0.	12/8	0
36:30	10/18	at Philadelphia	Time of Possession	vs. Cincinnati	10/11	25:21
4	11/1	vs. Pittsburgh	Turnovers	at Philadelphia 1 more at 0.	10/18	0

TEAM SUPERLATIVES

HIGH	DATE	OPPONENT	DEFENSIVE CATEGORY	OPPONENT	DATE	LOW
34	9/28	vs. Kansas City	Points	vs. Cincinnati	10/11	3
22	10/18	at Philadelphia	Points in a Quarter	vs. Dallas 10 more at 0.	12/8	0
28	10/18	at Philadelphia	Points in a Half	at Indianapolis 3 more at 0.	11/8	0
5	9/28	vs. Kansas City	Total Touchdowns	vs. Cincinnati	10/11	0
77	12/8	vs. Dallas	Total Plays	vs. Pittsburgh	11/1	50
517	9/28	vs. Kansas City	Total Net Yards	vs. Cincinnati	10/11	205
29	12/8	vs. Dallas 1 more at 29.	Total First Downs	vs. Cincinnati	10/11	12
11	11/15	at New England	First Downs Rushing	at Houston	9/20	2
22	9/28	vs. Kansas City	First Downs Passing	vs. Cincinnati	10/11	9
5	11/1	vs. Pittsburgh	First Down Penalties	vs. Cincinnati	10/11	0
77%	9/28	vs. Kansas City	Third Down Efficiency	at Indianapolis	11/8	17%
7.1	9/28	vs. Kansas City	Average Yards Per Play	vs. Cincinnati	10/11	3.2
194	10/18	at Philadelphia	Total Net Yards Rushing	vs. Pittsburgh	11/1	48
39	11/15	at New England	Rushing Attempts	vs. Pittsburgh	11/1	16
10.8	10/18	at Philadelphia	Rushing Average Yards	vs. Cincinnati	10/11	2.5
2	10/4	at Washington	Rushing Touchdowns	vs. Dallas 4 more at 0.	12/8	0
385	9/28	vs. Kansas City	Total Net Yards Passing	at New England 1 more at 135.	11/15	135
51	12/2	at Pittsburgh	Passing Attempts	at New England	11/15	18
36	12/2	at Pittsburgh	Passing Completions	at New England	11/15	14
4	9/28	vs. Kansas City	Passing Touchdowns	at Indianapolis 2 more at 0.	11/8	0
9.2	9/28	vs. Kansas City	Passing Yards Average	vs. Cincinnati	10/11	3.6
1	12/8	vs. Dallas 6 more at 1.	Passes Thrown for Interception	at New England 4 more at 0.	11/15	0
7	10/11	vs. Cincinnati	QB Sacks	at Pittsburgh 2 more at 0.	12/2	0
48	10/11	vs. Cincinnati	Sack Yards Lost	at Pittsburgh 2 more at 0.	12/2	0
7	10/11	vs. Cincinnati	Total Punts	vs. Dallas 1 more at 1.	12/8	1
351	10/11	vs. Cincinnati	Total Punt Yards	vs. Dallas	12/8	47
58	9/28	vs. Kansas City	Punt Gross Average Yards	vs. Pittsburgh	11/1	42.2
47	12/8	vs. Dallas	Punt Net Average Yards	vs. Cleveland	9/13	37
4	11/8	at Indianapolis	Punt Returns	vs. Dallas 2 more at 0.	12/8	0
21	11/8	at Indianapolis	Punt Return Yards	at Washington	10/4	-3
10.0	9/20	at Houston	Punt Return Yards Average	at Washington	10/4	-3.0
4	12/8	vs. Dallas 1 more at 4.	Kickoff Returns	at New England 2 more at 0.	11/15	0
126	12/8	vs. Dallas	Kickoff Return Yards	at New England 2 more at 0.	11/15	0
8	9/13	vs. Cleveland	Total Penalties	at Washington	10/4	2
80	9/13	vs. Cleveland	Penalty Yards	at New England	11/15	18
4	10/18	at Philadelphia	Total Fumbles	vs. Dallas 1 more at 0.	12/8	0
2	10/11	vs. Cincinnati 1 more at 2.	Fumbles Lost	vs. Dallas 2 more at 0.	12/8	0
34:39	10/11	vs. Cincinnati	Time of Possession	at Philadelphia	10/18	23:30
3	10/11	vs. Cincinnati 1 more at 3.	Turnovers	at New England	11/15	0

INDIVIDUAL SUPERLATIVES

CATEGORY		RAVENS INDIVIDUAL BEST	GAME	DATE		ONENT INDIVIDUAL BEST	GAME	DATE
Touchdowns	2	Willie Snead IV	at NE	11/15	2	Rex Burkhead	at NE	11/15
		3 more.				·		
Passes Attempted	37	Lamar Jackson	vs. CIN	10/11	51	Ben Roethlisberger	at PIT	12/02
Passes Completed	24	Lamar Jackson	at NE	11/15	36	Ben Roethlisberger	at PIT	12/02
Completion Percentage		Lamar Jackson	at IND	11/08	76.4		at NE	11/15
Passing Yards	275	Lamar Jackson	vs. CLE	09/13	385	Patrick Mahomes	vs. KC	09/28
Yards Per Attempt		Sam Koch	at WAS	10/04	24.0		at NE	11/15
Touchdown Passes	3	Lamar Jackson	vs. CLE	09/13	4	Patrick Mahomes	vs. KC	09/28
Receptions	7	Mark Andrews	at NE	11/15	10	Terry McLaurin	at WAS	10/04
Receiving Yards	106	Willie Snead IV	vs. PIT	11/01	118	Terry McLaurin	at WAS	10/04
Touchdown Receptions	2	Willie Snead IV	at NE	11/15	2	Rex Burkhead	at NE	11/15
		2 more.						
Rushing Yards	113	J.K. Dobbins	vs. PIT	11/01	133	Derrick Henry	vs. TEN	11/22
Rushing Attempts	16	Gus Edwards	vs. PIT	11/01	28	Derrick Henry	vs. TEN	11/22
		2 more.						
Rushing Average	14.4		vs. DAL	12/08	13.1	Miles Sanders	at PHI	10/18
Rushing Touchdowns	2	J.K. Dobbins	vs. CLE	09/13	1	Derrick Henry	vs. TEN	11/22
						7 more.		
Yards From Scrimmage	121	J.K. Dobbins	vs. PIT	11/01	134	Clyde Edwards-Helaire	vs. KC	09/28
Combined Net Yards	126	Devin Duvernay	vs. KC	09/28	154	Tony Pollard	vs. DAL	12/08
Interceptions Made	1	Patrick Queen	vs. DAL	12/08	2	Kendall Fuller	at WAS	10/04
		6 more.						
Interceptions Thrown	2	Lamar Jackson	vs. PIT	11/01	1	Andy Dalton	vs. DAL	12/08
						6 more.		
INT Return Yards	25	Tyus Bowser	vs. TEN	11/22	33	Robert Spillane	vs. PIT	11/01
Tackles	13	Chuck Clark	at PIT	12/02	15	Darius Leonard	at IND	11/08
						1 more.		
Sacks	3.0	Calais Campbell	at PHI	10/18	2.0	T.J. Watt	at PIT	12/02
						4 more.		
Punts	7	Sam Koch	at PIT	12/02	7	Kevin Huber	vs. CIN	10/11
		1 more.						
Punts Inside the 20	3	Sam Koch	at PIT	12/02	2	Jordan Berry	at PIT	12/02
		3 more.				4 more.		
Punting Average	50.3	Sam Koch	at NE	11/15	58.0	Tommy Townsend	vs. KC	09/28
Punt Returns	5	James Proche II	at PHI	10/18	4	Nyheim Hines	at IND	11/08
Punt Return Yards	43	James Proche II	at PHI	10/18	21	Nyheim Hines	at IND	11/08
Kickoff Returns	3	Devin Duvernay	at HOU	09/20	4	Tony Pollard	vs. DAL	12/08
		•				1 more.		
Kickoff Return Yards	119	Devin Duvernay	vs. KC	09/28	126	Tony Pollard	vs. DAL	12/08
Field Goals Attempted	4	Justin Tucker	at HOU	09/20	4	Greg Zuerlein	vs. DAL	12/08
Field Goals Made	4	Justin Tucker	at HOU	09/20	3	Stephen Gostkowski	vs. TEN	11/22
						1 more.		<u> </u>

							~	
CATEGORY	2020	D RAVENS LONGEST PLAYS	GAME	DATE	OPP	ONENT INDIVIDUAL	GAME	DATE
Run From Scrimmage	50	Lamar Jackson	at WAS	10/04	74	Miles Sanders	at PHI	10/18
Touchdown Run	50	Lamar Jackson	at WAS	10/04	29	Derrick Henry	vs. TEN	11/22
Passing Long	70	Trace McSorley	at PIT	12/02	50	Ryan Tannehill	vs. TEN	11/22
						1 more.		
Touchdown Pass Long	70	Trace McSorley	at PIT	12/02	49	Patrick Mahomes	vs. KC	09/28
Longest Reception	70	Marquise Brown	at PIT	12/02	50	Corey Davis	vs. TEN	11/22
						1 more.		
Touchdown Reception	70	Marquise Brown	at PIT	12/02	49	Mecole Hardman	vs. KC	09/28
Interception Return	25	Tyus Bowser	vs. TEN	11/22	33	Robert Spillane	vs. PIT	11/01
Longest INT Return for TD					33	Robert Spillane	vs. PIT	11/01
Longest Own Fumble Return	4	Jimmy Smith	at PHI	10/18	11	Bobby Okereke	at IND	11/08
Longest Opponent's Fumble Return	n 65	Chuck Clark	at IND	11/08	3	Darius Leonard	at IND	11/08
Punt Return	17	James Proche II	vs. CLE	09/13	11	Nyheim Hines	at IND	11/08
						1 more.		
Kickoff Return	93	Devin Duvernay	vs. KC	09/28	66	Tony Pollard	vs. DAL	12/08
Punt	59	Sam Koch	at PHI	10/18	66	Cameron Johnston	at PHI	10/18
Field Goal	55	Justin Tucker	at PHI	10/18	45	Ka'imi Fairbairn	at HOU	09/20
Field Goal Attempt	61	Justin Tucker	vs. CIN	10/11	54	Dustin Hopkins	at WAS	10/04

TURNOVER TABLE

		FO	RCED TURNOV	'ERS		TUR	NOVERS CON	VERTED		OUTCOME		
DATE	OPPONENT	FUM	INTS	TOTAL	TD	FG	PTS.	PTS. PCT.	TD PCT.	NET DIFF.	RESULT	
09/13	Baltimore	2	1	3	2	1	17	100.0	66.7	+2	W	
09/13	Cleveland	1	0	1	0	0	0	0.0	0.0	-2	L	
09/20	Baltimore	1	1	2	1	0	7	50.0	100.0	+2	W	
J9/ZU	at Houston	0	0	0	0	0	0	0.0	0.0	-2	L	
)9/28	Baltimore	1	0	1	0	1	3	100.0	0.0	0	L	
J9/28	Kansas City	1	0	1	0	0	0	0.0	0.0	0	W	
0/04	Baltimore	1	0	1	1	0	7	100.0	100.0	-1	W	
0/04	at Washington	0	2	2	1	1	10	100.0	50.0	+1	L	
0/11	Baltimore	2	1	3	2	0	14	66.7	100.0	+2	W	
0/11	Cincinnati	0	1	1	0	0	0	0.0	0.0	-2	L	
0/10	Baltimore	1	0	1	1	0	6	100.0	100.0	+1	W	
0/18	at Philadelphia	0	0	0	0	0	0	0.0	0.0	-1	L	
4 /04	Baltimore	1	0	1	0	0	0	0.0	0.0	-3	L	
1/01	Pittsburgh	2	2	4	2	0	14	50.0	100.0	+3	W	
4 /00	Baltimore	1	1	2	2	0	14	100.0	100.0	+1	W	
1/08	at Indianapolis	1	0	1	0	0	0	0.0	0.0	-1	L	
a (a E	Baltimore	0	0	0	0	0	0	0.0	0.0	-1	L	
1/15	at New England	0	1	1	0	0	0	0.0	0.0	+1	W	
	Baltimore	0	1	1	0	1	3	100.0	0.0	0	L	
1/22	Tennessee	0	1	1	0	1	3	100.0	0.0	0	W	
0.000	Baltimore	1	1	2	1	0	7	50.0	100.0	0	L	
2/02	at Pittsburgh	1	1	2	1	0	6	50.0	100.0	0	W	
	Baltimore	0	1	1	1	0	7	100.0	100.0	0	W	
2/08	Dallas	0	1	1	0	1	3	100.0	0.0	0	L	
2/14	at Cleveland											
2/20	Jacksonville											
2/27	N.Y. Giants											
)1/03	at Cincinnati											
	RAVENS	11	7	18	11	3	85	77.8	78.6	+3	7-5	
	OPPONENTS	6	9	15	4	3	36	46.7	57.1	-3	5-7	

INSIDE THE 20

	RAVENS																	
						Miss			Blk/					Drive Ends	;		Score	Pts/
Date	Opponent	Pos	TD	PAT	2-Pt.	PAT	FG	FGA	MFG	INT	Fum	Dwns	Half	Game	Pts	TD%	Pct.	Poss
09/13	Cleveland	6	5	5	0	0	0	0	0	0	1	0	0	0	35	83.3	83.3	5.8
09/20	at Houston	3	1	1	0	0	2	2	0	0	0	0	0	0	13	33.3	100.0	4.3
09/28	Kansas City	4	1	1	0	0	2	2	0	0	0	1	0	0	13	25.0	75.0	3.3
10/04	at Washington	1	1	1	0	0	0	0	0	0	0	0	0	0	7	100.0	100.0	7.0
10/11	Cincinnati	2	2	2	0	0	0	0	0	0	0	0	0	0	14	100.0	100.0	7.0
10/18	at Philadelphia	3	2	2	0	0	0	0	0	0	0	0	0	1	14	66.7	66.7	4.7
11/01	Pittsburgh	5	3	3	0	0	0	0	0	0	2	0	0	0	21	60.0	60.0	4.2
11/08	at Indianapolis	3	2	2	0	0	0	0	0	0	1	0	0	0	14	66.7	66.7	4.7
11/15	at New England	3	2	2	0	0	1	1	0	0	0	0	0	0	17	66.7	100.0	5.7
11/22	Tennessee	4	1	0	1	0	3	3	0	0	0	0	0	0	17	25.0	100.0	4.3
12/02	at Pittsburgh	2	1	1	0	0	0	0	0	0	0	0	1	0	7	50.0	50.0	3.5
12/08	Dallas	4	1	1	0	0	2	3	1	0	0	0	0	0	13	25.0	75.0	3.3
12/14	at Cleveland																	
12/20	Jacksonville																	
12/27	N.Y. Giants																	
01/03	at Cincinnati																	
	TOTALS	40	22	21	1	0	10	11	1	0	4	1	1	1	185	55.0	80.0	4.6

	OPPONENT																	
						Miss			Blk/					Drive Ends			Score	Pts/
Date	Opponent	Pos	TD	PAT	2-Pt.	PAT	FG	FGA	MFG	INT	Fum	Dwns	Half	Game	Pts	TD%	Pct.	Poss
09/13	Cleveland	1	1	0	0	1	0	0	0	0	0	0	0	0	6	100.0	100.0	6.0
09/20	at Houston	2	1	1	0	0	1	1	0	0	0	0	0	0	10	50.0	100.0	5.0
09/28	Kansas City	3	3	2	0	1	0	0	0	0	0	0	0	0	20	100.0	100.0	6.7
10/04	at Washington	3	2	2	0	0	0	0	0	0	0	1	0	0	14	66.7	66.7	4.7
10/11	Cincinnati	1	0	0	0	0	1	1	0	0	0	0	0	0	3	0.0	100.0	3.0
10/18	at Philadelphia	3	3	0	2	0	0	0	0	0	0	0	0	0	22	100.0	100.0	7.3
11/01	Pittsburgh	3	3	3	0	0	0	0	0	0	0	0	0	0	21	100.0	100.0	7.0
11/08	at Indianapolis	2	1	1	0	0	0	0	0	0	0	1	0	0	7	50.0	50.0	3.5
11/15	at New England	3	2	2	0	0	1	1	0	0	0	0	0	0	17	66.7	100.0	5.7
11/22	Tennessee	5	2	1	1	0	3	3	0	0	0	0	0	0	24	40.0	100.0	4.8
12/02	at Pittsburgh	4	1	1	0	0	2	2	0	1	0	0	0	0	13	25.0	75.0	3.3
12/08	Dallas	4	2	2	0	0	1	2	1	0	0	0	0	0	17	50.0	75.0	4.3
12/14	at Cleveland																	
12/20	Jacksonville																	
12/27	N.Y. Giants																	
01/03	at Cincinnati																	
	TOTALS	34	21	15	3	2	9	10	1	1	0	2	0	0	174	61.8	88.2	5.1

FIRST DOWNS GAINED

PLAYER	RUSH	REC.	TOTAL	3RD DOWN CONVERSION	4TH DOWN CONVERSION
Lamar Jackson	36	0	36	17	2
Gus Edwards	28	1	29	10	2
J.K. Dobbins	23	3	26	6	1
Mark Andrews	0	26	26	11	0
Marquise Brown	0	24	24	7	0
Willie Snead IV	0	19	19	7	1
Mark Ingram II	13	2	15	1	1
Miles Boykin	0	10	10	2	1
Devin Duvernay	1	8	9	3	0
Nick Boyle	0	8	8	0	0
Robert Griffin III	4	0	4	2	0
Trace McSorley	2	0	2	0	1
Patrick Ricard	0	2	2	0	0
Justice Hill	1	0	1	1	0
Dez Bryant	0	1	1	0	0
James Proche II	0	1	1	1	0
Team (by penalty)			14		
2020 TOTALS	108	105	227	68	9

COMPLETIONS BY DISTANCE

	2020 REGULAR SEASON											
Date	Opponent	Quarterback	Loss	0-9	10-19	20-29	30-39	40-49	50+			
9/13	Cleveland	Jackson	1	6 (2)	8 (1)	4		1				
9/13	Clevelallu	Griffin III		1								
9/20	at Houston	Jackson	1	7 (1)	7	3						
9/28	Kansas City	Jackson		13 (1)	2							
10/4	at Washington	Jackson		5	5	2 (2)	2					
10/4	at washington	Koch			1							
10/11	Cincinnati	Jackson		13 (2)	5		1					
10/18	at Philadelphia	Jackson	1	6 (1)	7	1	1					
11/1	Pittsburgh	Jackson		5 (2)	4	1	3					
11/8	at Indianapolis	Jackson	1	11	5	2						
11/15	at New England	Jackson		13 (1)	9 (1)	1	1					
11/22	Tennessee	Jackson		11	4		2 (1)					
12/2	at Pittsburgh	McSorley		1					1 (1)			
12/2	at Pittsburgh	Griffin III	1	6								
12/8	Dallas	Jackson		9	1	1 (1)	1 (1)					
12/14	at Cleveland											
12/20	Jacksonville											
12/27	N.Y. Giants											
1/3	at Cincinnati											
		Jackson	4	99 (10)	57 (2)	15 (3)	11 (2)	1				
	DTOTALO	Griffin III	1	7								
PLATE	R TOTALS	Koch			1							
		McSorley		1					1 (1)			
TEAM	TOTALS		5	107 (10)	58 (2)	15 (3)	11 (2)	1	1 (1)			

		BY OPPONENT
	RUSHING	
* Never Has Happened *	300 YARDS RUSHING	* Never Has Happened *
204 YDs, Ray Rice @ Cleveland, 12/04/11	200 YARDS RUSHING	* Never Has Happened *
101 YDs, Gus Edwards vs. Dallas, 12/08/20	100 YARDS RUSHING	133 YDs, Derrick Henry vs. Tennessee, 11/22/20
101 YDs/94 YDs, Gus Edwards/Lamar Jackson vs. Dallas, 12/08/20	75+ YARD RUSHING	77 YDs, Ezekiel Elliott vs. Dallas, 12/08/20
* Never Has Happened *	FIVE TOUCHDOWNS RUSHING	* Never Has Happened *
* Never Has Happened *	FOUR TOUCHDOWNS RUSHING	* Never Has Happened *
3 TDs, Mark Ingram II: (2, 19, 1) @ Kansas City, 09/22/19	THREE TOUCHDOWNS RUSHING	3 TDs, Nick Chubb: (14, 2, 88) vs. Cleveland, 09/29/19
2 TDs, J.K. Dobbins: (3, 2) vs. Cleveland, 09/13/20	TWO TOUCHDOWNS RUSHING	3 TDs, Nick Chubb: (14, 2, 88) vs. Cleveland, 09/29/19
* Never Has Happened *	TWO PLAYERS WITH TWO TD RUSHING	* Never Has Happened *
308 YDs, Baltimore 48, Detroit 3 vs. Detroit, 12/13/09	300 YARDS RUSHING (TEAM)	* Never Has Happened *
294 YDs, Baltimore 34, Dallas 17 vs. Dallas, 12/08/20	200 YARDS RUSHING (TEAM)	231 YDs, Chicago 27, Baltimore 24 vs. Chicago, 10/15/17
BY RAVENS		BY OPPONENT
	RECEIVING	
147 YDs/108 YDs, Marquise Brown/Mark Andrews @ Miami, 09/08/19	TWO 100-YARD RECEIVERS	114 YDs/104 YDs, Christian Kirk/Larry Fitzgerald vs. Arizona, 09/15/19
258 YDs, Qadry Ismail @ Pittsburgh, 12/12/99	200 YARDS RECEIVING	213 YDs, Antonio Brown @ Pittsburgh, 12/10/17
186 YDs, Steve Smith @ Oakland, 09/20/15	150 YARDS RECEIVING	167 YDs, Jarvis Landry @ Pittsburgh, 12/10/17
106 YDs, Willie Snead IV vs. Pittsburgh, 11/01/20	100 YARDS RECEIVING	113 YDs, Corey Davis vs. Tennessee, 11/22/20
* Never Has Happened *	FIVE TOUCHDOWN RECEPTIONS	* Never Has Happened *
4 TDs, Marcus Robinson: (13, 50, 25, 9) vs. Seattle, 11/23/03	FOUR TOUCHDOWN RECEPTIONS	* Never Has Happened *
3 TDs, Torrey Smith: (74, 41, 18) @ St. Louis, 09/25/11	THREE TOUCHDOWN RECEPTIONS	3 TDs, A.J. Green: (4, 32, 7) @ Cincinnati, 09/13/18
2 TDs, Willie Snead IV: (6, 18) @ New England, 11/15/20	TWO TOUCHDOWN RECEPTIONS	2 TDs, Rex Burkhead: (7, 24) @ New England, 11/15/20
Willie Snead IV: (7, 7)/Marquise Brown: (6, 18) @ L.A. Rams, 11/25/19	TWO PLAYERS WITH TWO TD RECEPTIONS	Doug Baldwin: (14, 22, 16)/Tyler Lockett: (8, 49) vs. Seattle, 12/13/15
BY RAVENS		BY OPPONENT
	PASSING	
* Never Has Happened *	500 YARDS PASSING	506 YDs, Ben Roethlisberger @ Pittsburgh, 12/10/17
429 YDs, Vinny Testaverde vs. St. Louis, 10/27/96	400 YARDS PASSING	506 YDs, Ben Roethlisberger @ Pittsburgh, 12/10/17
324 YDs, Lamar Jackson @ Miami, 09/08/19	300 YARDS PASSING	314 YDs, Dwayne Haskins Jr. @ Washington, 10/04/20
* Never Has Happened *	SEVEN TOUCHDOWN PASSES	7 TDs, Peyton Manning: (24, 23, 5, 2, 26, 78, 28) @ Denver, 09/05/13
* Never Has Happened *	SIX TOUCHDOWN PASSES	6 TDs, Ben Roethlisberger: (5, 19, 47, 54, 18, 33) @ Pittsburgh, 11/02/14
5 TDs, Lamar Jackson: (5, 1, 24, 33, 10) vs. N.Y. Jets, 12/12/19	FIVE TOUCHDOWN PASSES	5 TDs, Russell Wilson: (8, 14, 22, 49, 16) vs. Seattle, 12/13/15
5 TDs, Lamar Jackson: (5, 1, 24, 33, 10) vs. N.Y. Jets, 12/12/19	FOUR TOUCHDOWN PASSES	4 TDs, Patrick Mahomes: (5, 20, 49, 2) vs. Kansas City, 09/28/20
3 TDs, Lamar Jackson: (9, 5, 19) vs. Cleveland, 09/13/20	THREE TOUCHDOWN PASSES	4 TDs, Patrick Mahomes: (5, 20, 49, 2) vs. Kansas City, 09/28/20
56 ATT., Joe Flacco @ Cleveland, 10/07/18	50+ PASS ATTEMPTS	51 ATT., Ben Roethlisberger @ Pittsburgh, 12/02/20
43 ATT., Lamar Jackson @ Kansas City, 09/22/19	40+ PASS ATTEMPTS	48 ATT., Andy Dalton vs. Dallas, 12/08/20

i INTs, Joe Flacco @ Buffalo, 09/29/13	FOUR INTERCEPTIONS THROWN	4 INTs, Andy Dalton @ Cincinnati, 09/10/17
B INTs, Lamar Jackson @ Pittsburgh, 10/06/19	THREE INTERCEPTIONS THROWN	3 INTs, Baker Mayfield vs. Cleveland, 12/30/18
2 INTs, Lamar Jackson vs. Pittsburgh, 11/01/20	TWO INTERCEPTIONS THROWN	2 INTs, Jared Goff @ L.A. Rams, 11/25/1
BY RAVENS		BY OPPONENT
	COMBINED YARDS	
07 YDs/324 YDs, Mark Ingram II/Lamar Jackson @ Aiami, 09/08/19	100-YARD RUSHER AND 300-YARD PASSER	165 YDs/342 YDs, Nick Chubb/Baker Mayfield vs Cleveland, 09/29/19
47/108 YDs/324 YDs, Marquise Brown/Mark Andrews/Lamar Jackson @ Miami, 09/08/19	100-YARD RECEIVER AND 300-YARD PASSER	118 YDs/314 YDs, Terry McLaurin/Dwayne Haskins Jr @ Washington, 10/04/20
13 YDs/106 YDs, J.K. Dobbins/Willie Snead IV vs. Pittsburgh, 11/01/20	100-YARD RUSHER AND 100-YARD RECEIVER	133 YDs/113 YDs, Derrick Henry/Corey Davis vs Tennessee, 11/22/2
07 YDs/324 YDs/108 YDs, Mark Ingram II/Lamar Iackson ⁄Iark Andrews @ Miami, 09/08/19	100-YARD RUSHER, 300-YARD PASSER, 100-YARD RECEIVER	165 YDs/342 YDs/167 YDs, Nick Chubb/Baker Mayfiel Jarvis Landry vs. Cleveland, 09/29/19
BY RAVENS		BY OPPONENT
	DEFENSE	
9 YDs, Marcus Peters: (3:55) 5-R.Finley pass short right ntended for 12-A.Erickson INTERCEPTED by 24-M.Peters at BLT 1. 24-M.Peters for 89 yards, TOUCHDOWN. @ Cincinnati, 1/10/19	INTERCEPTED PASS RETURNED FOR A TOUCHDOWN	14 YDs, Joe Haden: (7:04) (Shotgun) 3-R.Griffin pass shor right intended for 11-J.Proche INTERCEPTED by 23-J.Haden [90 T.Watt] at BLT 14. 23-J.Haden for 14 yards, TOUCHDOWN. @ Pittsburgh, 12/02/20
55 YDs, Chuck Clark: (1:28) (Shotgun) 28-J.Taylor right end to BLT 36 for 9 yards (40-M.Harrison, 24-M.Peters). FUMBLES (24- M.Peters), RECOVERED by BLT-36-C.Clark at BLT 35. 36-C.Clark or 65 yards, TOUCHDOWN. @ Indianapolis, 11/08/20	FUMBLE RETURNED FOR A TOUCHDOWN	0 YDs, J.J. Arcega-Whiteside: (7:33) 26-M.Sanders left guard to BLT 7 for 74 yards (32-D.Elliott). FUMBLES (32-D.Elliott) recovered by PHI-19-J.Arcega-Whiteside at BLT -1 TOUCHDOWN. @ Philadelphia, 10/18/20
4:27) (Shotgun) 6-D.Hodges pass incomplete short right [39- J.Carr]. PENALTY on PIT-6-D.Hodges, Intentional Grounding, 6 ards, enforced in End Zone, SAFETY. vs. Pittsburgh, 2/29/19	SAFETY SCORED	Malcom Brown: (10:53) 30-K.Dixon right tackle tackled in Em Zone for -1 yards, SAFETY (90-M.Brown, 23-P.Chung). @ Nev England, 12/12/10
altimore 21, Tennessee 0 @ Tennessee, 10/14/18	SHUTOUT	Tampa Bay 25, Baltimore 0 vs. Tampa Bay, 09/15/0
.0 SK, Peter Boulware vs. Minnesota, 01/07/02	FOUR SACK GAME	4.0 SK, Antwan Barnes @ San Diego, 12/18/1
8.0 SK, Calais Campbell @ Philadelphia, 10/18/20	THREE SACK GAME	3.0 SK, Vincent Rey vs. Cincinnati, 11/10/1
8.0 SK, Calais Campbell @ Philadelphia, 10/18/20	TWO SACK GAME	2.0 SK, T.J. Watt @ Pittsburgh, 12/02/2
9t YDs, Marcus Peters @ Cincinnati, 11/10/19	70+ YARD INTERCEPTION RETURN	89t YDs, Darqueze Dennard vs. Cincinnati, 12/31/1
PINTs, Jimmy Smith vs. Cleveland, 12/30/18	TWO INTERCEPTIONS	2 INTs, Kendall Fuller @ Washington, 10/04/2
Never Has Happened *	THREE INTERCEPTIONS	3 INTs, Anthony Henry vs. Cleveland, 11/18/0
Never Has Happened *	FOUR INTERCEPTIONS	* Never Has Happened
7 YDs, Baltimore 28, Pittsburgh 10 vs. Pittsburgh, 2/29/19	LESS THAN 100 NET PASSING YARDS	90 YDs, Pittsburgh 19, Baltimore 14 @ Pittsburgh 12/02/20
31 YDs, Baltimore 26, Atlanta 16 @ Atlanta, 12/02/18	LESS THAN 150 YARDS NET OFFENSE	146 YDs, Jacksonville 12, Baltimore 7 @ Jacksonville 10/24/1
68 YDs, Baltimore 28, Pittsburgh 10 vs. Pittsburgh, 2/29/19	LESS THAN 200 YARDS NET OFFENSE	186 YDs, Jacksonville 44, Baltimore 7 @ Jacksonville 09/24/1
21 YDs, Pittsburgh 28, Baltimore 24 vs. Pittsburgh, 1/01/20	LESS THAN 300 YARDS NET OFFENSE	219 YDs, Pittsburgh 19, Baltimore 14 @ Pittsburgh 12/02/20
to, Baltimore 27, Cincinnati 3 vs. Cincinnati, 10/11/20	FORCED THREE+ TURNOVERS	4 to, Pittsburgh 28, Baltimore 24 vs. Pittsburgh 11/01/20
BY RAVENS		BY OPPONENT
	SPECIAL TEAMS	

93 YDs, Devin Duvernay: 7-H.Butker kicks 58 yards from KC 35 to BLT 7. 13-D.Duvernay for 93 yards, TOUCHDOWN. vs. Kansas City, 09/28/20	KICKOFF RETURNED FOR A TOUCHDOWN	92 YDs, Brandon Wilson: 9-J.Tucker kicks 57 yards from BLT 35 to CIN 8. 40-B.Wilson for 92 yards, TOUCHDOWN. vs. Cincinnati, 10/13/19
70 YDs, Cyrus Jones: (13:01) (Punt formation) 5-J.Townsend punts 52 yards to BLT 30, Center-47-T.Sieg. 27-C.Jones for 70 yards, TOUCHDOWN. vs. Oakland, 11/25/18	PUNT RETURNED FOR A TOUCHDOWN	85 YDs, Jamison Crowder: (5:11) (Punt formation) 4-S.Koch punts 45 yards to WAS 15, Center-46-M.Cox. 80-J.Crowder for 85 yards, TOUCHDOWN. vs. Washington, 10/09/16
Brent Urban: (:03) 6-T.Coons 51 yard field goal is BLOCKED (96-B.Urban), Center-47-C.Hughlett, Holder-8-A.Lee, RECOVERED by BLT-33-W.Hill at BLT 36. 33-W.Hill for 64 yards, TOUCHDOWN. @ Cleveland, 11/30/15	BLOCKED FIELD GOAL RETURNED FOR A TOUCHDOWN	* Never Has Happened *
Javorius Allen: (13:44) (Punt formation) 4-J.Berry punt is BLOCKED by 37-J.Allen, Center-60-G.Warren, RECOVERED by BLT-10-C.Moore at PIT 14. 10-C.Moore for 14 yards, TOUCHDOWN. vs. Pittsburgh, 11/06/16	BLOCKED PUNT RETURNED FOR A TOUCHDOWN	Tarell Basham: (12:13) (Punt formation) 4-S.Koch punt is BLOCKED by 93-T.Basham, Center-46-M.Cox, RECOVERED by NYJ-49-B.Bello at BLT 14. 49-B.Bello for 14 yards, TOUCHDOWN. vs. N.Y. Jets, 12/12/19
51 YDs, Justin Tucker: (:03) 9-J.Tucker 51 yard field goal is GOOD, Center-46-M.Cox, Holder-4-S.Koch. vs. Pittsburgh, 11/01/20	MADE FIELD GOAL OF 50 YARDS OR LONGER	54 YDs, Jason Sanders: (10:43) (Field Goal formation) 7- J.Sanders 54 yard field goal is GOOD, Center-46-T.Pepper, Holder-2-M.Haack. @ Miami, 09/08/19
48 YDs, Justin Tucker: (:05) (Field Goal formation) 9-J.Tucker 48 yard field goal is BLOCKED (21-D.Ward), Center-46-M.Cox, Holder-4-S.Koch, recovered by BLT-46-M.Cox at CLV 7. @ Cleveland, 10/07/18	BLOCKED FIELD GOAL	49 YDs, Sam Ficken: (5:13) (Field Goal formation) 9-S.Ficken 49 yard field goal is BLOCKED (42-P.Ricard), Center-42- T.Hennessy, Holder-4-L.Edwards. vs. N.Y. Jets, 12/12/19
Sam Koch: (12:13) (Punt formation) 4-S.Koch punt is BLOCKED by 93-T.Basham, Center-46-M.Cox, RECOVERED by NYJ-49- B.Bello at BLT 14. 49-B.Bello for 14 yards, TOUCHDOWN. vs. N.Y. Jets, 12/12/19	BLOCKED PUNT	Jordan Berry: (13:44) (Punt formation) 4-J.Berry punt is BLOCKED by 37-J.Allen, Center-60-G.Warren, RECOVERED by BLT-10-C.Moore at PIT 14. 10-C.Moore for 14 yards, TOUCHDOWN. vs. Pittsburgh, 11/06/16
Justin Tucker: 9-J.Tucker extra point is No Good, Wide Left, Center-46-M.Cox, Holder-4-S.Koch. vs. N.Y. Jets, 12/12/19	MISSED POINT AFTER TOUCHDOWN ATTEMPT	Chris Boswell: 9-C.Boswell extra point is No Good, Wide Right, Center-57-K.Canaday, Holder-4-J.Berry. @ Pittsburgh, 12/02/20
Patrick Murray: 2-P.Murray extra point is Blocked (93-L.Guy), Center-47-C.Hughlett, Holder-4-B.Colquitt. DEFENSIVE TWO- POINT ATTEMPT. 36-T.Young recovered the blocked kick. ATTEMPT SUCCEEDS. @ Cleveland, 09/18/16	POINT AFTER TOUCHDOWN ATTEMPT BLOCKED	Steven Hauschka: 6-S.Hauschka extra point is Blocked (92- S.Rogers), Center-70-M.Katula, Holder-4-S.Koch. @ Cleveland, 11/16/09
10 YDs, Matt Stover: kicks onside 10 yards from BLT 30 to BLT 40. RECOVERED by BLT-E.Hartwell. vs. Green Bay, 10/14/01	SUCCESSFUL ONSIDE KICK	Johnathan Cyprien: 10-J.Scobee kicks onside 17 yards from JAX 35 to BLT 48. RECOVERED by JAX-37-J.Cyprien. vs. Jacksonville, 12/14/14
6 FG, Justin Tucker: (29, 24, 32, 49, 53, 61) @ Detroit, 12/16/13	SIX FIELD GOALS	6 FG, Kai Forbath: (52, 51, 43, 43, 34, 32) @ Minnesota, 10/22/17
5 FG, Justin Tucker: (48, 29, 48, 45, 39) vs. San Diego, 11/01/15	FIVE FIELD GOALS	6 FG, Kai Forbath: (52, 51, 43, 43, 34, 32) @ Minnesota, 10/22/17
4 FG, Justin Tucker: (32, 39, 47, 20) @ Houston, 09/20/20	FOUR FIELD GOALS	4 FG, Chris Boswell: (52, 43, 24, 46) @ Pittsburgh, 12/10/17
3 FG, Justin Tucker: (30, 27, 29) vs. Tennessee, 11/22/20	THREE FIELD GOALS	3 FG, Stephen Gostkowski: (40, 40, 22) vs. Tennessee, 11/22/20
61 YDs, Justin Tucker @ Detroit, 12/16/13	60+ YARD FIELD GOAL	* Never Has Happened *
73 yds, Sam Koch @ New Orleans, 11/24/14	70+ YARD PUNT	70 yds, Marquette King @ Oakland, 09/20/15
BY RAVENS		BY OPPONENT
	TEAM/MISCELLANEOUS	
643 YDs, Baltimore 643, Miami 200 @ Miami, 09/08/19	500 TOTAL YARDS OF OFFENSE	517 YDs, Kansas City 517, Baltimore 228 vs. Kansas City, 09/28/20
401 YDs, Baltimore 401, Dallas 388 vs. Dallas, 12/08/20	400 TOTAL YARDS OF OFFENSE	423 YDs, Tennessee 423, Baltimore 306 vs. Tennessee, 11/22/20

ST: (8:16) L.Jackson left end for 5 yards, TOUCHDOWN.ST: (11:20) (Shotgun) L.Jackson pass short right to M.Crabtree for 8 yards, TOUCHDOWN.DEF: (6:11) (No Huddle, Shotgun) D.Carr sacked at OAK 33 for -5 yards (M.Judon). FUMBLES (M.Judon) [M.Judon], RECOVERED by BLT-T.Suggs at OAK 43. T.Suggs for 43 yards, TOUCHDOWN. Suggs' 3rd career touchdown.OFF:	TOUCHDOWN ON OFFENSE, DEFENSE AND SPECIAL TEAMS	* Never Has Happened *
(13:01) (Punt formation) J.Townsend punts 52 yards to BLT 30, Center-T.Sieg. C.Jones for 70 yards, TOUCHDOWN. vs. Oakland, 11/25/18		
Lamar Jackson: TWO-POINT CONVERSION ATTEMPT. 8- L.Jackson pass to 27-J.Dobbins is complete. ATTEMPT SUCCEEDS. vs. Tennessee, 11/22/20	MADE TWO-POINT CONVERSION	Ryan Tannehill: TWO-POINT CONVERSION ATTEMPT. 17- R.Tannehill rushes up the middle. ATTEMPT SUCCEEDS. vs. Tennessee, 11/22/20
Lamar Jackson/Lamar Jackson/Lamar Jackson: (Pass formation) TWO-POINT CONVERSION ATTEMPT. 8-L.Jackson rushes left end. ATTEMPT FAILS.(Pass formation) TWO-POINT CONVERSION ATTEMPT. 8-L.Jackson pass to 86-N.Boyle is incomplete. ATTEMPT FAILS.TWO-POINT CONVERSION ATTEMPT. 8-L.Jackson rushes left end. ATTEMPT FAILS. @ Kansas City, 09/22/19	FAILED TWO-POINT CONVERSION	Jalen Hurts/Carson Wentz: (Run formation) TWO-POINT CONVERSION ATTEMPT. 2-J.Hurts rushes up the middle. ATTEMPT FAILS.TWO-POINT CONVERSION ATTEMPT. 11- C.Wentz rushes left end. ATTEMPT FAILS. @ Philadelphia, 10/18/20
Baltimore 59, Miami 10 @ Miami, 09/08/19	50 POINTS	* Never Has Happened *
Baltimore 42, N.Y. Jets 21 vs. N.Y. Jets, 12/12/19	40 POINTS	Cleveland 40, Baltimore 25 vs. Cleveland, 09/29/19
Baltimore 26, Pittsburgh 23 @ Pittsburgh, 10/06/19	OVERTIME WIN	Tennessee 30, Baltimore 24 vs. Tennessee, 11/22/20
Tennessee 30, Baltimore 24 vs. Tennessee, 11/22/20	OVERTIME LOSS	Baltimore 26, Pittsburgh 23 @ Pittsburgh, 10/06/19
Baltimore 10, Philadelphia 10 vs. Philadelphia, 11/16/97	OVERTIME TIE	Baltimore 10, Philadelphia 10 vs. Philadelphia, 11/16/97
0 to, Baltimore 30, Philadelphia 28 @ Philadelphia, 10/18/20	NO TURNOVERS	0 to, New England 23, Baltimore 17 @ New England, 11/15/20

TEAM RECORD WHEN...

	RAV	ENS 2020 REGULA	R SEASON RECORD WHEN		
	2020 SEASON	ALL-TIME		2020 SEASON	ALL-TIME
CATEGORY	W-L-T	W-L-T	CATEGORY	W-L-T	W-L-T
OVERALL	7-5	221-174-1	IN SEPTEMBER	2-1	52-33
HOME	3-3	136-61-1	IN OCTOBER	3-0	42-52
RAVENS AT M&T BANK STADIUM	3-3	129-53	IN NOVEMBER	1-3	62-42-1
RAVENS ON THE ROAD	4-2	85-113	IN DECEMBER	1-1	60-42
RAVENS OUTDOORS	4-5	212-159-1	IN JANUARY	0-0	5-4
RAVENS INDOORS	1-0	7-15			
			ON SUNDAY NIGHT	0-1	15-13
RAVENS SCORE FIRST	5-4	153-58-1	ON THURSDAY NIGHT	0-0	8-5
OPPONENT SCORES FIRST	2-1	68-116	ON MONDAY NIGHT	0-1	13-12
RAVENS SCORE ON FIRST POSSESSION	3-1	95-48	ON SATURDAY	0-0	4-1
RAVENS SCORE 20 OR MORE POINTS	7-3	176-66			
RAVENS SCORE 19 OR LESS POINTS	0-2	45-108-1	DAY GAMES	6-3	182-143-1
RAVENS ALLOW 20 OR MORE	1-4	54-135	NIGHT GAMES	1-2	39-31
RAVENS ALLOW 19 OR LESS POINTS	6-1	167-39-1			
			VS. AFC NORTH OVERALL	2-2	65-47
RAVENS LEAD AFTER 1ST QUARTER	6-1	133-34-1	VS. AFC NORTH AT HOME	2-1	39-18
RAVENS TRAIL AFTER 1ST QUARTER	0-2	43-97	VS. AFC NORTH ON THE ROAD	0-1	26-29
SCORE TIED AFTER 1ST QUARTER	1-2	45-43			
RAVENS LEAD AT HALFTIME	6-2	172-34-1	VS. AFC	4-5	164-135
RAVENS TRAIL AT HALFTIME	1-3	35-124	VS. AFC EAST	0-1	27-21
SCORE TIED AT HALFTIME	0-0	14-16	VS. AFC SOUTH	2-1	21-18
RAVENS LEAD AFTER 3RD QUARTER	7-1	187-29-1	VS. AFC WEST	0-1	25-21
RAVENS TRAIL AFTER 3RD QUARTER	0-4	28-137			
SCORE TIED AFTER 3RD OUARTER	0-0	6-8	VS. NFC	3-0	57-39-1
GAME GOES TO OVERTIME	0-1	13-14-1	VS. NFC EAST	3-0	16-9-1
			VS. NFC SOUTH	0-0	12-8
RAVENS HAVE + TURNOVER RATIO	5-0	138-24	VS. NFC NORTH	0-0	8-8
RAVENS HAVE - TURNOVER RATIO	1-2	36-113-1	VS. NFC WEST	0-0	18-9
TURNOVER RATIO EVEN	1-3	47-37			
			RAVENS WEARING COLOR RUSH (ALL PURPLE)	0-0	4-0
RAVENS HAVE 30:00+TOP	3-3	159-60-1	RAVENS WEARING BLACK JERSEYS W/ WHITE PANTS	0-2	7-5
RAVENS HAVE LESS THAN 30:00 TOP	4-2	62-114	RAVENS WEARING BLACK JERSEYS W/ BLACK PANTS	1-0	16-5
			RAVENS WEARING BLACK JERSEYS W/ PURPLE PANTS	0-0	1-0
RAVENS HAVE 100-YARD RUSHER	2-1	80-27-1			-
RAVENS HAVE 300 NET PASSING YARDS	0-0	21-21			
RAVENS HAVE 300-YARD PASSER	0-0	26-26			
RAVENS HAVE 1 100-YARD RECEIVER	1-1	47-36			
RAVENS HAVE 2 100-YARD RECEIVERS	0-0	2-2			
RAVENS SCORE A KR TD	0-1	5-5			
RAVENS SCORE A PR TD	0-0	12-3			
	00	12.0			

REPLAY CHALLENGES

RAVENS				
Date	Opp.	Initial Ruling	Ruling Challenged	Ruling
9/20	at Hou.	L. Jackson right tackle to BLT for 6 yards.	Short of the line to gain	Upheld
10/11	vs. Cin.	J. Burrow pass short right to J. Mixon to CIN 45 for 8 yards (L. Fort; D. Elliott).	First down	Reversed – third down at CIN 44
11/1	vs. Pit.	L. Jackson pass incomplete short left to M. Brown.	Incomplete pass ruling	Upheld
11/8	at Ind.	P. Rivers pass incomplete deep right to M. Johnson (M. Peters).	Incomplete pass ruling	Reversed – intercepted by M. Peters at 50
11/22	vs. Ten.	L. Jackson right end to BLT 45 for 8 yards (W. Compton).	Short of the line to gain	Upheld
TOTALC	2 f (40 00/)			

TOTALS 2-for-5 (40.0%)

OPPONENTS

Date	Opp.	Initial Ruling	Ruling Challenged	Ruling
12/2	at Pit.	B. Roethlisberger pass incomplete short right to J. Smith-Schuster	Incomplete pass ruling	Reversed – third down at PIT 44
		(M. Humphrey) [T. Williams].		

TOTALS 1-for-1 (100.0%)

REPLAY ASSISTANT

Last two minutes of the half and overtime and any touchdown scoring play or turnover

Ruling	Ruling Challenged	Initial Ruling	Opp.	Date
Upheld	Touchdown	L. Jackson pass short middle to M. Andrews for 5 yards.	vs. Cle.	9/13
Upheld	Fumble	N. Chubb left guard to CLV 22 for 10 yards. FUMBLES, RECOVERED	vs. Cle.	9/13
		by L. Fort at CLV 20. L. Fort to CLV 20 for 2 yards.		
Reversed – touchdown	Short of the goal line	D. Watson pass short right to K. Coutee to HST 23 for 6 yards	at Hou.	9/20
		(M. Humphrey). FUMBLES (M. Humphrey), RECOVERED by BLT-L. Fort		
		at HST 22. L. Fort pushed ob at HST 1 for 21 yards (L. Tunsil).		
Upheld	Pass completion	C. Wentz pass short right to G. Ward ran ob at BLT 29 for 13 yards	at Phi.	10/18
		(M. Humphrey) [T. Bowser].		
Upheld	Short of the line to gain	C. Wentz up the middle to BLT 20 for no gain (C. Campbell; M Judon).	at Phi.	10/18
Reversed – incomplete pass	Interception	C. Wentz pass short intended for J. Arcega-Whiteside INTERCEPTED	at Phi.	10/18
		by D. Elliott [T. Bowser] at BLT 7. D. Elliott to BLT 7 for no gain.		
Reversed – incomplete pass	Interception	L. Jackson pass short middle intended for M. Boykin INTERCEPTED	vs. Pit.	11/1
		by J. Haden at BLT 35. J. Haden to BLT 32 for 3 yards (M. Boykin).		
Reversed – runner did not break the plane	Runner broke the plane	L. Jackson pass short middle to P. Ricard for 7 yards, TOUCHDOWN.	vs. Ten.	11/22
Upheld	Runner broke the plane	J. Dobbins left guard for 2 yards, TOUCHDOWN.	vs. Ten.	11/22
Upheld	First down ruling	B. Snell left guard to BLT 44 for 1 yard (J. Ferguson).	at Pit.	12/2
		Official measurement.		

TOTALS 6-for-10 (60.0%)

	HARBAUGH CAREER CHALLENGE TOTALS												
	REGULAR SEASON						POSTSEASON						
Year	No.	Reversed	Upheld	Pct.	Year	No.	Reversed	Upheld	Pct.				
2008	7	3	4	42.8	2008	3	2	1	66.7				
2009	11	6	5	54.5	2009	2	1	1	50.0				
2010	9	1	8	11.1	2010	0	0	0	0.0				
2011	12	8	4	66.7	2011	1	0	1	0.0				
2012	6	3	3	50.0	2012	1	0	1	0.0				
2013	12	7	5	58.3	2013	_	-	_	-				
2014	8	1	7	12.5	2014	1	1	0	100.0				
2015	8	3	5	37.5	2015	_	-	_	-				
2016	5	2	3	40.0	2016	-	-	_	_				
2017	9	5	4	55.6	2017	_	-	_	_				
2018	6	3	3	50.0	2018	1	1	0	100.0				
2019	6	0	6	0.0	2019	_	-	_	-				
2020	5	2	3	40.0	2020	_	_	_	-				
Total	104	44	60	42.3	Total	9	5	4	55.6				



GAME 1: BROWNS 6, RAVENS 38

Cleveland (0-1) • Baltimore (1-0)

Sunday, September 13, 2020 • 1:00 PM EDT • M&T Bank Stadium • Baltimore Partly Cloudy Temp: 76° F, Humidity: 72%, Wind: 5 mph • Attendance: 0 • Time: 3:01

Cleveland Browns	6	0	0	0	_
Baltimore Ravens	. 10	14	7	7	_



			SCORING DRIVES		
TEAM	QTR	TIME	SCORING PLAY	CLE	BAL
Ravens	1	07:41	M.Andrews 5 yd. pass from L.Jackson (J.Tucker kick) (8-49, 4:38)	0	7
Ravens	1	04:38	J.Tucker 41 yd. Field Goal (4-3, 1:30)	0	10
Browns	1	01:41	D.Njoku 1 yd. pass from B.Mayfield (kick failed, hlu) (6-75, 2:57)	6	10
Ravens	2	02:53	J.Dobbins 3 yd. run (J.Tucker kick) (10-99, 5:48)	6	17
Ravens	2	00:06	M.Andrews 9 yd. pass from L.Jackson (J.Tucker kick) (7-69, 0:35)	6	24
Ravens	3	07:48	W.Snead 19 yd. pass from L.Jackson (J.Tucker kick) (6-50, 3:23)	6	31
Ravens	4	13:00	J.Dobbins 2 yd. run (J.Tucker kick) (4-20, 2:00)	6	38

AND BROWNS (HEAD COACH: KEVIN STEFANSKI)
 13
 0. Beckham Jr.
 DE

 80
 J. Landry
 DE

 75
 J. Bitonio
 DT

 77
 W. Teller
 DT

 64
 J. Ireiter
 LB

 84
 H. Brant
 LB

 81
 A. Hooper
 LB

 81
 A. Hooper
 LB

 71
 J. Wills Jr.
 CB

 72
 J. Wills Jr.
 CB

 73
 J. Wills Jr.
 CB

 74
 J. Wills Jr.
 CB

 75
 J. Kinbub
 SS

 90
 R. Achobe Norkin
 CB

 74
 J. Wills Jr.
 CB

 75
 J. Kinbub
 SS

 90
 R. Achobe Norkin
 CB

 91
 J. Wills Jr.
 CB

 92
 B. Mayfield
 SS

 93
 SS
 MORE RAVENS (HEAD COACH: JOHN HARABUGH)

 94
 SE
 DEFENSE
 O. Beckham J M. Garret O. Vernon L. Ogunjobi S. Richardsor B. Goodson J. Phillips 54 98 93 50 44 39 21 J. Phillips S. Takitaki T. Mitchell D. Ward K. Joseph A. Sendejo W. Snead IV M. Boykin 83 80 79 77 68 74 78 86 8 42 21 C. Campbel B. Williams 93 NT B. Williams D. Wolfe P. McPhee P. Queen M. Harrison M. Judon M. Humphrey C. Clark M. Boykin R. Stanley B. Bozemar M. Skura T. Phillips DE RUSH MLB 95 90 48 WLB SAM LCB 40 99 44 O. Brown Jr. N. Boyle L. Jackson P. Ricard M. Ingram II TE QB FB RB SS FS RCB 36 32 24 C. Clark D. Elliott M. Peters

6 38

OFFICIALS: Referee: Ronald Torbert (62), Umpire: Mark Pellis (131), Down Judge: Patrick Holt (106), Line Judge: Jim Mello (48), Field Judge: James Coleman (95), Side Judge: Jonah Monroe (120), Back Judge: Greg Yette (38), Replay Official: Saleem Choudhry

CLEVELAND BROWNS											
PASSING	ATT	СР	YDS	SK/YD	TD	LG	INT	RTG			
Baker Mayfield	39	21	189	2/21	1	28	1	65.0			
TOTAL	39	21	189	2/21	1	28	1	65.0			
RUSHING	A	TT	YDS	6	AVG	L	.G	TD			
Kareem Hunt		13	72	2	5.5	2	22	0			
Nick Chubb		10	60)	6.0	2	29	0			
D'Ernest Johnson		1	ł	5	5.0		5	0			
Baker Mayfield		2	3	3	1.5		4	0			
Jamie Gillan		1	-2	2	-2.0		-2	0			
TOTAL		27	138	3	5.1	2	9	0			
RECEIVING	1	10	YDS		AVG	L	-	TD			
Jarvis Landry		5	61		12.2		0	0			
Kareem Hunt		4	9		2.3		8	0			
David Njoku		3	50		16.7		28				
Odell Beckham Jr.		3	22	7.3			6	0			
Austin Hooper		2		15 7.5			9	0			
Khadarel Hodge		1	12		12.0	1	2	0			
Rashard Higgins		1	9		9.0		9	0			
Nick Chubb		1	6		6.0		6	0			
Harrison Bryant		1	5		5.0		5	0			
TOTAL	:	21	189		9.0	2	8	1			
TOP DEFENSE	T01	「	SOLO	AST	SCK	(/DS	INT			
B.J. Goodson	()	5	4	0.0)	0.0	0			
Sione Takitaki	7	7	5	2	0.0)	0.0	0			
Karl Joseph	ţ	5	3	2	0.0)	0.0	0			
FIELD GOALS		FGM/		PI	PERCENT		RESULT				
Austin Seibert			0-1		0.0			41WR			
TOTAL			0-1		0.0						

- Under John Harbaugh, the Ravens are 10-3 on Kickoff Weekend.
- On Kickoff Weekend during the Harbaugh Era (since 2008), the Ravens have outscored opponents 377-180.
- Baltimore became the first team in NFL history to win three-straight season openers by 30-or-more points (+32 today, +49 in 2019 at Miami and +44 in 2018 vs. Buffalo).
- In his past two season openers, **QB Lamar Jackson** is 37-of-45 (82.2%) passing for 599 yards, 8 TDs, 0 INTs and a perfect 158.3 rating. (Last year at Miami, he had 324 yards and 5 TDs passing.)
- First-round draft pick **LB Patrick Queen** (21 years, 1 month) became the second-youngest Raven ever to start a game. Only RB Jamal Lewis (21 years, 18 days) was younger, doing so in 2000.
- Second-round draft pick **RB J.K. Dobbins** became the first Ravens rookie to tally 2 rushing TDs in his NFL debut.

BALTIMORE RAVENS											
PASSING	ATT	CP	YDS	SK/YD	TD	LG	INT	RTO			
Lamar Jackson	25	20	275	2/14	3	47	0	152.7			
Robert Griffin III	1	1	9	0/0	0	9	0	104.2			
TOTAL	26	21	284	2/14	3	47	0	150.0			
RUSHING		ATT	YD)S	AVG		LG	T			
Lamar Jackson		7	4	45	6.4		16				
Mark Ingram II		10	2	29	2.9		8				
J.K. Dobbins		7	2	22	3.1	12					
Gus Edwards		4	1	17	4.3	13					
Patrick Ricard		1	-1		-1.0	-1					
Robert Griffin III		1	-1		-1.0	-1					
TOTAL		30	111		3.7		16				
RECEIVING		NO	YD	S	AVG		LG	Т			
Marquise Brown		5	10	1	20.2		47				
Mark Andrews		5	5	8	11.6		21				
Willie Snead IV		4	6	4	16.0		20				
Miles Boykin		3	3	7	12.3		25				
Nick Boyle		2		3	1.5		4				
Devin Duvernay		1	1	2	12.0		12				
Patrick Ricard		1		9	9.0		9				
TOTAL		21	28	4	13.5		47				

TOP DEFENSE	TOT	SOLO	AST	SCK	YDS	INT
Patrick Queen	8	4	4	1.0	7.0	0
Chuck Clark	6	4	2	0.0	0.0	0
Jihad Ward	6	1	5	0.0	0.0	0
	50		0.55	OFNE	DE	
FIELD GOALS	FG	iM/FGA	PER	CENT	RE	SULTS
Justin Tucker		1-1		100.0		(41)
TOTAL		1-1		100.0		

TEAM STATISTICS	BROWNS	RAVENS
First Downs	20	23
3rd Down Eff. (Made/Att/Pct)	3/12/25%	6/11/55%
4th Down Eff. (Made/Att/Pct)	0/3/0%	0/0/0%
Total Net Yards	306	381
Total Plays	68	58
Yards Per Play	4.5	6.6
Rushes/Net Yards	27/138	30/111
Net Passing	168	270
Pass Attempts/Completions	39/21	26/21
Had Intercepted	1	0
Sacked/Yards Lost	2/21	2/14
Punts/Average	3/45.7	3/41.7
Penalties/Yards	8/80	7/66
Fumbles/Lost	3/2	2/1
Possession Time	30:02	29:58



GAME 2: RAVENS 33, TEXANS 16

Baltimore (2-0) • Houston (0-2)

Sunday, September 20, 2020 • 4:25 PM EDT • NRG Stadium • Houston

Indoors • Attendance: 0 • Time: 2:55



Baltimore Ravens	17	3	10		33
Houston Texans0	10	0	6	_	16

						HOUS OFFEN		XANS (HEAD COACH	: BILL O'BRIEN) DEFENSE		
			SCORING DRIVES			WR LT	15 78	W. Fuller V L. Tunsil	DE DT	99 92	J. Watt B. Dunn
TEAM	QTR	TIME	SCORING PLAY	BAL	HOU	LG	74 66	M. Scharping N. Martin	DE	96 59	P. Hall W. Mercilus
Ravens	1	01:14	J.Tucker 32 yd. Field Goal (12-73, 6:57)	3	0	RG RT	73 71	Z. Fulton T. Howard	LB	41 55	Z. Cunningham B. McKinney
Ravens	2	12:55	P.Ricard 1 yd. pass from L.Jackson (J.Tucker kick) (4-34, 2:05)	10	0	TE TE	88	J. Akins D. Fells	CB CB	21 26	B. Roby V. Hargreaves III
Texans	2	09:45	D.Fells 10 yd. pass from D.Watson (K.Fairbairn kick) (7-75, 3:10)	10	7	QB	4	D. Watson	S	20	J. Reid
Ravens	2	05:31	J.Tucker 39 yd. Field Goal (9-58, 4:14)	13	7	RB WR	31 13	D. Johnson B. Cooks	S S	23 33	E. Murray A. Moore Jr.
Ravens	2	05:26	L.Fort 22 yd. fumble return (J.Tucker kick)	20	7	BALTI OFFEN		RAVENS (HEAD COAC	H: JOHN HARBAI DEFENSE		
Texans	2	00:00	K.Fairbairn 44 yd. Field Goal (7-63, 1:06)	20	10	WR WR	80 83	M. Boykin W. Snead IV	DT	93 98	C. Campbell B. Williams
Ravens	3	06:24	J.Tucker 47 yd. Field Goal (14-60, 8:36)	23	10	LT	79	R. Stanley	RUSH	90	P. McPhee
Texans	4	14:47	K.Fairbairn 35 vd. Field Goal (14-58, 6:37)	23	13	LG C	77 68	B. Bozeman M. Skura	MLB WLB	48 58	P. Queen L. Fort
Ravens	4	11:58	M.Ingram 30 yd. run (J.Tucker kick) (6-75, 2:49)	30	13	RG RT	74 78	T. Phillips O. Brown Jr.	SAM LCB	99 44	M. Judon M. Humphrey
Texans	4	08:13	K.Fairbairn 45 vd. Field Goal (10-49, 3:45)	30	16	TE QB	86	N. Boyle L. Jackson	SS FS	36 32	C. Clark D. Elliott
Ravens	4	03:44	J.Tucker 20 yd. Field Goal (13-71, 4:29)	33	16	RB WR	21 15	M. Ingram II M. Brown	RCB DB	24 41	M. Peters A. Levine Sr.

OFFICIALS: Referee: Tony Corrente (99), Umpire: Tab Slaughter (110), Down Judge: Jerry Bergman (91), Down Judge: David Oliver (24), Field Judge: Mearl Robinson (31), Side Judge: Anthony Flemming (90), Back Judge: Todd Prukop (30), Replay Official: Tyler Cerimeli, Replay Assistant: Marvin LeBlanc

BALTIMORE RAVENS										
PASSING	ATT	CP	YDS	SK/YD	TD	LG	INT	RTG		
Lamar Jackson	24	18	204	4/27	1	29	0	113.9		
TOTAL	24	18	204	4/27	1	29	0	113.9		
RUSHING	ŀ	TT	YD	S	AVG		LG	TD		
Gus Edwards		10	7	3	7.3		22	0		
Mark Ingram II		9	5	5	6.1		30t	1		
Lamar Jackson		16	5	4	3.4		14	0		
J.K. Dobbins		2	4	8	24.0		44	0		
TOTAL		37	23	0	6.2		44	1		
RECEIVING	I	0	YD	S	AVG		LG	TD		
Marquise Brown		5	4	2	8.4		25	0		
Miles Boykin		4	3	8	9.5		14	0		
Willie Snead IV		2	2	29			22	0		
Mark Ingram II		2	22		11.0		18	0		
Mark Andrews		1	2	29			29	0		
Devin Duvernay		1	1	9	19.0		19	0		
J.K. Dobbins		1	1	-	13.0		13	0		
Nick Boyle		1	1	1	11.0		11	0		
Patrick Ricard		1		1	1.0		1t	1		
TOTAL		18	20	4	11.3		29	1		
TOP DEFENSE	TO	Г	SOLO	AST	S	СК	YDS	INT		
Patrick Queen	9	9	7	2	0	.0	0.0	0		
Marlon Humphrey		7	6	1	0	.5	0.5	0		
Chuck Clark	(5	4	2	0	.5	4.0	0		
FIELD GOALS	1	FGM/F	GA	PERC	PERCENT			ESULTS		
Justin Tucker			4-4	1	100.0			(32, 39, 47, 20)		
TOTAL			4-4	1	00.0					

- The Ravens won their 14-straight regular season game. Not since Carolina (18-straight during the 2014-15 seasons) has an NFL team won as many regular season games in a row. Baltimore also captured its seventh-straight road victory dating back to 2019.
- Baltimore closed out the win in Houston with 17-straight rushes and held the ball for 9:41 in the fourth quarter.
- With 203 rushing yards (including 186 in the second half), the Ravens surpassed the 200-ground mark for the 26th time under **John Harbaugh**. Baltimore is 24-2 when tallying at least 200 under "Harbs."
- **OB Lamar Jackson** reached 2,000 rushing yards for his career, doing so in just 33 games. He became the fastest quarterback ever to reach the 2,000 mark, surpassing Michael Vick's record of 39 games.
- LB L.J. Fort's FR-TD (set up by CB Marlon Humphrey's FF), marked Baltimore's NFL-best 10th defensive TD since the 2018 season.

HOUSTON TEXANS								
PASSING	ATT	СР	YDS	SK/YD	TD	LG	INT	RTG
Deshaun Watson	36	25	275	4/22	1	38	1	89.5
TOTAL	36	25	275	4/22	1	38	1	89.5
RUSHING	ŀ	TT	YDS	5	AVG		LG	TI
David Johnson		11	34	ļ	3.1		9	
Deshaun Watson		5	17	7	3.4		8	
Will Fuller V		1	()	0.0		0	
TOTAL		17	51		3.0		9	(
RECEIVING		10	YDS		AVG		LG	TI
Jordan Akins		7	55		7.9		12	
Brandin Cooks		5	95		19.0		38	
Randall Cobb		5	59		11.8		23	
Darren Fells		2	23		11.5		13	
David Johnson		2	16		8.0		9	
Kenny Stills		2	16		8.0		13	
Keke Coutee		2	11		5.5		6	
TOTAL		25	275		11.0		38	

TOP DEFENSE	тот	SOLO	AST	SCK	YDS	INT
Zach Cunningham	15	11	4	1.0	8.0	0
Benardrick McKinney	10	3	7	0.0	0.0	0
Justin Reid	10	8	2	0.0	0.0	0
FIELD GOALS	FG	FGM/FGA		CENT	RE	SULTS
Ka'imi Fairbairn		3-3		100.0	(44, 3	35, 45)
TOTAL		3-3	1	00.0		

TEAM STATISTICS	RAVENS	TEXANS
First Downs	23	18
3rd Down Eff. (Made/Att/Pct)	5/14/36%	3/9/33%
4th Down Eff. (Made/Att/Pct)	2/2/100%	0/1/0%
Total Net Yards	407	304
Total Plays	65	57
Yards Per Play	6.3	5.3
Rushes/Net Yards	37/230	17/51
Net Passing	177	253
Pass Attempts/Completions	24/18	36/25
Had Intercepted	0	1
Sacked/Yards Lost	4/27	4/22
Punts/Average	2/47.0	3/46.7
Penalties/Yards	3/21	4/22
Fumbles/Lost	0/0	1/1
Possession Time	34:51	25:09



GAME 3: CHIEFS 34, RAVENS 20

Kansas City (3-0) • Baltimore (2-1)

Monday, September 28, 2020 • 8:15 PM EDT • M&T Bank Stadium • Baltimore Mostly Cloudy Temp: 73° F, Humidity: 84%, Wind: SSE 8 mph • Attendance: 0 • Time: 2:58



T. Kpassag D. Nnadi C. Jones F. Clark A. Hitchens D. Wilson B. Niemann L. Sneed R. Fenton J. Thornhill T. Mathieu

C. Campbe B. Williams

B. Williams P. McPhee P. Queen L. Fort M. Judon M. Peters C. Clark D. Elliott J. Smith M. Humphre

34 20

Kansas City Chiefs	6	21	0	7	
Baltimore Ravens	3	7	3	7	_

			SCORING DRIVES			OFFE WR		TY CHIEFS (HEAD COACH	DEÉENSE LDE
TEAM	OTR	TIME	SCORING PLAY	KC	BAL	WR LT LG	14 72 70	S. Watkins E. Fisher K. Osemele	LDT RDT RDE
Ravens	1	09:20	J.Tucker 26 yd. Field Goal (11-67, 5:40)	0	3	C RG	62 75	A. Reiter M. Remmers	LB LB
Chiefs	1	06:43	P.Mahomes 3 yd. run (kick failed, wl) (6-75, 2:37)	6	3	RT	71	M. Schwartz T. Kelce	LB LCB
Chiefs	2	12:52	A.Sherman 5 yd. pass from P.Mahomes (H.Butker kick) (13-68, 6:20)	13	3	QB	15	P. Mahomes	RCB
Ravens	2	12:40	D.Duvernay 93 vd. kickoff return (J.Tucker kick) (0-0, 0:12)	13	10	RB TE	25 48	C. Edwards-Helaire N. Keizer	FS SS
Chiefs	2	06:40	T.Hill 20 yd. pass from P.Mahomes (H.Butker kick) (6-73, 3:26)	20	10	BALT		RAVENS (HEAD COACH:	JOHN HARBAUGH) DEFENSE
Chiefs	2	01:48	M.Hardman 49 vd. pass from P.Mahomes (H.Butker kick) (7-84, 2:51)	27	10	WR LT	83 79	W. Snead IV R. Stanley	DT NT
Ravens	3	06:13	J.Tucker 42 vd. Field Goal (12-55, 6:43)	27	13	LG	77	B. Bozeman	RUSH
Ravens	4	14:55	N.Boyle 5 yd. pass from L.Jackson (J.Tucker kick) (6-49, 3:02)	27	20	C RG	68 74	M. Skura T. Phillips	MLB WLB
Chiefs	4	08:14	E.Fisher 2 yd. pass from P.Mahomes (H.Butker kick) (13-75, 6:41)	34	20	RT TE QB FB RB WR	78 86 8 42 21	O. Brown Jr. N. Boyle L. Jackson P. Ricard M. Ingram II M. Brown	SAM LCB SS FS RCB DB

OFFICIALS: Referee: John Hussey (35), Back Judge: Greg Steed (12), Umpire: Roy Ellison (81), Field Judge: Steve Zimmer (33), Line Judge: Mark Steinkerchner (84), Replay Official: Kevin Stine, Side Judge: Allen Baynes (56), Down Judge: Brian Bolinger (40)

KANSAS CITY CHIEFS								
PASSING	ATT	СР	YDS	SK/YD		LG	INT	RTG
Patrick Mahomes	42	31	385	0/0		49	0	133.5
TOTAL	42	31	385	0/0	4	49	0	133.5
RUSHING	A	TT	YI	DS	AVG		LG	TD
Clyde Edwards-Helaire		20		64	3.2		16	0
Patrick Mahomes		4		26	6.5		12	1
Tyreek Hill		2		25	12.5		22	0
Darwin Thompson		2		11	5.5		10	0
Darrel Williams		2		6	3.0		6	0
Anthony Sherman		1		0	0.0		0	0
TOTAL		31	1	32	4.3		22	1
RECEIVING	N	10	YD	S	AVG		LG	TD
Sammy Watkins		7	6	2	8.9		15	0
Travis Kelce		6	8	7	14.5		29	0
Tyreek Hill		5	7	7	15.4		33	1
Clyde Edwards-Helaire		5	7	0	14.0		24	0
Mecole Hardman		4	8	1	20.3		49t	1
Darrel Williams		2		1	0.5		5	0
Anthony Sherman		1		5	5.0		5t	1
Eric Fisher		1		2	2.0		2t	1
TOTAL	3	31	38	5	12.4		49T	4
TOP DEFENSE	тот	Г	SOLO	AST	S	Ж	YDS	INT
Juan Thornhill	e	5	5	1	0	.0	0.0	0
Anthony Hitchens	Ę	5	0	5	0	.0	0.0	0
Chris Jones	Ę	5	3	2	2	.0	9.0	0
FIELD GOALS		FGM/FGA PI			PERCENT R			ESULTS
Harrison Butker			0-1		0.	0		42WL
TOTAL			0-1		0.	0		

GAME HIGHLIGHTS

- Kansas City snapped Baltimore's 14-game winning streak in regular season play. Prior to facing the Chiefs, the Ravens had not lost in the regular season since Week 4 of 2019.
- The Ravens finished with a 7.5 yards-per-carry average, which is the third-٠ highest single-game clip in franchise history (8.37 vs. Cle. on 9/14/03 & 7.7 vs. Det. on 12/13/09).
- With 83 rushing yards, **OB Lamar Jackson** passed Cam Newton for the most rushing yards ever by a OB in his first three NFL seasons: Lamar Jackson - 2,083; Cam Newton - 2,032; Russell Wilson - 1,877; Robert Griffin - 1,480.
- Rookie WR Devin Duvernay produced a 93-yard KOR-TD in the second quarter. It marked the NFL's first KOR-TD of 2020 and was the Ravens' sixth KOR-TD since 2011. Only the Vikings (7) have more KOR-TDs since '11.
- Duvernay became the fifth rookie in Ravens history to return a kickoff for a • TD: Patrick Johnson (1998), Yamon Figurs (2007), Lardarius Webb (2009) and David Reed (2010).

BALTIMORE RAVENS										
PASSING	ATT	CP	YDS	SK/YD	TD	LG	INT	RT		
Lamar Jackson	28	15	97	4/27	1	19	0	73.		
TOTAL	28	15	97	4/27	1	19	0	73.		
RUSHING	1	ATT	YD	S	AVG		LG	T		
Lamar Jackson		9	83	3	9.2		30			
Gus Edwards		4	3	9	9.8		24			
Mark Ingram II		7	3	D	4.3		11			
J.K. Dobbins		1		б	6.0		6			
TOTAL		21	15	B	7.5		30			
RECEIVING		0	YDS	1	AVG		LG	Т		
J.K. Dobbins		4	38		9.5		19			
Mark Andrews		3	22		7.3		13			
Marquise Brown		2	13		6.5		7			
Devin Duvernay		2	7	7 3.5			7			
Willie Snead IV		2	4	4 2.0			4			
Miles Boykin		1	8		8.0		8			
Nick Boyle		1	5		5.0		5t			
TOTAL		15	97	,	6.5		19			
TOP DEFENSE	TO.	r	SOLO	AST	SC	v	YDS	IN		
Chuck Clark	10	•	50LU 6	4 4	0.		0.0	IN		
Brandon Williams	-	J 7	7	4	0.	-	0.0			
Derek Wolfe		, б	1	5	0. 0.		0.0			
FIELD GOALS		FGM/FGA		Р	PERCENT		RESULT			
Justin Tucker		2-2			100.0			(26, 42		
TOTAL			2-2		100.0)				

TEAM STATISTICS	CHIEFS	RAVENS
First Downs	29	16
3rd Down Eff. (Made/Att/Pct)	10/13/77%	3/9/33%
4th Down Eff. (Made/Att/Pct)	0/2/0%	0/1/0%
Total Net Yards	517	228
Total Plays	73	53
Yards Per Play	7.1	4.3
Rushes/Net Yards	31/132	21/158
Net Passing	385	70
Pass Attempts/Completions	42/31	28/15
Had Intercepted	0	0
Sacked/Yards Lost	0/0	4/27
Punts/Average	1/58.0	3/49.0
Penalties/Yards	6/38	6/45
Fumbles/Lost	1/1	3/1
Possession Time	33:56	26:04



GAME 4: RAVENS 31, WASHINGTON 17

Baltimore (3-1) • Washington (1-3)

Sunday, October 4, 2020 • 1:00 PM EDT • FedExField • Washington nidity: 45% Wind: NE 5 m nn: 65° F Hu

ounity romp. oo it, fluinidity. 40%, while it	mpn	Attonuu	00.0	111110. E.	00
Baltimore Ravens	1	4	7	3	
Washington0	1	0	0	7	



A. Averett M. Humphrey

31

17

L. Jackson M. Ingram II M. Brown

QE RB

						OFFEN		N (HEAD COACH: RON RI	DEFENSI		_
			SCORING DRIVES			WR WR	80 17	D. Inman T. McI aurin	DL DL	91 94	R. Kerrigan D. Payne
TEAM	OTD	ТІМГ		DAL		WR	83	I. Wright	DL	93	J. Allén
TEAM	-		SCORING PLAY	BAL	WAS	G	67	W. Martin	DL	90	M. Sweat
Ravens	1	02:09	M.Ingram 1 yd. run (J.Tucker kick) (2-34, 0:42)	7	0	C	71 73	W. Schweitzer C. Roullier	LB LB	53 54	J. Bostic K. Pierre-Louis
Ravens	2	09.26	L.Jackson 50 yd. run (J.Tucker kick) (3-56, 1:30)	14	0	TE	82	L. Thomas	CB CB	23	R. Darby
					7	Ţ	74 76	G. Christian Sr.	CB	29 30	K. Fuller
Washington	Z	04.41	A.Gibson 2 yd. run (D.Hopkins kick) (10-75, 5:15)	14	/	0R	70	M. Moses D. Haskins Jr.	5	26	T. Apke L. Collins
Ravens	2	01:49	M.Andrews 25 yd. pass from L.Jackson (J.Tucker kick) (8-75, 2:52)	21	7	RB	41	J. McKissic	S	31	K. Curl
Washington			D.Hopkins 43 yd. Field Goal (3-12, 0:31)	21	10	BALTI OFFEN		RAVENS (HEAD COACH: .	JOHN HARBAUG Defensi		
Ravens			M.Andrews 22 vd. pass from L.Jackson (J.Tucker kick) (10-75, 6:18)	28	10	WR	80	M. Boykin	DT	93	C. Campbell
						LT	78	0. Brown Jr.	NT	98	B. Williams
Ravens	4	05:16	J.Tucker 46 yd. Field Goal (10-64, 6:19)	31	10	LG	77 68	B. Bozeman M. Skura	RUSH MLB	48	P. McPhee P. Queen
Washington	4	02:05	D.Haskins 1 yd. run (D.Hopkins kick) (4-42, 1:24)	31	17	RG	74	T. Phillips	WLB	58	L. Fort
ruomigion						RT	70	D. Fluker	SAM	99	M. Judon
						TE	89	M. Andrews	LCB	24	M. Peters
						TE	86	N. Boyle L. Jackson	SS FS	36	C. Clark D. Elliott
						DB	21	L. Jackson M. Ingram II	FS PCB	22	D. EIIIOII

OFFICIALS: Referee: Adrian Hill (29), Umpire: Paul King (121), Down Judge: Ed Camp (134), Side Judge: Keith Washington (7), Back Judge: Greg Steed (12), Line Judge: Kevin Codey (16), Field Judge: Dominique Pender (114), Replay Official: Mike Wimmer, Replay Assistant: Desiree Abrams

BALTIMORE RAVENS										
PASSING	ATT	CP	YDS	SK/YD	TD	LG	INT	RTG		
Lamar Jackson	21	14	193	1/2	2	33	1	107.8		
Sam Koch	1	1	15	0/0	0	15	0	118.8		
Robert Griffin III	1	0	0	0/0	0	0	1	0.0		
TOTAL	23	15	208	1/2	2	33	2	86.9		
RUSHING	1	TT	YD	S	AVG		LG	TD		
Lamar Jackson		7	5	3	7.6		50t	1		
Gus Edwards		9	3	8	4.2		13	0		
Mark Ingram II		8	3	4	4.3		8	1		
J.K. Dobbins		5	1	6	3.2		14	0		
Robert Griffin III		3		3	1.0		5	0		
TOTAL		32	14	4	4.5		50T	2		
RECEIVING		0	YDS	S	AVG		LG	TD		
Marquise Brown		4	80	5	21.5		33	0		
Mark Andrews		3	5	7	19.0		25t	2		
Miles Boykin		2	28	3	14.0		15	0		
Willie Snead IV		2	20)	10.0		10	0		
Nick Boyle		1	9	9	9.0		9	0		
Devin Duvernay		1	4	4	4.0		4	0		
Mark Ingram II		1	3	3	3.0		3	0		
J.K. Dobbins		1		1	1.0		1	0		
TOTAL		15	208	8	13.9		33	2		
TOP DEFENSE	TO	Т	SOLO	AST	S	СК	YDS	INT		
Patrick Queen	1	2	9	3	0	.0	0.0	0		
Marlon Humphrey		9	8	1	0	.0	0.0	0		
Chuck Clark		6	3	3	0	.0	0.0	0		
FIELD GOALS		FGM	/FGA	/FGA PE		Т	RESULTS			
Justin Tucker			1-1		100.	0	(46)			
TOTAL			1-1		100.	0		. ,		

- The Ravens won their eighth-straight away game, marking the NFL's longest active streak. Baltimore has scored 33.6 ppg and allowed 15.4 ppg in these victories. **QB Lamar Jackson** has thrown 18 TDs and just 5 INTs in these eight road wins, producing a 112.7 passer rating.
- The Ravens successfully converted a fourth-and-9 fake punt in the second quarter when P Sam Koch connected with **WR Miles Boykin** for a 15-yard gain. (This led to a TD catch by TE Mark Andrews later on the drive.) Koch, who is now 7-of-7 passing for 82 yards and a 115.5 career passer rating.
- **QB Lamar Jackson** became the fastest QB in league history (35 games) to reach 5,000 passing yards and 2,000 rushing yards. Additionally, Jackson's 50-yard TD run was the longest rushing score by a OB in the last five seasons. (Marcus Mariota - 87 yards in 2015 - was the last with a longer one.)
- With CB Marlon Humphrey's FF and subsequent FR by CB Marcus Peters, the Ravens forced a turnover in their 17th-consecutive game, marking the second-longest stretch in team history.

	WA	SHI	NGTON							
PASSING	ATT	CP	YDS	SK/YD	TD	LG	INT	RTG		
Dwayne Haskins Jr.	45	32	314	3/40	0	40	0	90.4		
TOTAL	45	32	314	3/40	0	40	0	90.4		
RUSHING	A	TT	YDS	;	AVG		LG	TD		
Antonio Gibson		13	46	i	3.5		10	1		
Isaiah Wright		1	g)	9.0		9	C		
J.D. McKissic		2	6	i	3.0		5	C		
Peyton Barber		3	5	5	1.7		3	C		
Dwayne Haskins Jr.		3	3	1	1.0		2	1		
TOTAL		22	69)	3.1		10	2		
RECEIVING	N	10	YDS		AVG		LG	TC		
Terry McLaurin		10	118		11.8		39	(
J.D. McKissic		7	40		5.7		12	C		
Antonio Gibson		4	82		20.5		40	(
Dontrelle Inman		4	29		7.3		13	(
Isaiah Wright		4	20		5.0		11	C		
Cam Sims		2	17		8.5		9	C		
Logan Thomas		1	8		8.0		8	C		
TOTAL	;	32	314		9.8		40	(
TOP DEFENSE	T01		SOL0	AST	SCK	(YDS	INT		
Jon Bostic	14	ļ	6	8	0.0)	0.0	(
Landon Collins	8	3	4	4	0.0)	0.0	(
Kevin Pierre-Louis	6	ò	4	2	0.0)	0.0	(
FIELD GOALS		FGM	/FGA	PE	RCENT		RE	SULTS		
Dustin Hopkins			1-2		50.0		54	54LU (43)		
TOTAL			1-2		50.0			. ,		

TEAM STATISTICS	RAVENS	WASHINGTON
First Downs	18	24
3rd Down Eff. (Made/Att/Pct)	5/11/45%	4/13/31%
4th Down Eff. (Made/Att/Pct)	2/2/100%	2/3/67%
Total Net Yards	350	343
Total Plays	56	70
Yards Per Play	6.3	4.9
Rushes/Net Yards	32/144	22/69
Net Passing	206	274
Pass Attempts/Completions	23/15	45/32
Had Intercepted	2	0
Sacked/Yards Lost	1/2	3/40
Punts/Average	3/47.0	5/45.8
Penalties/Yards	5/30	2/20
Fumbles/Lost	0/0	1/1
Possession Time	29:22	30:38



GAME 5: BENGALS 3, RAVENS 27

Cincinnati (1-3-1) • Baltimore (4-1)

Sunday, October 11, 2020 • 1:00 PM EDT • M&T Bank Stadium • Baltimore Cloudy Temp: 69° F, Humidity: 92%, Wind: ESE 3 mph • Attendance: 0 • Time: 2:57

Cincinnati Bengals0	0	0	3	_	
Baltimore Ravens 10	7	3	7		



	SCORING DRIVES							
TEAM	QTR	TIME	SCORING PLAY	CIN	BAL			
Ravens	1	10:40	J.Tucker 46 yd. Field Goal (6-52, 2:07)	0	3			
Ravens	1	00:40	M.Andrews 5 yd. pass from L.Jackson (J.Tucker kick) (15-62, 7:19)	0	10			
Ravens	2	14:56	M.Brown 2 yd. pass from L.Jackson (J.Tucker kick) (2-31, 0:24)	0	17			
Ravens	3	02:36	J.Tucker 39 yd. Field Goal (7-44, 3:32)	0	20			
Ravens	4	08:21	P.Queen 53 yd. fumble return (J.Tucker kick)	0	27			
Bengals	4	00:32	R.Bullock 38 yd. Field Goal (14-55, 7:49)	3	27			

		BENGALS (HEAD COA	CH: ZAC TAYLO	R)	
OFFE		T. David	DEFENS		C. Ulubband
WR	83	T. Boyd	DE	94	S. Hubbard
WR	18	A. Green	DE	58	C. Lawson
WR	85	T. Higgins	DT	99	C. Covington
G G C	60	M. Jordan	DT	98	D. Reader
G	62	A. Redmond	LB	56	J. Bynes
	66	T. Hopkins	LB	59	A. Davis-Gaither
OT	68	B. Hart	LB	57	G. Pratt
OT	73	J. Williams	CB	22	W. Jackson III
TE	89	D. Sample	CB	38	L. Sims
QB	9	J. Burrow	S	30	J. Bates III
HB	28	J. Mixon	S	24	V. Bell
BALT	IMORE I	RAVENS (HEAD COAC			
OFFE	NSE		DEFENS		
WR	83	W. Snead IV	DT	93	C. Campbell
LT	79	R. Stanley	NT	98	B. Williams
LG	77	B. Bozeman	RUSH	90	P. McPhee
C	68	M. Skura	MLB	48	P. Queen
RG	65	P. Mekari	WLB	58	L. Fort
RT	78	O. Brown Jr.	SAM	99	M. Judon
TE	86	N. Boyle	LCB	24	M. Peters
QB	8	L. Jackson	SS	36	C. Clark
FB	42	P. Ricard	FS	32	D. Elliott
RB	21	M. Ingram II	RCB	22	J. Smith
WR	15	M. Brown	DB	44	M. Humphrey

3

27

OFFICIALS: Referee: Jerome Boger (23), Umpire: Barry Anderson (20), Down Judge: Tripp Sutter (37), Line Judge: Rusty Baynes (59), Field Judge: Tra Blake (33), Side Judge: Scott Edwards (3), Back Judge: Brad Freeman (88), Replay Official: Ross Smith, Replay Assistant: Jamaur Law

CINCINNATI BENGALS									
ATT	СР	YDS	SK/YD	TD	LG	INT	RTG		
30	19	183	7/48	0	26	1	66.4		
30	19	183	7/48	0	26	1	66.4		
A	TT	YD	S	AVG		LG	TD		
	24	5	9	2.5		7	0		
	3	1	0	3.3		6	0		
	1		1	1.0		1	0		
	28	7	0	2.5		7	0		
	ATT 30 30	ATT CP 30 19 30 19 ATT 24 3 1	ATT CP YDS 30 19 183 30 19 183 ATT YD 24 24 5 3 1 1 1 1 1	ATT CP YDS SK/YD 30 19 183 7/48 30 19 183 7/48 ATT YDS 24 59 3 10 1 1	ATT CP YDS SK/YD TD 30 19 183 7/48 0 30 19 183 7/48 0 ATT YDS AVG 24 59 2.5 3 10 3.3 1 1.0	ATT CP YDS SK/YD TD LG 30 19 183 7/48 0 26 30 19 183 7/48 0 26 30 19 183 7/48 0 26 ATT YDS AVG 24 24 59 2.5 3 10 3.3 1 1.0 3.3	ATT CP YDS SK/YD TD LG INT 30 19 183 7/48 0 26 1 30 19 183 7/48 0 26 1 30 19 183 7/48 0 26 1 ATT YDS AVG LG LG 24 59 2.5 7 3 10 3.3 6 1 1 1.0 1		

RECEIVING	NO	YDS	-	VG	LG	TD
Joe Mixon	6	35		5.8	19	0
Tee Higgins	4	62	1	5.5	26	0
Tyler Boyd	4	42	1	0.5	14	0
Drew Sample	2	22	1	1.0	14	0
Auden Tate	1	12	1	2.0	12	0
Mike Thomas	1	6		6.0	6	0
Giovani Bernard	1	4		4.0	4	0
TOTAL	19	183		9.6	26	0
TOP DEFENSE	тот	SOLO	AST	SCK	YDS	INT
Josh Bynes	8	2	6	0.0	0.0	0
Jessie Bates III	7	6	1	0.0	0.0	0
Germaine Pratt	6	5	1	0.0	0.0	0
FIELD GOALS	FG	M/FGA	PEF	RCENT	RE	SULTS
Randy Bullock		1-1		100.0		(38)
TOTAL		1-1		100.0		

- The Ravens improved to 4-1 for the sixth time in franchise history (2000, 2006, • 2010, 2011, 2012 & 2020), including for the fourth time under head coach John Harbaugh.
- LB Patrick Queen's 52-yard FR-TD is the fifth-longest FR in Ravens history. It also marks the Ravens' second defensive TD of the season (FR-TD by LB L.J. Fort at Hou. in Week 2) and their NFL-high 11th since 2018, when Don Martindale became Baltimore's defensive coordinator.
- Baltimore's 7 overall sacks today tie for the fourth most in a game in team • history and are the most in a game since producing 7 on 11/17/19 vs. Hou.
- The Ravens' 15 QB hits today tie for their third most dating back to 2006, • when the stat began being track. (The record is 22 at Cle. in 2006.)
- P Sam Koch moved into a first-place tie with OLB Terrell Suggs for the most regular season games (229) played in Ravens history. Prior to today, Koch was tied with Ray Lewis (228) for second.

BALTIMORE RAVENS									
PASSING	ATT	CP	YDS	SK/YD	TD	LG	INT	RTG	
Lamar Jackson	37	19	180	1/9	2	30	1	71.9	
TOTAL	37	19	180	1/9	2	30	1	71.9	
RUSHING	1	ATT	YD	S	AVG	I	G	TI	
Mark Ingram II		11	5	7	5.2		20		
Devin Duvernay		1	4	2	42.0		42		
J.K. Dobbins		1	3	4	34.0	:	34		
Gus Edwards		7	2	5	3.6		6		
Lamar Jackson		2		3	1.5		7		
Marquise Brown		1		1	1.0		1		
Robert Griffin III		1	-	1	-1.0		-1		
TOTAL		24	16	1	6.7		42		
RECEIVING		NO	YDS	6	AVG	L	.G	T	
Marquise Brown		6	77	7	12.8	:	30		
Mark Andrews		6	56	ò	9.3		14		
J.K. Dobbins		3	21		7.0		9		
Devin Duvernay		2	17	7	8.5		9		
Patrick Ricard		1	7	7	7.0		7		
Nick Boyle		1	2	2	2.0		2		
TOTAL		19	180)	9.5	:	30		
TOP DEFENSE	TO	г	SOLO	AST	SC	7	YDS	IN.	
Chuck Clark		9	5	A31 4	30r 1.(-	70	IIV	
Patrick Queen		9	6	3	1.0		6.0		
Jaylon Ferguson		9 6	0 3	3	0.0		0.0		
Jaylon i ciguson		0	3	3	0.0	,	0.0		
FIELD GOALS	I	FGM/F	GA	PERC	ENT	RESULTS			
Justin Tucker			2-3		66.7	(4	(46) 61WR (39)		
TOTAL		1	2-3	66.7					

TEAM STATISTICS	BENGALS	RAVENS
First Downs	12	17
3rd Down Eff. (Made/Att/Pct)	3/16/19%	7/15/47%
4th Down Eff. (Made/Att/Pct)	2/3/67%	0/1/0%
Total Net Yards	205	332
Total Plays	65	62
Yards Per Play	3.2	5.4
Rushes/Net Yards	28/70	24/161
Net Passing	135	171
Pass Attempts/Completions	30/19	37/19
Had Intercepted	1	1
Sacked/Yards Lost	7/48	1/9
Punts/Average	7/50.1	4/44.3
Penalties/Yards	5/40	4/25
Fumbles/Lost	3/2	0/0
Possession Time	34:39	25:21



GAME 6: RAVENS 30, EAGLES 28

Baltimore (5-1) • Philadelphia (1-4-1)

Sunday, October 18, 2020 • 1:00 PM EDT • Lincoln Financial Field • Philadelphia Sunny Temp: 61° F, Humidity: 52%, Wind: SE 7 mph • Attendance: 5,500 • Time: 3:31



Baltimore Ravens14	3	7	6	
Philadelphia Eagles0	0	6	22	

								EAGLES (HEAD COA			
			SCORING DRIVES			OFFEN WR	SE 82	J. Hightower	DEFENSE	96	D. Barnett
						WR	84	G. Ward	DE	55	B. Graham
FAM (TR	TIME	SCORING PLAY	BAL	DUI	WR LG	14 67	T. Fulgham N. Herbig	DT DT	91 97	F. Cox M. Jackson
	•			DAL		C	62	J. Kelce	OLB	49	A. Singleton
avens	1	08:02	N.Boyle 7 yd. pass from L.Jackson (J.Tucker kick) (9-47, 5:13)	/	0	RG	66	J. Brown	MLB	47	N. Gerry
avens	1	00:31	G.Edwards 7 yd. run (J.Tucker kick) (5-28, 2:23)	14	0	TE	86	Z. Ertz	CB	23	N. Robey
avens			J.Tucker 46 yd. Field Goal (5-35, 2:00)	17	0	÷	63 68	J. Driscoll J. Mailata	CB CB	24 28	D. Slay W. Parks
					-	0B	11	C. Wentz	S	23	R. McLeod
avens	3	04:25	L.Jackson 37 yd. run (J.Tucker kick) (5-63, 2:52)	24	0	QB RB	26	M. Sanders	Š	21	J. Mills
agles	4	13:32	J.Croom 3 vd. pass from C.Wentz (C.Wentz-G.Ward pass) (12-81, 3:04)	24	8	BALTI		VENS (HEAD COACH	DEFENSE		
avens			J.Tucker 55 yd. Field Goal (7-38, 3:31)	27	8	WR WR	83 80	W. Snead IV	DT NT	93	C. Campbell J. Ellis
avens			J.Tucker 46 yd. Field Goal (4-2, 2:07)	30	8	IT	79	M. Boykin R. Stanlev	RUSH	90	P. McPhee
					0	ĹĠ	77	B. Bozeman	MLB	48	P. Queen
agles	4	03:48	T.Fulgham 18 yd. pass from C.Wentz (C.Wentz-J.Arcega-Whiteside pass) (11-75, 3:24)	30	16	С	68	M. Skura	WLB	58	L. Fort
adles	4	01.55	C.Wentz 1 vd. run (run failed) (4-71, 1:16)	30	22	RG RT	74 78	T. Phillips O. Brown Jr.	SAM LCB	99 24	M. Judon M. Peters
ayies		01.00		00	~~	TE	86	N. Bovle	SS	36	C. Clark
							8	L. Jackson	FS	32	D. Elliott
						QB RB WR	21	M. Ingram II	RCB	22	J. Smith
						WR	15	M. Brown	DB	44	M. Humphrey

OFFICIALS: Referee: Shawn Smith (14), Umpire: Bryan Neale (92), Down Judge: Michael Dolce (123), Field Judge: Dyrol Prioleau (109), Side Judge: Jimmy Buchanan (86), Back Judge: Dino Paganelli (105), Replay Official: Kevin Brown, Line Judge: Mark Steinkerchner (84)

BALTIMORE RAVENS											
PASSING	ATT	СР	YDS	SK/YD	TD	LG	INT	RTG			
Lamar Jackson	27	16	186	3/13	1	32	0	92.5			
TOTAL	27	16	186	3/13	1	32	0	92.5			
RUSHING	A	TT	YDS		AVG		LG	TD			
Lamar Jackson		9	108		12.0	3	37t	1			
J.K. Dobbins		9	28		3.1		16	0			
Gus Edwards		14	26		1.9		7t	1			
Mark Ingram II		5	20		4.0		9	0			
TOTAL		37	182		4.9	3	7T	2			
RECEIVING	N	10	YDS		AVG	- 1	LG	TD			
Marquise Brown		4	57		14.3		20	0			
Nick Boyle		3	33		11.0		17	1			
Devin Duvernay		3	31		10.3		17	0			
Mark Andrews		2	21		10.5		11	0			
J.K. Dobbins		2	1		0.5		2	0			
Willie Snead IV		1	32		32.0	:	32	0			
Miles Boykin		1	11		11.0		11	0			
TOTAL		16	186		11.6	;	32	1			
TOP DEFENSE	TOT		SOLO	AST	SCK	[YDS	INT			
Marlon Humphrey	8	3	8	0	1.0		6.0	0			

	-	-	-			-
L.J. Fort	6	5	1	0.0	0.0	0
Calais Campbell	5	4	1	3.0	23.0	0
FIELD GOALS	FGM/	FGA	PERC	ENT	RES	ULTS
Justin Tucker		3-3		00.0	(46, 55, 46)	
TOTAL		3-3	1	00.0		

GAME HIGHLIGHTS

- P Sam Koch, who was a Ravens' sixth-round draft pick in 2006, set the record for the most regular season games (230) played in Ravens history.
- DE Calais Campbell's 3 sacks (his 17th-career multi-sack performance) tie him for the second-most games with three-plus sacks since 2014. Campbell also tied a career high with 4 TFL.
- **OB Lamar Jackson** (108 rushing yards) collected his seventh-career 100yard rushing game. The Ravens have rushed for 100 or more yards in 29consecutive games.
- For the third time in team history, Baltimore has started a season 5-1, matching the 2000 and 2012 seasons.
- The Ravens have forced a turnover in 19-consecutive games, marking the . NFL's longest active streak. The 19-straight games stand as the secondlongest stretch in franchise history (28 from 1999-2001).

	PHILAD	ELPH	IIA EAC	SLES_				
PASSING	ATT	CP	YDS	SK/YD	TD	LG	INT	RTG
Carson Wentz	40	21	213	6/43	2	50	0	84.7
TOTAL	40	21	213	6/43	2	50	0	84.7
RUSHING		ATT	YDS	S	AVG	LC	;	TD
Miles Sanders		9	118	В	13.1	74	1	(
Carson Wentz		5	49	9	9.8	40)	1
Jalen Hurts		2	23	3	11.5	20)	C
Boston Scott		2	4	4	2.0	Ę	5	C
TOTAL		18	194	4	10.8	74	1	1
RECEIVING		NO	YDS		AVG	LG	;	TD
Travis Fulgham		6	75		12.5	19)	1
Zach Ertz		4	33		8.3	11		C
Richard Rodgers		3	31		10.3	16	ò	C
Greg Ward		2	19		9.5	13	3	C
Boston Scott		2	5		2.5	4	ŀ	(
John Hightower		1	50	50.0		50)	(
Jalen Hurts		1	3		3.0	3	3	(
Jason Croom		1	3		3.0	31		1
Miles Sanders		1	-6		-6.0	-6		(
TOTAL		21	213		10.1	50)	2
TOP DEFENSE	TO	т	SOLO	AST	SCK	X Y	DS	INT
Alex Singleton		9	4	5	0.0) (0.0	(
Nathan Gerry		8	6	2	0.0) (0.0	(
Brandon Graham		6	5	1	2.0) 2	2.0	C
FIELD GOALS		FGM/FGA			PERCENT			SULTS
Jake Elliott		0-1			0.0			52WF
TOTAL			0-1		0.0			

30 28

TEAM STATISTICS	RAVENS	EAGLES
First Downs	17	19
3rd Down Eff. (Made/Att/Pct)	6/16/38%	3/12/25%
4th Down Eff. (Made/Att/Pct)	0/0/0%	1/3/33%
Total Net Yards	355	364
Total Plays	67	64
Yards Per Play	5.3	5.7
Rushes/Net Yards	37/182	18/194
Net Passing	173	170
Pass Attempts/Completions	27/16	40/21
Had Intercepted	0	0
Sacked/Yards Lost	3/13	6/43
Punts/Average	7/46.4	6/49.2
Penalties/Yards	12/132	3/20
Fumbles/Lost	2/0	4/1
Possession Time	36:30	23:30



GAME 7: STEELERS 28, RAVENS 24

Pittsburgh (7-0) • Baltimore (5-2)

Sunday, November 1, 2020 • 1:00 PM EST • M&T Bank Stadium • Baltimore Cloudy, Light Rain Temp: 52° F, Humidity: 97%, Wind: SSW 7 mph • Attendance: 4,345 • Time: 3:19

7

7



Pittsburgh Steelers	0	14
Baltimore Ravens	10	0

			SCORING DRIVES		
TEAM	QTR	TIME	SCORING PLAY	PIT	BAL
Steelers	1	14:06	R.Spillane 33 yd. interception return (C.Boswell kick)	7	0
Ravens	1	08:44	M.Boykin 6 yd. pass from L.Jackson (J.Tucker kick) (9-75, 5:22)	7	7
Ravens	2	07:24	G.Edwards 1 yd. run (J.Tucker kick) (9-80, 5:18)	7	14
Ravens	2	00:00	J.Tucker 51 yd. Field Goal (15-59, 3:44)	7	17
Steelers	3	13:21	E.Ebron 18 yd. pass from B.Roethlisberger (C.Boswell kick) (2-21, 0:43)	13	17
Steelers	3	05:38	J.Conner 1 yd. run (C.Boswell kick) (10-77, 6:10)	21	17
Ravens	4	11:56	M.Brown 3 yd. pass from L.Jackson (J.Tucker kick) (8-53, 3:58)	21	24
Steelers	4	07:29	C.Claypool 8 yd. pass from B.Roethlisberger (C.Boswell kick) (8-80, 4:27)	28	24

	BURG	I STEELERS (HEAD COACH	: MIKE TOMLIN)		
OFFEI	ISE		DEFENS	2	
WR	18	D. Johnson	DE	94	T. Alualu
WR	19	J. Smith-Schuster	DE	91	S. Tuitt
T	78	A. Villanueva	DT	97	C. Heyward
LG	71	M. Feiler	LB	48	B. Dupree
С	53	M. Pouncey	LB	41	R. Spillane
C RG	66	D. DeCastro	LB	90	T. Watt
RT	76	C. Okorafor	LB	98	V. Williams
TE	85	E. Ebron	CB	23	J. Haden
TE	89	V. McDonald	CB	22	S. Nelson
QB	7 30	B. Roethlisberger	S S	34	T. Edmunds
RB	30	J. Conner	S	39	M. Fitzpatrick
BALTI	MORE	RAVENS (HEAD COACH: JO	DHN HARBAUGH)	
OFFEI	ISE		DEFENS		
WR	80	M. Boykin	DT	93	C. Campbell B. Williams
T	79	R. Stanley	NT	98	B. Williams
LG	77	B. Bozeman	RUSH	90	P. McPhee
С	68	M. Skura	MLB	48	P. Queen
RG	74	T. Phillips	MLB	49	C. Board
RT	78	O. Brown Jr.	WLB	58	L. Fort
TE	86	N. Boyle	SAM	99	M. Judon
QB	8	L. Jackson	LCB	24	M. Peters
FB	42	P. Ricard	SS	36	C. Clark
RB	35	G. Edwards	FS	32	D. Elliott
WR	15	M. Brown	RCB	44	M. Humphrey

28

24

OFFICIALS: Line Judge: Daniel Gallagher, Replay Official: Mike Wimmer, Down Judge: Danny Short (113), Side Judge: Boris Cheek (41), Field Judge: Rick Patterson (15), Umpire: Bruce Stritesky (102), Referee: Brad Allen (122), Back Judge: Jimmy Russell (82)

	PITTSBL	IRGH	I STEE	LERS			
PASSING	ATT	СР	YDS	SK/YD	TD	LG IN	T RTG
Ben Roethlisberger	32	21	182	2/9	2	24	0 101.3
TOTAL	32	21	182	2/9	2	24	0 101.3
RUSHING	ŀ	TT	YD	S	AVG	LG	TD
James Conner		15	4	17	3.1	18	1
Anthony McFarland		1		1	1.0	1	0
TOTAL		16	4	18	3.0	18	1
RECEIVING	1	10	YDS	S	AVG	LG	TD
JuJu Smith-Schuster		7	7 67		9.6	24	0
Chase Claypool		5	42	42 8.4		10	1
Eric Ebron		4	48		12.0	18t	1
James Conner		3	13 4		4.3 13		0
Diontae Johnson		1	(5	6.0	6	0
Ray-Ray McCloud		1	(5	6.0	6	0
TOTAL		21	182	2	8.7	24	2
TOP DEFENSE	TO	Г	SOLO	AST	SC	K YE	S INT
Robert Spillane	1.	1	10	1	0.	0 0	.0 1
Stephon Tuitt	9	9		1	2.	0 15	.0 0
Joe Haden		7	6	1	0.	0 0	.0 0
FIELD GOALS			/FGA	P	ERCENT		RESULTS
No Field Goals							

- The Ravens have forced a turnover in 20-consecutive games, marking the NFL's longest active streak. Baltimore's current 20-game streak of forcing a turnover is the second longest in franchise history (28 from 1999-2001).
- The Ravens have now scored at least 20 points in 30-consecutive games, tying Denver (2011-14) for the longest such streak in NFL history. Baltimore's 20-point streak dates back to Week 11 of 2018, when **QB Lamar Jackson** started his first NFL game.
- The Ravens have now rushed for at least 100 yards in 30-consecutive games, tying the Carolina Panthers (2014-16) for the third-longest streak in NFL history.
- Baltimore racked up 265 rushing yards, tying its ninth-best output in franchise history. It marked the Ravens' first-ever loss when rushing for at least 207 yards in a game, and the team is now 35-1 in such games.
- For the first time in Ravens history, three different Ravens tallied 50-plus rushing yards in the *first* half of a game (Dobbins – 69; Edwards – 56; Jackson – 54). Baltimore racked up 179 rushing yards on 28 carries in the first half.

	BALTII	MORI	E RAVEI	NS				
PASSING	ATT	CP	YDS	SK/YD	TD	LG	INT	RTG
Lamar Jackson	28	13	208	4/16	2	39	2	65.8
TOTAL	28	13	208	4/16	2	39	2	65.8
RUSHING	1	١T	YDS		AVG		LG	T
J.K. Dobbins		15	113		7.5		28	(
Gus Edwards		16	87		5.4		25	-
Lamar Jackson		16	65		4.1		14	(
TOTAL		47	265		5.6		28	1
RECEIVING		00	YDS		AVG		LG	TI
Willie Snead IV		5	106		21.2		34	(
Mark Andrews		3	32		10.7		18	(
Miles Boykin		2	20		10.0		14	
Devin Duvernay		1	39		39.0		39	(
J.K. Dobbins		1	8		8.0		8	
Marquise Brown		1	3		3.0		3t	
TOTAL		13	208		16.0		39	:
TOP DEFENSE	T0	Г	SOLO	AST	SCK		YDS	IN
DeShon Elliott		7	4	3	0.5		1.0	(
Marcus Peters		5	3	2	0.0		0.0	(
Marlon Humphrey		4	2	2	0.0		0.0	
FIELD GOALS		FGM	/FGA	PI	ERCENT		RE	SULTS
Justin Tucker			1-1		100.0			(51
TOTAL			1-1		100.0			

TEAM STATISTICS	STEELERS	RAVENS
First Downs	19	25
3rd Down Eff. (Made/Att/Pct)	3/9/33%	8/15/53%
4th Down Eff. (Made/Att/Pct)	0/0/0%	1/2/50%
Total Net Yards	221	457
Total Plays	50	79
Yards Per Play	4.4	5.8
Rushes/Net Yards	16/48	47/265
Net Passing	173	192
Pass Attempts/Completions	32/21	28/13
Had Intercepted	0	2
Sacked/Yards Lost	2/9	4/16
Punts/Average	6/42.2	3/39.7
Penalties/Yards	3/30	9/110
Fumbles/Lost	3/1	4/2
Possession Time	24:38	35:22



GAME 8: RAVENS 24, COLTS 10

Baltimore (6-2) • Indianapolis (5-3)

Sunday, November 8, 2020 • 1:00 PM EST • Lucas Oil Stadium • Indianapolis Sunny Temp: 76° F, Humidity: 50%, Wind: South 4 mph • Attendance: 12,200 • Time: 3:03



Baltimore Ravens7	0	7	10	
Indianapolis Colts7	3	0	0	

			SCORING DRIVES		
TEAM	QTR	TIME	SCORING PLAY	BAL	IND
Colts	1	05:33	J.Taylor 1 yd. run (R.Blankenship kick) (8-65, 4:41)	0	7
Ravens	1	01:11	C.Clark 65 yd. fumble return (J.Tucker kick)	7	7
Colts	2	00:45	R.Blankenship 43 yd. Field Goal (11-68, 4:38)	7	10
Ravens	3	05:43	G.Edwards 1 yd. run (J.Tucker kick) (10-54, 5:15)	14	10
Ravens	4	11:08	L.Jackson 9 vd. run (J.Tucker kick) (14-75, 8:23)	21	10
Ravens	4	02:08	J.Tucker 48 yd. Field Goal (4-6, 2:12)	24	10

_						
	INDIA	NAPOLI	S COLTS (HEAD COACH	: FRANK REICH)		
	OFFEI			DEFENSE		
	LT	74	A. Castonzo	DE	50	J. Houston
	LG	56	Q. Nelson	DT	99	D. Buckner
	С	78	R. Kelly	NT	90	G. Stewart
)	RG	64	M. Glowinski	DE	96	D. Autry
	RT	72	B. Smith	WLB	53	D. Leonard
	TE	84	J. Doyle	MLB	54	A. Walker
	WR	11	M. Pittman Jr.	FS	32	J. Blackmon
	WR	83	M. Johnson	SS	37	K. Willis
	WR	14	Z. Pascal	CB	23	K. Moore II
	QB	17	P. Rivers	CB	27	X. Rhodes
	RB	28	J. Taylor AVENS (HEAD COACH:	CB	26	R. Ya-Sin
	BALT	MORE R	AVENS (HEAD COACH:	JOHN HARBAUGH)	
	OFFE	NSE		DEFENSE	í.	
	WR	83	W. Snead IV	DT	93	C. Campbell
	WR	80	M. Boykin	NT	98	B. Williams
	LT	78	O. Brown Jr.	RUSH	91	Y. Ngakoue
	LG	77	B. Bozeman	MLB	48	P. Oueen
	С	68	M. Skura	WLB	40	M. Harrison
	RG	65	P. Mekari	SAM	99	M. Judon
	RT	70	D. Fluker	LCB	24	M. Peters
	TE	86	N. Boyle	SS	36	C. Clark
	QB	8	L. Jackson	FS	32	D. Elliott
	RB	35	G. Edwards	RCB	22	J. Smith
	WR	15	M. Brown	DB	38	T. Bonds

24 10

OFFICIALS: Referee: Adrian Hill (29), Umpire: Paul King (121), Down Judge: Ed Camp (134), Line Judge: Kevin Codey (16), Field Judge: Dominique Pender (114), Side Judge: Keith Washington (7), Back Judge: Greg Steed (12), Replay Official: Saleem Choudhry, Replay Assistant: Chad Adams

BALTIMORE RAVENS										
PASSING	ATT	СР	YDS	SK/YD	TD	LG I	NT	RTG		
Lamar Jackson	23	19	170	2/14	0	21	0	97.5		
TOTAL	23	19	170	2/14	0	21	0	97.5		
RUSHING	A	TT	YDS	6	AVG	LG		TD		
Lamar Jackson		13	58	3	4.5	91		1		
J.K. Dobbins		12	30)	2.5	8		0		
Gus Edwards		11	23	3	2.1	5		1		
Matt Skura		1	()	0.0	0		0		
Devin Duvernay		1	-1	1	-1.0	-1		0		
TOTAL		38	11()	2.9	9T		2		
RECEIVING	1	10	YDS		AVG	LG		TD		
Nick Boyle		4	46		11.5	21		0		
Willie Snead IV		4	37		9.3	14		0		
Marquise Brown		3	38		12.7	20		0		
Mark Andrews		3	22		7.3	13		0		
Gus Edwards		2	11		5.5	7		0		
J.K. Dobbins		2	5		2.5	6		0		
Miles Boykin		1	11		11.0	11		0		
TOTAL		19	170		8.9	21		0		
TOP DEFENSE	T01	Г	SOLO	AST	SCK	C YE)S	INT		
Matthew Judon	7	7	5	2	0.0) ()	.0	0		
Jimmy Smith	f	ò	4	2	0.0) ()	.0	0		
Malik Harrison	6	5	3	3	0.0) 0	.0	0		
FIELD GOALS		FGM	/FGA	Р	ERCENT		RE	SULTS		
Justin Tucker			1-1		100.0			(48)		
TOTAL			1-1		100.0			()		

- With his third INT this season, CB Marcus Peters' 38 takeaways are the most through an NFL player's first 85 career games. Peters also forced a fumble that led to a S Chuck Clark FR-TD
- The Ravens have scored at least 20 points in 31-straight games, setting a record for the longest streak in NFL history. The 20-point streak dates back to Week 11 of 2018, when **QB Lamar Jackson** started his first NFL game.
- The Ravens have rushed for at least 100 yards in 31-consecutive games, the third-longest streak in NFL history.
- Dating back to Week 5 of 2019, Baltimore has won 10-straight road victories, the NFL's longest active streak.
- The Ravens have forced a turnover in 21-consecutive games, marking the NFL's longest active streak.
- With the win, Jackson tied Hall of Famer Dan Marino for the most victories (25) by a QB in his first 30 regular season starts.

	NDIAN	APO	LIS CO	LTS						
PASSING	ATT	СР	YDS	SK/YD	TD	LG	INT	RTO		
Philip Rivers	43	25	227	0/0	0	21	1	62.8		
Jacoby Brissett	1	0	0	0/0	0	0	0	39.0		
TOTAL	44	25	227	0/0	0	21	1	61.		
RUSHING	A	TT	YD	S	AVG		LG	TI		
Jordan Wilkins		11	3	19	3.5		11			
DeMichael Harris		2	2	8	14.0		16	(
Jonathan Taylor		6	2	7	4.5		11			
Nyheim Hines		2	1	8	9.0		14			
TOTAL		21	11	2	5.3		16			
RECEIVING	N	10	YDS	S	AVG		LG	TI		
Zach Pascal		5	55	5	11.0		20			
Michael Pittman Jr.		4	56	б	14.0		18	(
DeMichael Harris		4	2	7	6.8		13			
Mo Alie-Cox		3	43	3	14.3		21			
Nyheim Hines		2	20	D	10.0		17			
Marcus Johnson		2	14	4	7.0		10	(
Jonathan Taylor		2	7		3.5		5			
Jordan Wilkins		2	-1	1	-0.5		1			
Trey Burton		1	(б	6.0		6			
TOTAL	:	25	227	7	9.1		21			
TOP DEFENSE	T01		SOLO	AST	SC	(YDS	IN		
Darius Leonard	15		13	2	0.0	-	0.0			
Bobby Okereke	ç)	7	2	0.0)	0.0	(
Khari Willis	ç)	8	1	0.0)	0.0			
FIELD GOALS		FGM	/FGA	Р	PERCENT			RESULTS		
Rodrigo Blankenship			1-1		100.0			(43		
TOTAL			1-1		100.0					

TEAM STATISTICS	RAVENS	COLTS
First Downs	19	20
3rd Down Eff. (Made/Att/Pct)	5/13/38%	2/12/17%
4th Down Eff. (Made/Att/Pct)	1/1/100%	2/4/50%
Total Net Yards	266	339
Total Plays	63	65
Yards Per Play	4.2	5.2
Rushes/Net Yards	38/110	21/112
Net Passing	156	227
Pass Attempts/Completions	23/19	44/25
Had Intercepted	0	1
Sacked/Yards Lost	2/14	0/0
Punts/Average	6/44.7	4/51.0
Penalties/Yards	5/55	4/30
Fumbles/Lost	3/1	2/1
Possession Time	33:26	26:34



GAME 9: RAVENS 17, PATRIOTS 23

Baltimore (6-3) • New England (4-5)

Sunday, November 15, 2020 • 8:20 PM EST • Gillette Stadium • New England Rain Temp: 52° F, Humidi

ity: 81%, Wind: SE 13 m	ph • Atter	idance: 0 •	Time: 2	:53	17 23	
0	10	7	0	_	17	
0	13	10	0	_	23	



Baltimore Ravens0	10	7	0	_
New England Patriots0	13	10	0	—

			SCORING DRIVES	
TEAM	QTR	TIME	SCORING PLAY	BAL
Ravens	2	14:54	W.Snead 6 yd. pass from L.Jackson (J.Tucker kick) (13-94, 8:04)	7
Patriots	2	11:46	R.Burkhead 7 yd. pass from C.Newton (N.Folk kick) (7-75, 3:08)	7
Ravens	2	05:32	J.Tucker 24 yd. Field Goal (11-69, 6:14)	10
Patriots	2	01:02	R.Burkhead 24 yd. pass from J.Meyers (kick failed, wl) (10-75, 4:30)	10
Patriots	3	13:17	C.Newton 4 yd. run (N.Folk kick) (4-75, 1:43)	10
Patriots	3	06:24	N.Folk 20 yd. Field Goal (7-35, 3:16)	10
Ravens	3	00:08	W.Snead 18 yd. pass from L.Jackson (J.Tucker kick) (11-75, 6:16)	17

		NEW	ENGL	AND PATRIOTS (HEAD COACH: BILL BELICHIC	K)		
		OFFE	NSE		DEFENS	SE	
		WR	10	D. Byrd	DE	93	L. Guy
		WR	16	J. Meyers	DE	99	B. Cowart
		LT	76	I. Wynn	NT	98	C. Davis
BAL	NE	LG	62	J. Thuney	OLB	50	C. Winovich
7	0	С	60	D. Andrews	OLB	55	J. Simon
/	U	RG	69	S. Mason	LB	59	T. Hall
7	7	RT	71	M. Onwenu	RCB	27	J. Jackson
		TE	85	R. Izzo	LCB	30	J. McCourty
10	7	QB	1	C. Newton	S S S	35	K. Dugger
	4.0	RB	37	D. Harris	S	21	A. Phillips
10	13	FB	47	J. Johnson	S	32	D. McCourty
10	20			RE RAVENS (HEAD COACH: JOHN HARBAUGH)			
10	20	OFFE			DEFENS		
10	23	WR	80	M. Boykin	DT	92	J. Madubuike
		LT	78	O. Brown Jr.	NT	98	B. Williams
17	23	LG	77	B. Bozeman	DE	95	D. Wolfe
		С	68	M. Skura	RUSH	91	Y. Ngakoue
		RG	65	P. Mekari	MLB	48	P. Queen
		RT	70	D. Fluker	WLB	40	M. Harrison
		TE	86	N. Boyle	SAM	99	M. Judon
		TE	89	M. Andrews	LCB	24	M. Peters
		QB	8	L. Jackson	SS	36	C. Clark
		RB	21	M. Ingram II	FS	32	D. Elliott
		WR	15	M. Brown	RCB	44	M. Humphrey

OFFICIALS: Referee: Shawn Hochuli (83), Umpire: Ramon George (128), Down Judge: Sarah Thomas (53), Line Judge: Carl Johnson (101), Field Judge: Tom Hill (97), Side Judge: Chad Hill (125), Replay Official: Brian Matoren, Back Judge: Rich Martinez (39)

E	BALTIN	10R	E RAVE	NS				
PASSING	ATT	СР	YDS	SK/YD	TD	LG	INT	RTG
Lamar Jackson	34	24	249	2/7	2	31	1	98.8
TOTAL	34	24	249	2/7	2	31	1	98.8
RUSHING	A	TT	YDS		AVG		LG	TD
Lamar Jackson		11	55	i	5.0		11	0
Gus Edwards		7	42		6.0		11	0
J.K. Dobbins		5	13		2.6		4	0
Mark Ingram II		5	5	i	1.0		5	0
TOTAL		28	115	i	4.1		11	0
RECEIVING	1	10	YDS		AVG	l	.G	TD
Mark Andrews		7	61		8.7		13	0
Willie Snead IV		5	64		12.8		21	2
Devin Duvernay		3	45		15.0		19	0
Mark Ingram II		2	24		12.0		17	0
Marquise Brown		2	14	7.0			8	0
Gus Edwards		1	31	31 31.0		:	31	0
Nick Boyle		1	4		4.0		4	0
Justice Hill		1	3		3.0		3	0
Patrick Ricard		1	2		2.0		2	0
J.K. Dobbins		1	1		1.0		1	0
TOTAL	:	24	249		10.4	;	31	2
TOP DEFENSE	T01	Γ	SOL0	AST	SC	(YDS	INT
Patrick Queen	ç)	5	4	0.0)	0.0	0
Chuck Clark	7	7	5	2	0.0)	0.0	0
Derek Wolfe	7	7	3	4	0.0)	0.0	0
FIELD GOALS		FGM	FGM/FGA PER			ERCENT RESU		
Justin Tucker			1-1		100.0			(24)
TOTAL			1-1		100.0			

- WR Willie Snead IV caught two touchdown passes from QB Lamar Jackson, good for Snead's fourth-career multi-TD game and second as a Raven.
- Jackson joined Cam Newton as the only QBs to rush for at least 500 yards in • each of their first three professional seasons.
- With 115 rushing yards, the Ravens have rushed for at least 100 yards in 32-• consecutive games, the third-longest streak in NFL history.
- Baltimore snapped its streak (31-straight games) of scoring at least 20 points. ٠ The 31-straight games set a record for the longest streak in NFL history.
- The Ravens also snapped two other streaks: the team's 10-straight road . victories streak ended, while the Ravens did not force a turnover for the first time in 21-consecutive games.

NEW ENGLAND PATRIOTS										
PASSING	ATT	СР	YDS	SK/YD	TD	LG	INT	RTG		
Cam Newton	17	13	118	1/7	1	26	0	114.3		
Jakobi Meyers	1	1	24	0/0	1	24	0	158.3		
TOTAL	18	14	142	1/7	2	26	0	136.6		
RUSHING		ATT	YD	S	AVG		LG	TD		
Damien Harris		22	12	21	5.5		25	0		
Rex Burkhead		6	3	31	5.2		9	0		
Cam Newton		11	2	21	1.9		8	1		
TOTAL		39	17	'3	4.4		25	1		
RECEIVING		NO	YDS	2	AVG		LG	TD		
Jakobi Meyers		5	59		11.8		26	0		
Rex Burkhead		4	3		8.8		24t	2		
Jakob Johnson		2	20		10.0		12	0		
James White		2	2		4.0		4	0		
Ryan Izzo		1	20)	20.0		20	0		
TOTAL		14	142	•	10.1		26	2		

TOP DEFENSE	тот	SOLO	AST	SCK	YDS	INT
Kyle Dugger	12	7	5	0.0	0.0	0
Terez Hall	10	8	2	0.0	0.0	0
Chase Winovich	7	6	1	0.0	0.0	0
FIELD GOALS		FGM/FGA	Р	ERCENT	F	RESULTS
Nick Folk		1-1		100.0		(20)
TOTAL		1-1		100.0		

TEAM STATISTICS	RAVENS	PATRIOTS
First Downs	19	25
3rd Down Eff. (Made/Att/Pct)	6/13/46%	5/11/45%
4th Down Eff. (Made/Att/Pct)	1/3/33%	1/1/100%
Total Net Yards	357	308
Total Plays	64	58
Yards Per Play	5.6	5.3
Rushes/Net Yards	28/115	39/173
Net Passing	242	135
Pass Attempts/Completions	34/24	18/14
Had Intercepted	1	0
Sacked/Yards Lost	2/7	1/7
Punts/Average	3/50.3	4/43.3
Penalties/Yards	8/64	3/18
Fumbles/Lost	3/0	0/0
Possession Time	32:34	27:26



GAME 10: TITANS 30, RAVENS 24 (0T)

Tennessee (7-3) • Baltimore (6-4)

Sunday, November 22, 2020 • 1:00 PM EST • M&T Bank Stadium • Baltimore Cloudy Temp: 53° F, Humidity: 67%, Wind: East 6 mph • Attendance: 0 • Time: 3:13



Tennessee Titans7	3	3	11 6 —	30
Baltimore Ravens 3	11	7	30—	24

						TENNE		ITANS (HEAD COACH: M	IKE VRABEL) DEFENSE	_	
	SCORING DRIVES						11 70	A. Brown T. Sambrailo	DE NT	94 90	J. Crawford D. Jones
TEAM	OTR	TIME	SCORING PLAY	TEN	BAI	LG	62 60	A. Brewer	DT OLB	98 50	J. Simmons D. Roberson
	1					RG	64	B. Jones N. Davis	OLB	50	H. Landry III
Titans	1	08:37	J.Smith 1 yd. pass from R.Tannehill (S.Gostkowski kick) (9-79, 5:16) (6-73, 2:37) (6-73, 2:37)	/	0	RT	71	D. Kelly	ILB	54	R. Evans
Ravens	1	01:50	J.Tucker 30 yd. Field Goal (13-63, 6:47)	7	3	TE	81	J. Smith	ILB	55	J. Brown
Ravens	2		J. Tucker 27 vd. Field Goal (7-13, 3:03)	7	6	QB	87 17	G. Swaim R. Tannehill	CB CB	39 21	B. Borders M. Butler
			, , ,		-	RB	22	D. Henry	SS	37	A. Hooker
Ravens	2	05:17	J.Dobbins 2 yd. run (L.Jackson-J.Dobbins pass) (9-60, 4:08)	7	14	FB	41	K. Blasingame	FS	31	K. Byard
Titans	2	00:48	S.Gostkowski 40 vd. Field Goal (14-53, 4:29)	10	14	BALTI		AVENS (HEAD COACH: J	OHN HARBAUG DEFENSE		
Ravens			M.Andrews 31 yd. pass from L.Jackson (J.Tucker kick) (7-74, 3:52)	10	21	WR	83	W. Snead IV O. Brown Jr.	DT NT	92	J. Madubuike J. Ellis
Titans			S.Gostkowski 40 yd. Field Goal (8-53, 4:01)	13	21	LG	78	B. Bozeman	DE	95	D. Wolfe
						С	65	P. Mekari	RUSH	90	P. McPhee
Titans	4	11:12	S.Gostkowski 22 yd. Field Goal (12-81, 5:34)	16	21	RG	72	B. Powers D. Fluker	MLB	48	P. Queen
Titans	4	02:18	A.Brown 14 yd. pass from R.Tannehill (R.Tannehill run) (10-90, 5:25)	24	21	RT	68	M. Skura	WLB SAM	40 99	M. Harrison M. Judon
				24	24	QB	8	L. Jackson	LCB	24	M. Peters
Ravens			J.Tucker 29 yd. Field Goal (9-65, 2:03)			FB	42	P. Ricard	SS	36	C. Clark
Titans	0T	05:21	D.Henry 29 yd. run	30	24	RB	35	G. Edwards M. Brown	FS RCB	32	D. Elliott M. Humphrey

OFFICIALS: Referee: Alex Kemp (55), Umpire: Carl Paganelli (124), Down Judge: Dana McKenzie (8), Line Judge: Greg Bradley (98), Field Judge: Terry Brown (43), Side Judge: Jabir Walker (26), Back Judge: Matt Edwards (96), Replay Official: James Nicholson, Replay Assistant: Jamaur Law

TENNESSEE TITANS											
PASSING	ATT	CP	YDS	SK/YD	TD	LG	INT	RTG			
Ryan Tannehill	31	22	259	2/16	2	50	1	104.1			
Logan Woodside	1	1	7	0/0	0	7	0	95.8			
TOTAL	32	23	266	2/16	2	50	1	104.4			
RUSHING	A	TT	YD	S	AVG		LG	TD			
Derrick Henry		28	13	3	4.8		29t	1			
Ryan Tannehill		4	3	5	8.8		21	0			
Cameron Batson		1		4	4.0		4	0			
D'Onta Foreman		1		1	1.0		1	0			
TOTAL		34	17	3	5.1		29T	1			
RECEIVING	1	0	YD	S	AVG		LG	TD			
Corey Davis		5		113			50	0			
A.J. Brown		4		2	15.5		25	1			
Anthony Firkser		4		3	8.3		12	0			
Jonnu Smith		4		0	5.0		8	1			
Cameron Batson		2	21		10.5		14	0			
Geoff Swaim		1			9.0		9	0			
Nick Westbrook-Ikhine		1	7		7.0		7	0			
Jeremy McNichols		1	2		2.0		2	0			
Derrick Henry		1		1	-1.0		-1	0			
TOTAL		23	26	6	11.6		50	2			
TOP DEFENSE	TO	Г	SOLO	AST	SC	к	YDS	INT			
Rashaan Evans	9	9	5	4	0	.0	0.0	0			
Harold Landry III	-	7	4	3	3 1.0		9.0	0			
Kevin Byard	-	7	5	2	0	.0	0.0	0			
FIELD GOALS		FGM/	/FGA	PE	RCENT		R	ESULTS			
Stephen Gostkowski			3-3		100.0		(40	40, 22)			
TOTAL			3-3		100.0						

- Baltimore last played an OT game on 10/6/19 at Pittsburgh, winning 26-23. Prior to today, the Ravens' last OT loss occurred on 12/9/18, when Baltimore dropped a 27-24 decision at Kansas City.
- Since **OB Lamar Jackson** became the Ravens' starter in Week 11 of 2018, Baltimore has rushed for at least 100 yards in 33-straight games, marking the third-longest streak in NFL history.
- OLB Tyus Bowser recorded the second INT of his career, returning the theft 25 yards. His play led to a 30-yard K Justin Tucker, giving Baltimore its first points of the game. Bowser's first-career INT occurred in his second-ever NFL game on 9/17/17 vs. Cleveland.
- **TE Mark Andrews** recorded a season-high 93 receiving yards including a 31-yard TD on 5 catches. It marked the fifth time in his career that he's notched at least 90 receiving yards in a game. Andrews has now totaled 19-career receiving TDs, tying WR Torrey Smith for the most by a player who was drafted by the Ravens in his first three NFL seasons.

	BALTII	MORE	E RAVE	INS				
PASSING	ATT	СР	YDS	SK/YD	TD	LG	INT	RTO
Lamar Jackson	29	17	186	1/9	1	31	1	74.8
TOTAL	29	17	186	1/9	1	31	1	74.8
RUSHING	l	TT	YD	-	AVG	L	-	TI
J.K. Dobbins		15	7	0	4.7	1	1	
Lamar Jackson		13	5	1	3.9	1	-	
Gus Edwards		3		6	2.0		3	
Mark Ingram II		2		2	1.0		2	
TOTAL		33	12	9	3.9	1	4	
RECEIVING	1	10	YDS		AVG	L	-	Т
Mark Andrews		5	96		19.2	31	t	
Dez Bryant		4	28		7.0	1	6	
Willie Snead IV		3	23		7.7		9	
J.K. Dobbins		2	15		7.5		9	
James Proche II		1	14		14.0	1	4	
Devin Duvernay		1	5		5.0		5	
Patrick Ricard		1	5		5.0		5	
TOTAL		17	186		10.9	31	Т	
TOP DEFENSE	T0 ⁻		SOLO	AST	SCK	-	DS	IN
Patrick Queen		9	3	6	0.0		0.0	
Marlon Humphrey		3	8	0	0.0		0.0	
Malik Harrison		7	3	4	0.0		0.0	
		EGM/	ECA	DFI	OCENT		DE	CIII T

Malik Harrison	7	3	4	0.0	0.0	0
FIELD GOALS	FGM/	FGA	PERC	ENT	RES	ULTS
Justin Tucker		3-3	1	00.0	(30, 2	7, 29)
TOTAL		3-3	1	00.0		

TEAM STATISTICS	TITANS	RAVENS
First Downs	26	21
3rd Down Eff. (Made/Att/Pct)	5/12/42%	9/15/60%
4th Down Eff. (Made/Att/Pct)	1/1/100%	0/0/0%
Total Net Yards	423	306
Total Plays	68	63
Yards Per Play	6.2	4.9
Rushes/Net Yards	34/173	33/129
Net Passing	250	177
Pass Attempts/Completions	32/23	29/17
Had Intercepted	1	1
Sacked/Yards Lost	2/16	1/9
Punts/Average	2/46.5	3/42.0
Penalties/Yards	4/44	6/81
Fumbles/Lost	3/0	0/0
Possession Time	33:33	31:06



GAME 11: RAVENS 14, STEELERS 19

Baltimore (6-5) • Pittsburgh (11-0)

Wednesday, December 2, 2020 • 3:40 PM EST • Heinz Field • Pittsburgh Mostly Cloudy Temp: 36° F, Humidity: 68%, Wind: From SW 14 mph • Attendance: 0 • Time: 3:05



Baltimore Ravens7	1 (D	0
Pittsburgh Steelers6	j (6	0

			SCORING DRIVES		
TEAM	QTR	TIME	SCORING PLAY	BAL	PI
Steelers	1	06:57	J.Haden 14 yd. interception return (kick failed, wr)	0	6
Ravens	1	02:07	G.Edwards 1 yd. run (J.Tucker kick) (4-16, 2:24)	7	6
Steelers	2	11:50	C.Boswell 25 yd. Field Goal (12-73, 5:17)	7	ç
Steelers	2	04:27	C.Boswell 27 yd. Field Goal (13-65, 5:14)	7	1
Steelers	4	13:20	J.Smith-Schuster 1 yd. pass from B.Roethlisberger (C.Boswell kick) (12-61, 4:52)	7	1
Ravens	4	02:58	M.Brown 70 yd. pass from T.McSorley (J.Tucker kick) (2-84, 0:32)	14	1

	PITTS	BURG	I STEELERS (HEAD COACH	I: MIKE TOMLIN)		
	OFFEI			DEFENŚI		
	WR	18	D. Johnson	DE	94	T. Alualu
	WR	19	J. Smith-Schuster	DT	97	C. Heyward
	WR	14	R. McCloud	LB	48	B. Dupree
TI	LT	78	A. Villanueva	LB	41	R. Spillane
6	LG	71	M. Feiler	LB	90	T. Watt
0	С	60	J. Hassenauer	LB	98	V. Williams
6	RG	66	D. DeCastro	CB	23	J. Haden
	RT	76	C. Okorafor	CB	28 22	M. Hilton
9	TE	89	V. McDonald	CB	22	S. Nelson
	QB	7	B. Roethlisberger	S S	34	T. Edmunds
12	RB	24	B. Snell Jr.	S	39	M. Fitzpatrick
10	BALT	IMORE	B. Snell Jr. RAVENS (HEAD COACH: J	OHN HARBAUGH)	
19	OFFE	NSE		DEFENSI		
19	WR	80	M. Boykin	NT	71	J. Ellis
19	WR	13	D. Duvernay	DE	95	D. Wolfe
	LT	78	O. Brown Jr.	RUSH	91	Y. Ngakoue
	LG	77	B. Bozeman	MLB	48	P. Queen
	С	63	T. Colon-Castillo	WLB	58	L. Fort
	RG	72	B. Powers	SAM	45	J. Ferguson
	RT	70	D. Fluker	LCB	24	M. Peters
	TE	85	E. Tomlinson	SS	36	C. Clark
	QB	3 35	R. Griffin III	FS	32	D. Elliott
	RB	35	G. Edwards	RCB	22	J. Smith
	WR	15	M. Brown	DB	44	M. Humphrey

14 19

7

7

OFFICIALS: Referee: Ronald Torbert (62), Umpire: Mark Pellis (131), Down Judge: Patrick Holt (106), Line Judge: Jim Mello (48), Field Judge: James Coleman (95), Side Judge: Jonah Monroe (120), Back Judge: Greg Yette (38), Replay Official: Saleem Choudhry, Replay Assistant: Gerald Frye

BALTIMORE RAVENS												
PASSING	ATT	CP	YDS	SK/YD	TD	LG	INT	RTG				
Robert Griffin III	12	7	33	3/20	0	8	1	28.5				
Trace McSorley	6	2	77	0/0	1	70	0	121.5				
TOTAL	18	9	110	3/20	1	70	1	64.6				
RUSHING	A	TT	YD	S	AVG		LG	TD				
Robert Griffin III		7	6	8	9.7		39	0				
Justice Hill		9	3	5	3.9		19	0				
Trace McSorley		3	1	6	5.3		9	0				
Gus Edwards		9	1	0	1.1		6	1				
TOTAL		28	12	9	4.6		39	1				
RECEIVING	N	10	YDS	;	AVG		LG	TD				
Marquise Brown		4	85	5	21.3		70t	1				
Devin Duvernay		3	20)	6.7		8	0				
Justice Hill		2	5	5	2.5		6	0				
TOTAL		9	110)	12.2	7	70T	1				

TOP DEFENSE	тот	SOLO	AST	SCK	YDS	INT
Chuck Clark	13	5	8	0.0	0.0	0
Patrick Queen	8	5	3	0.0	0.0	0
DeShon Elliott	7	5	2	0.0	0.0	0
FIELD GOALS		FGM/FGA	Р	ERCENT	F	ESULTS
	No	Field Goals				

- In the game, 17 Ravens were on the Reserve/COVID-19 list, including nine starters (and seven Pro Bowlers): TE Mark Andrews, DT Calais Campbell, LS Morgan Cox, RB Mark Ingram II, OB Lamar Jackson, OLB Matthew Judon, C Patrick Mekari, FB Patrick Ricard and WR Willie Snead IV. Standout rookie RB J.K. Dobbins also missed the contest (COVID-19 list).
- The game was the 50th regular season meeting between the Steelers and Ravens, with Pittsburgh now owning a 27-23 advantage.
- Baltimore rushed for at least 100 yards in its 34th-straight game, marking the third-longest streak in NFL history.
- CB Marlon Humphrey produced a career-high 2 FFs, giving him 6 in 2020.
- OLB Tyus Bowser recorded his career-high second INT of the season. It's also the first time in his career recording a takeaway in back-to-back games.

PITTSBURGH STEELERS									
PASSING	ATT	CP	YDS	SK/YD	TD	LG	INT	RTG	
Ben Roethlisberger	51	36	266	0/0	1	27	1	81.0	
TOTAL	51	36	266	0/0	1	27	1	81.0	
RUSHING	ŀ	TT	YD	S	AVG		LG	T	
Benny Snell Jr.		16	6	0	3.8		13	(
Anthony McFarland		3		9	3.0		3	(
Ben Roethlisberger		1	-	1	-1.0		-1	(
TOTAL		20	6	8	3.4		13	(
RECEIVING	1	01	YDS	3	AVG		LG	T	
Diontae Johnson		8	46	5	5.8		11	(
JuJu Smith-Schuster		8	37	7	4.6		11	1	
Eric Ebron		7	54	1	7.7		27	(
Chase Claypool		6	52 8.7			22	(
Benny Snell Jr.		3	33	3	11.0		13	(
James Washington		2	19)	9.5		16	(
Anthony McFarland		1	17	7	17.0		17	(
Ray-Ray McCloud		1	8	3	8.0		8	(
TOTAL		36	266	ò	7.4		27	1	
TOP DEFENSE	TO	Г	SOLO	AST	SCI	K	YDS	INT	
Robert Spillane	(5	6	0	0.	0	0.0	(
T.J. Watt	(5	4	2	2.	0	12.0	(
Bud Dupree	Į	5	5	0	0.	0	0.0	(
FIELD GOALS		FGM		Р	PERCENT		RESULT		
Chris Boswell		2-2			100.0			25, 27	
TOTAL			2-2		100.0)			

TEAM STATISTICS	RAVENS	STEELERS
First Downs	10	22
3rd Down Eff. (Made/Att/Pct)	3/13/23%	6/14/43%
4th Down Eff. (Made/Att/Pct)	1/1/100%	0/2/0%
Total Net Yards	219	334
Total Plays	49	71
Yards Per Play	4.5	4.7
Rushes/Net Yards	28/129	20/68
Net Passing	90	266
Pass Attempts/Completions	18/9	51/36
Had Intercepted	1	1
Sacked/Yards Lost	3/20	0/0
Punts/Average	7/45.9	4/44.3
Penalties/Yards	7/86	5/40
Fumbles/Lost	1/1	3/1
Possession Time	26:21	33:39



GAME 12: COWBOYS 17, RAVENS 34

Dallas (3-9) • Baltimore (7-5)

Tuesday, December 8, 2020 • 8:05 PM EST • M&T Bank Stadium • Baltimore Clear Temp: 38° F, Humidity: 54%, Wind: WNW 9 mph • Attendance: 0 • Time: 2:58



Dallas Cowboys	3	7	0	7
Baltimore Ravens	7	10	7	10

						DALL		BOYS (HEAD COACH:	MIKE MCCARTH DEFENS		
			SCORING DRIVES			WR LT	19 69	A. Cooper B. Knight	DE DT	90 96	D. Lawrence N. Gallimore
TEAM	OTR	TIME	SCORING PLAY	DAL	BAL	LG C	52 73	C. Williams J. Looney	DT DE	99 58	A. Woods A. Smith
Cowboys	1	04:21	G.Zuerlein 31 yd. Field Goal (6-21, 2:42)	3	0	RG RT	66 78	C. McGovern T. Steele	MLB	55 54	L. Vander Esch J. Smith
Ravens	1	00:25	L.Jackson 37 yd. run (J.Tucker kick) (7-75, 3:56)	3	7	TE	86 88	D. Schultz C. Lamb	CB	24 26	C. Awuzie J. Lewis
Cowboys	2	14:19	M.Gallup 13 vd. pass from A.Dalton (G.Zuerlein kick) (3-28, 1:06)	10	7	WR	13	M. Gallup	CB	28	R. Robinson
Ravens	2	08:08	M.Boykin 38 yd. pass from L.Jackson (J.Tucker kick) (1-38, 0:07)	10	14	QB RB	14 21	A. Dalton E. Elliott	S S	23 25	D. Thompson X. Woods
Ravens	2	00:46	J. Tucker 35 vd. Field Goal (6-53, 1:16)	10	17	BALT		AVENS (HEAD COAC	H: JOHN HARBAU DEFENS		
Ravens	3	04:40	M.Brown 20 yd. pass from L.Jackson (J.Tucker kick) (9-57, 4:27)	10	24	WR	80 13	M. Boykin D. Duvernav	DT NT	93 98	C. Campbell B. Williams
Ravens	4	08:15	J. Tucker 22 vd. Field Goal (11-54, 5:59)	10	27	LT	78	O. Brown Jr.	DE	95	D. Wolfe
Cowboys	4	03:59	A.Cooper 2 vd. pass from A.Dalton (G.Zuerlein kick) (12-75, 4:16)	17	27	LG C	65	B. Bozeman P. Mekari	RUSH MLB	90 48	P. McPhee P. Queen
Ravens	4	02:08	J.Dobbins 5 yd. run (J.Tucker kick) (6-44, 1:51)	17	34	RG RT	72 74	B. Powers T. Phillips	SAM LCB	54 24	T. Bowser M. Peters
						QB FB	8 42	L. Jackson P. Ricard	SS FS	36 32	C. Clark D. Elliott
						RB WR	21 15	M. Ingram II M. Brown	RCB DB	33 44	D. Harris M. Humphrey

OFFICIALS: Referee: Brad Allen (122), Back Judge: Greg Meyer (78), Umpire: Dan Ferrell (64), Field Judge: Nathan Jones (42), Down Judge: Jerod Phillips (6), Side Judge: Keith Washington (7), Line Judge: Walt Coleman IV (65), Replay Official: Roddy Ames

DALLAS COWBOYS								
PASSING	ATT	СР	YDS	SK/YD	TD	LG	INT	RTG
Andy Dalton	48	31	285	1/8	2	28	1	85.9
TOTAL	48	31	285	1/8	2	28	1	85.9
RUSHING	A	TT	YDS	;	AVG	LG	;	TD
Ezekiel Elliott		18	77	,	4.3	14	Ļ	0
Tony Pollard		8	22	2	2.8	12	2	0
Amari Cooper		1	10)	10.0	10)	0
Andy Dalton		1	2	2	2.0	2	2	0
TOTAL		28	111		4.0	14	ŀ	0
RECEIVING	1	10	YDS		AVG	LG	ì	TD
Michael Gallup		7	86		12.3	28	:	1
CeeDee Lamb		б	46		7.7	14	ļ	0
Amari Cooper		5	43		8.6	13		1
Dalton Schultz		4	44		11.0	19	1	0
Ezekiel Elliott		4	18		4.5	12		0
Noah Brown		3	40		13.3	19	1	0
Tony Pollard		1	6		6.0	6	,	0
Blake Bell		1	2		2.0	2		0
TOTAL	:	31	285		9.2	28		2
TOP DEFENSE	T01	1	SOLO	AST	SCK	Y	DS	INT
Jaylon Smith	12	2	7	5	0.0	(0.0	0
Darian Thompson	7	7	5	2	0.0	(0.0	1
Chidobe Awuzie	Ę	5	4	1	0.0	(0.0	0
FIELD GOALS	FGM/FG/	A PER	CENT				RE	SULTS
Greg Zuerlein	1-4	1	25.0		(31)	40WR, 5	53WL	, 52WR
TOTAL	1-4	1	25.0		. /			

GAME HIGHLIGHTS

- This was the first time the Ravens have played on a Tuesday in franchise ٠ history, and it marks just the third Tuesday game since the 1970 AFL-NFL merger.
- With a season-high 294 rushing yards (the fourth most in franchise history), the Ravens have now rushed for at least 200 yards in an NFL-high 17 games since **QB Lamar Jackson** became Baltimore's starter in Week 11 of 2018. This is more than double the number of games any other team has accomplished during that span. (Tennessee is second with eight.)
- **QB Lamar Jackson** finished with 107 passing yards and 94 rushing yards, becoming the first player in NFL history to reach 5,000 passing yards and 2,500 rushing yards in the first three years of a career.
- Rookie ILB Patrick Queen recorded his first-career INT. In doing so, Queen became the NFL's only defender to post at least 50 tackles, 1 TFL, 1 sack, 1 FF, 1 FR, 1 INT and 1 D-TD in 2020.

BALTIMORE RAVENS									
PASSING	ATT	CP	YDS	SK/YD	TD	LG	INT	RTG	
Lamar Jackson	17	12	107	0/0	2	38	1	101.8	
TOTAL	17	12	107	0/0	2	38	1	101.8	
RUSHING		ATT	YD	S	AVG		LG	TI	
Gus Edwards		7	10	1	14.4		36	(
Lamar Jackson		13	9.	4	7.2		37t		
J.K. Dobbins		11	7	1	6.5		30		
Mark Ingram II		6	2	8	4.7		7	(
TOTAL		37	29	4	7.9		37T	1	
RECEIVING		00	YDS	;	AVG		LG	т	
Marquise Brown		5	39)	7.8				
Patrick Ricard		2	11		5.5		9	(
Miles Boykin		1	38	1	38.0		38t		
Luke Willson		1	12	2	12.0		12	(
Justice Hill	1		4	Ļ	4.0		4	(
Devin Duvernay		1	2	2	2.0		2	(
Mark Ingram II		1	1		1.0		1	(
TOTAL		12	107	,	8.9		38T	:	
TOP DEFENSE	TO	-	SOLO	AST		CK	YDS	IN	
Derek Wolfe		9 9	30LU 2	AST 7	-	UR 0.0	0.0	IN	
DeShon Elliott		9 7	7	0).0).0	0.0		
Anthony Averett		7 6	5	1).0).0	0.0		
,		0	5	1	, i		0.0		
FIELD GOALS		FGM/F		PER	PERCENT		RESULT		
Justin Tucker		2-3			66.7			(35, 22	
TOTAL			2-3		66.7				

17 34

TEAM STATISTICS	COWBOYS	RAVENS
First Downs	29	19
3rd Down Eff. (Made/Att/Pct)	6/15/40%	5/11/45%
4th Down Eff. (Made/Att/Pct)	3/4/75%	1/1/100%
Total Net Yards	388	401
Total Plays	77	54
Yards Per Play	5.0	7.4
Rushes/Net Yards	28/111	37/294
Net Passing	277	107
Pass Attempts/Completions	48/31	17/12
Had Intercepted	1	1
Sacked/Yards Lost	1/8	0/0
Punts/Average	1/47.0	1/34.0
Penalties/Yards	7/58	4/23
Fumbles/Lost	0/0	1/0
Possession Time	32:26	27:34