

222 REPUBLIC DRIVE. ALLEN PARK. MI 48101 313.216.4000 // 2000 BRUSH STREET. DETROIT. MI 48226 313.262.2000

FOOTBALL COMMUNICATIONS EAMONN REYNOLDS DIRECTOR OF FOOTBALL COMMUNICATIONS SOLOMON WILLIAMS MANAGER OF FOOTBALL COMMUNICATIONS GREG MAIOLA COORDINATOR OF FOOTBALL COMMUNICATIONS MEGAN BOYLE FOOTBALL COMMUNICATIONS ASSISTANT

2019 DETROIT LIONS SCHEDULE

PRESEAS DATE 8/8 8/17 8/23 8/29	SON (O-3) OPPONENT NEW ENGLAND PATRIOTS at Houston Texans BUFFALO BILLS at Cleveland Browns	TV WJBK-TV FOX 2 WJBK-TV FOX 2 CBS# WJBK-TV FOX 2	TIME/RESULT L, 3-31 L, 23-30 L, 20-24 7:30 p.m.
9/8 9/15 9/22 9/29 10/6 10/14 10/20 10/27 11/3 11/10 11/17 11/24 12/8 12/8 12/15 12/210r12/26 12/29	R SEASON at Arizona Cardinals LOS ANGELES CHARGERS at Philadelphia Eagles KANSAS CITY CHIEFS ***BYE WEEK*** at Green Bay Packers MINNESOTA VIKINGS NEW YORK GIANTS at Oakland Raiders at Chicago Bears DALLAS COWBOYS at Washington Redskins CHICAGO BEARS at Minnesota Vikings TAMPA BAY BUCCANEERS at Denver Broncos GREEN BAY PACKERS	FOX CBS FOX FOX FOX FOX FOX FOX FOX FOX	4:25 p.m. 1:00 p.m.

LIONS ONLINE MEDIA GUIDE

Launched in 2016, the Detroit Lions Media Guide is now also available through a new interactive platform on **NFLOMG.com.** Record at FirstEnergy Stadium Designed to be a one-stop shop for all users, the new online Last Game (Regular Season): media guide features standard media guide information, <u>2018 STATISTICAL COMPARISON</u> weekly game releases, in-game player tracking features, as well as statistical reports generated directly from NFL GSIS. USERNAME: Your Email; PASSWORD: LionsMedia

FOOTBALL COMMUNICATIONS CONTACTS

Eamonn Reynolds...... Director of Football Communications Eamonn.Řevnolds@lions.nfl.net Solomon Williams...... Manager of Football Communications ≻ Solomon.Williams@lions.nfl.net Grea Maiola ... "Coordinator of Football Communications Greg.Maiola@lions.nfl.net

- Megan.Boyle@lions.nfl.net

Will Glenn Football Communications Intern William.Glenn@lions.nfl.net

... Football Communications Intern Liz Laux.....

Elizabeth.Laux@lions.nfl.net

CORPORATE COMMUNICATIONS

BEN MANGES SR. DIRECTOR OF CORPORATE COMMUNICATIONS FUEN TRUDELL CORPORATE COMMUNICATIONS MANAGER LILLI KHATIBI CORPORATE COMMUNICATIONS COORDINATOR

PRESEASON GAME 4: AT CLEVELAND BROWNS

Date: Kickoff:	
Kickoff:	
Stadium:	FirstEnergy Stadium
Capacity:	
Plaving Surface:	Grass
Stadium: Capacity: Playing Surface: 2018 Records:	Lions 6-10; Browns; 7-8-1
TELEVISION	
Network:	WJBK-TV FOX 2
Play-By-Play: Color: Sideline:	Fred McCleod
Color:	Chris Spielman
Sideline:	Tori Petry
I TONS RADTO NETWORK	
Flagship:	WJR-760 AM
Flagship: Play-By-Play: Color:	Dan Miller
Color:	Lomas Brown

SERIES INFORMATION

The Lions and Browns will conclude exhibition play with a match-up at FirstEnergy Stadium, marking the second-straight presason the clubs have met. Historically, Detroit has faced Cleveland more than any other club in exhibition play. Thursday's preseason finale marks the 48th time the two clubs have squared off in the exhibi-tion conclude. tion schedule.

SERIES BY THE NUMBERS

Preseason Record vs. Cle	
Regular Season Record vs. Cle	
Home Record vs. Cle	
Record at Ford Field	
Road Record vs Cle	6-3-0
Record at FirstEnergy Stadium	
Record at FirstEnergy Stadium Last Game (Regular Season):	Det 38 vs. Cle 24 (11/12/17)

OFFENSE Points/Game Total Offense Rushing Offense Passing Offense 3rd Down Offense % Red Zone Efficiency Giveaways DEFENSE Points/Game Total Defense Rushing Defense Passing Defense Srd Down Defense % Red Zone Efficiency Takeaways	DET 20.3 327.3 103.8 223.5 36.0 53.0 19 DET 22.5 335.0 110.1 224.9 37.1 57.4 14	Rk 25 24 20 25 21 11 Rk 10 10 8 11 13 31	CLE 22.4 368.8 118.3 250.4 35.1 66.6 24 CLE 24.5 393.0 135.2 257.8 35.7 61.1 31	Rk 20 13 14 27 6t 22t Rk 21 30 28 25 7 21 2





Rank

BIG PLAY T.J.

HEY ROOKIES, WELCOME TO THE NFL

tied for second in total tackles (11). In Week 3 vs. Buffalo, he scooped position. up a special teams fumble to produce his second-straight game with tackles (five solo), had a pass defense and returned a fumble 19 yards with a yards-per-reception average of 18.5. for a touchdown in Week 2 of the preseason at Houston.



He is one-of-two defensive players in the NFL to return a fumble for a touchdown this preseason and became the first Lions player to do so since CB Chris Houston returned a fumble 14 yards for a score vs. Cleveland on Aug. 28, 2010.

Harris is also the only player in the NFL to recover fumbles on defense and special teams this preseason.

His 12 solo tackles rank as the third-most by any rookie and most by yards vs. Buffalo on Aug. 29, 2002. a cornerback in the NFL this preseason.

MOST SOLO TACKLES BY A ROOKIE,
2019 NFL PRESEASON

Rank	Player	Pos.	Team	Solo	Asst.	Total
1	Ty Summers	LB	GB	22	3	25
2	Sheldrick Redwine	S	CLE	13	3	16
3	Amani Oruwariye	CB	DET	12	1	13
4t	Justin Phillips	LB	DAL	11	5	16
4t	Jimmy Moreland	CB	WAS	11	2	13

Lions S Will Harris is second on the team in solo tackles (10) and Lions TE T.J. Hockenson has been among the preseason's best at his

a fumble recovery. In Week 2 at Houston, he led the team with six Among all tight ends with at least three receptions, he ranks second

YARDS PER RECEPTION LEADERS, NFL TE's WITH 3+ RECEPTIONS					
Player	Team	Rec.	Yds.	Avg.	
Ian Bunting	CHI	5	108	21.6	

1	Ian Bunting	CHI	5	108	21.6	0
2	T.J. Hockenson	DET	4	74	18.5	0
3	C.J. Uzomah	CIN	3	55	18.3	1
4t	Tyler Conklin	MIN	4	68	17.0	0
4t	Ross Dwelley	SF	3	51	17.0	0



In Week 3 vs. Buffalo, Hockenson had a game-high 52 yards on three receptions (17.3 avg.). That marked the most receiving yards a Lions Lions CB Amani Oruwarive leads the team with 13 tackles (12 solo). tight end has had in a preseason game since TE Mikhael Ricks had 91

> He currently ranks seventh in the NFL among receiving vards by a tight end, and sixth among tight ends who have only played three games this preseason.

> > MOST DECETVING VADOS BY A TIGHT END

	MOST RECEIVING TARDS DT A HOIT END,								
	2019 NFL PRESEASON								
Rk	Player	Tm	Games	Rec.	Yds.	Avg.	TDs		
1	Tanner Hudson	TB	3	17	226	13.3	2		
2	Dan Arnold	NO	3	7	110	15.7	1		
3	Ian Bunting	CHI	3	5	108	21.6	0		
4	Jaeden Graham	ATL	4	9	92	10.2	0		
4	Blake Bell	KC	3	6	83	13.8	0		
5	Mike Gesicki	MIA	3	6	79	13.2	0		
7	T.J. Hockenson	DET	3	4	74	18.5	0		

*All Stats Accurate as of Games Completed by Aug. 24, 2019





TDs

RIPPING THE FOOTBALL LOOSE

football loose. After S Will Harris recovered a fumble forced by DE first half vs. Buffalo in Week 3 of the preseason. The kick bested Romeo Okwara and returned it for a touchdown in Week 2 at Houston, Prater's previous preseason long, and Lions' preseason long, of 60 the team kept it up vs. Buffalo in Week 3. CB Justin Coleman forced vards, which he set at Baltimore on Aug. 27, 2016. a fumble on defense that DB Quandre Diggs recovered, and S C.J. Moore forced a special teams fumble that Harris scooped up. This Prater's 61-yard field goal marked the NFL's longest preseason kick marked the first time the Lions have forced and recovered fumbles since Broncos K Ola Kimrin connected on a 65-varder vs. Seattle on on defense and special teams in the same preseason game since Aug. Aug. 29, 2002. 10, 2001 vs. Cincinnati. This also marked the first time since Weeks 1-2 of the 2014 preseason that the team has forced and recovered fumbles on defense in consecutive games.



KICKING AND SCREAMING

Lions P **Rvan Santoso** continues to excel as both a punter and kicker. In the preseason opener vs. New England, he notched four punts for 187 yards (46.8 avg., 38.3 net), launching a long of 55 yards and pinning one punt inside of the 20-vard line. He also added a 37-vard field goal. In Week 2 at Houston, he punted twice for 84 yards (42.0 avg., 38.5 net) and added an extra point. In Week 3 vs. Buffalo, he punted three times for 137 vards (45.7 avg., 37.3 net), booming a 54-varder and adding one extra point.

Dating back to last preseason, Santoso is 3-of-3 on field goal highest in the NFL, and ranks tied for fourth in the NFC. attempts and 9-of-9 on extra point attempts. He has also punted a combined 22 times for 1,004 yards (45.6 avg., 39.7 net), landing three punts inside of the 20-vard line.

HE'S GOING THE DISTANCE

The Lions have been among the preseason's best at prying the Lions K Matt Prater launched a 61-yard field goal at the end of the

LONGEST PRESEASON FIELD GOALS MADE.

	SINCE 1999							
Rk	Player	Tm	Орр.	Season	Wk	FG long		
1	Ola Kimrin	DEN	SEA	2002	4	65		
2t	Matt Prater	DET	BUF	2019	3	61		
2t	John Kasey	CAR	NE	1999	4	61		
4t	Matt Prater	DET	abal	2016	3	60		
4t	Stephen Hauschka	SEA	aSD	2015	3	60		
4t	Stephen Gostkowski	NE	ĊAR	2014	3	60		
4t	Josh Brown	STL	IND	2011	1	60		



MAKING THE RUNS COUNT

Through three preseason games, the Lions have rushed 64 times for 267 yards (4.2 avg.). Their 4.2 rushing average is tied for the seventh-

HIGHEST RUSHING AVERAGE AMONG NFC TEAMS,	
2019 NFL PRESEASON	

Rank	Team	Att.	Yds.	Avg.	TDs
1	Minnesota	95	537	5.7	4
2	San Francisco	89	397	4.5	4
3	New Orleans	87	384	4.4	0
4t	Detroit	64	267	4.2	2
4t	Seattle	99	412	4.2	4

*All Stats Accurate as of Games Completed by Aug. 24, 2019





IT TAKES TWO TO TANGO

second consecutive season in 2019.

LIONS JOINT PRACTICE HISTORY

<u>Season</u>	Opponent	Locat	ion Facility
2019	Houston Texans	HOU	Texans HQ
2019	New England Patriots	DET	Lions HQ
2018	New York Giants	DET	Lions HQ
2018	Oakland Raiders	OAK	Napa Valley Training Complex
2017	Indianapolis Colts	IND	Colts HQ
2016	Pittsburgh Steelers	PIT	Latrobe Memorial Stadium
2000	Carolina Panthers	CAR	Wofford College
1998	Carolina Panthers	DET	Saginaw Valley State
1988	New Orleans Saints	WIS	UW La Crosse
1986	Philadelphia Eagles	DET	Oakland University



SUMMERTIME AND THE LIVING'S EASY

A few members of the Lions have had some memorable performances in the past few preseasons.

In 2018, WR Brandon Powell tied for the NFL-lead with 16 receptions. led the NFL with 110 punt return vards, led the NFL with a 15.71 vardsper-punt return average, had an NFL-long 80-yard punt return and was one-of-four players to return a punt for a touchdown.

In 2017, QB Tom Savage led all NFL guarterbacks (among those who attempted at least 30 passes) with a completion percentage of 75.0 after completing 27-of-36 throws for 246 yards and one touchdown. In 2016, he tied the NFL preseason-high with four touchdown passes.

In 2017, QB David Fales set a preseason record by completing a 99vard touchdown pass as a member of the Miami Dolphins.

In 2015, RB Zach Zenner led the NFL with 183 rushing yards and was tied for third with 249 yards from scrimmage. His 10 rushing first downs also tied for the preseason high.

ROOTED IN HISTORY

The Lions participated in multiple joint-practice sessions for the The Lions and Browns have met 47 times in the preseason, the most times Detroit has played an opponent in an exhibition. They hold a 25-21-1 record against Cleveland in preseason games, with the first summer matchup coming in Akron. Ohio prior to the 1950 season.



PITTING HIMSELF AGAINST THE ODDS

Lions rookie LB Anthony Pittman signed with the team as an undrafted rookie free agent out of Wayne State, located less than three miles from Ford Field. A lifetime resident of Birmingham. Mich., he hopes to maintain an 85-year franchise streak in which at least one player born in the state of Michigan has played for the Lions.

In his Lions debut vs. New England, Pittman recorded five tackles (three solo) and one guarterback hit. In Week 2 at Houston, he totaled three tackles (one solo) and one quarterback hit. In Week 3 vs. Buffalo, Pittman notched three tackles (two solo) and one tackle for loss







1

SO YOU'RE SAYING THERE'S A CHANCE

in recent history. For nine consecutive seasons (2010-18), the team headquarters in Allen Park in 2019. Since moving to Detroit in 1934. has had at least one undrafted rookie free agent make the Week 1, the team has held training camp at 10 different locations, including 53-man roster. In that span, 14 total undrafted rookies have earned one international camp in 1945. roster spots on the Week 1 squad.

UNDRAFTED ROOKIES TO MAKE THE LIONS' WEEK 1 ACTIVE ROSTER. F 2010-18 2

Season	Position	Player	College
2018	WR	Brandon Powell	Florida
2017	DE	Alex Barrett	San Diego State
2017	DE	Jeremiah Valoaga	UNLV
2016	СВ	Adairius Barnes	Louisiana Tech
2016	TE	Cole Wick	Incarnate Word
2015	RB	Zach Zenner	South Dakota State
2014	S	Jerome Couplin	William & Mary
2014	Т	Cornelius Lucas	Kansas State
2013	TE	Joseph Fauria	UCLA
2013	Т	LaAdrian Waddle	Texas Tech
2012	QB	Kellen Moore	Boise State
2011	Р	Ryan Donahue	Iowa
2010	СВ	Aaron Berry	Pittsburgh
2010	S	Randy Phillips	Miami



LIONS TRAINING CAMP HISTORY

The Lions have given all players an equal chance to make the team The Lions are hosting their 18th training camp at the team's

LIONS TRAINING CAMP HISTORY

From	To	Location	City	State
2002	2019	Lions Headquarters	Allen Park	Mich.
1997	2001	Saginaw Valley State	Saginaw	Mich.
1990	1996	Pontiac Silverdome	Pontiac	Mich.
1975	1989	Oakland University	Rochester	Mich.
1957	1974	Cranbrook Educational	Bloomfield Hills	Mich.
1949	1956	Eastern Michigan Univ.	Ypsilanti	Mich.
1946	1948	Alma College	Alma	Mich.
1945	1945	Assumption College	Windsor	Ontario
1943	1944	West Shore Golf Club	Grosse Ile	Mich.
1942	1942	Charlevoix H.S.	Charlevoix	Mich.
1934	1941	Cranbrook Educational	Bloomfield Hills	Mich.





NEW AND OLD

FA FA FA UFA FA

UFA

WELCOME TO THE PRIDE

No.

76

24

The Lions bring 41 new players to the 90-man roster in 2019, amounting for 46 percent of the team. That total includes 20 veterans and 21 rookies.

FREE AGENT ADDITIONS (20)											
Pos.	Name	Exp.	Previous Team	Type							
OL	Oday Aboushi	7	ARI	ŪFA							
S	Andrew Adams	4	TB	FA							
CD.	Johnothan Alatan	1	NATA	Г٨							

L I	0	/marcw//aumo		10	
41	CB	Johnathan Alston	1	MIA	
80	WR	Danny Amendola	11	MIA	
26	RB	C.J. Anderson	7	LAR	
72	OL	Luke Bowanko	6	WAS	
27	CB	Justin Coleman	5	SEA	
96	DT	Mike Daniels	8	GB	
8	QB	David Fales	5	MIA	
90	ĎЕ	Trey Flowers	5	NE	
83	TE	Jesse James	5	PIT	
4	QB	Josh Johnson	7	WAS	
13	ŴR	Jordan Lasley	1	DAK	
14	WR	Tommylee Lewis	4	NO	
29	CB	Rashaan Melvin	7	DAK	
3	QB	Tom Savage	6	CIN	
21	ĎВ	Jamar Summers	1	MIA	
82	TE	Logan Thomas	4	BUF	
87	TE	Austin Traylor	2		
49	RB	Mark Thompson	1	NYJ	

CHASING HISTORY



 $\overset{\text{FA}}{\rightharpoondown}$ Since joining the Lions in 2004, **Don Muhlbach** has been one of the FA most consistent players in franchise history. UFA

UFA He ranks second for the most career games played and by appearing FA in Week 1, will become the second player to appear in at least 16 FA seasons for the club. FA

UFA		MOST GAMES PLAYED, LIONS HISTORY								
FA	Rank	Player	Pos.	Games	Years					
FA	1	Jason Hanson	Κ	327	1992-2002					
FA	2	Don Muhlbach	LS	228	2004-18					
FA	3	Dominic Raiola	С	219	2001-14					

MOST SEASONS PLAYED, LIONS HISTORY

2019 DKAFT GLASS [9]								,			
No	Пос				Cohool	Rank	Player	Pos.	Seasons	Games	Years
No.	Pos.	Name	Rd.	Pick	School	1	Jason Hanson	IZ.	וכ	327	1992-2012
88	TE	T.J. Hockenson	1	8	Iowa	T		n	CI		
51	LB	Jahlani Tavai	ĥ	43	Hawaii	2t	Wavne Walker	LB	15	200	1958-72
	LD		C		nawali	J+	Don Muhlbach	LS	16	าาอ	2004-18
43	S	Will Harris	3	81	Boston College	בו		LO	15	228	
	<u>Б</u> Г					4 1	Dominic Raiola	ſ.	14	219	2001-14
94	DE	Austin Bryant	4	117	Clemson			0			
46	CB	Amani Oruwariye	5	146	Penn State	4t	Dick LeBeau	CB	14	185	1959-72
84	WR	Travis Fulgham	6a	184	Old Dominion						
38	RB	Ty Johnson	6b	186	Maryland	Muhlba	ch ranks seventh a	mong ac	tive players	in games	played, and
89	TE	Isaac Nauta	7a	224	Georgia	can bec	come the first Lion t	o ever pl	ay all 160 ga	mes in a g	ven decade
92	DT	P.J. Johnson	7b	229	Arizona	since t	he NFL schedule exp	banded t	o 16 games i	n 1978.	

IINDRAFTED ROOKTE EREE AGENTS (12)

MOST CAREER GAMES PLAYED. ACTIVE PLAYERS

	UNDA	AFIED ROOKIE FREE ADEN	13 (15)					
No.	Pos.	Name	School	Rk.	Pos.	Player	Games	Years
63	G	Beau Benzschawel	Wisconsin	1	Κ	Adam Vinatieri	353	1996-2018
53	LB	Malik Carney	North Carolina	2	QB	Tom Brady	269	2000-18
1	WR	Jonathan Duhart	Old Dominion	3	QB	Drew Brees	264	2001-18
64	DT	Fredrick Jones	Florida State	4	ŴR	Larry Fitzgerald	234	2004-18
85	WR	Tom Kennedy	Brvant	_	QB	Eli Manning	232	2004-18
49	DB	C.J. Moore	Mississippi	6	ĹB	Terrell Suggs	229	2003-18
67	Т	Matt Nelson	Iowa	7	LS	Don Muhlbach	228	2004-18
57	LB	Anthony Pittman	Wavne State					
74	Т	Ryan Pope	San Diego State	Muh	lbach is c	urrently tied for the 10	8th-most game	es played in NFL
61	DT	Ray Smith				He can catapult into the		
73	G	Micah St. Andrew				ppears in all 16, and ne		
62	DT	Kevin Strong	Texas-San Antonio				5	





TEAM SUPERLATIVES

Oldest: LS Don Muhlbach - 37 years old (8/17/1981) Youngest: RB Ty Johnson - 21 years (09/17/1997)

Most NFL seasons: LS Don Muhlbach: 15 years (2004-2018)

Tallest: T Matt Nelson, T Taylor Decker, TE Jesse James, T Ryan Pope (6-7) Shortest: WR Tommylee Lewis (5-7)

Heaviest: DT Damon Harrison Sr. (350 lbs) Lightest: WR Tommylee Lewis (168 lbs)

State that produced the most Lions: California - 16

CB Jamal Agnew RB C.J. Anderson FB Nick Bawden CB Andre Chachere OB David Fales OB Josh Johnson DT P.J. Johnson WR Marvin Jones Jr. C Leo Koloamantangi WR Jordan Lasley T Ryan Pope DT Ray Smith G Micah St. Andrew I B Jahlani Tavai **S Charles Washington G Kenny Wiggins**



Lions with NCAA Championship titles:

LB Christian Jones (Florida State - 2013) T Taylor Decker (Ohio State - 2014) DT A'Shawn Robinson (Alabama - 2015) DL Da'Shawn Hand (Alabama - 2015 & 2017) DE Austin Bryant (Clemson - 2016 & 2018)



Lions with a Super Bowl Ring:

RB C.J. Anderson (50) WR Danny Amendola (XLIX, LI) S Tavon Wilson (XLIX) DE Trey Flowers (LIII, LI) CB Justin Coleman (LI)



Lions with relatives who also play professional sports: C/G Graham Glasgow: Brother, DT Ryan Glasgow - Cincinnati Bengals

RB **Kerryon Johnson**: Brother, Kerron Johnson - Hapoel Be'er Sheva, Israeli Premier League (Basketball) DB **C.J. Moore**: Brother, S A.J. Moore - Houston Texans LB **Jahlani Tavai**: Brother, DL J.R. Tavai - Ottawa Redblacks (CFL)

Former 1st-round picks:

QB Matthew Stafford (2009) T Taylor Decker (2016) LB Jarrad Davis (2017) OL Frank Ragnow (2018) TE T.J. Hockenson (2019)

Pro Bowlers:

LS Don Muhlbach (2012, 2018) QB Matthew Stafford (2014) RB C.J. Anderson (2014) K Matt Prater (2013, 2016) CB Darius Slay (2017, 2018) DT Mike Daniels (2017)

Lions who played non D1-Football: WR Deontez Alexander (DIII)

TE Jerome Cunningham (DII) LB Anthony Pittman (DII) CB Dee Virgin (DII)







DETROIT LIONS BY THE NUMBERS

1

Lions S **Will Harris** is the only player in the NFL to return a fumble for a touchdown this preseason. He is also the only player to recover a fumble on defense and special teams this preseason.

3rd

K **Matt Prater** (Week 17) and CB **Darius Slay** (Week 14) each earned their third-career NFC Player of the Week accolades in 2018.

4th

For the fourth-consecutive year, Detroit participated in joint practices. The Lions hosted New England in Week 1 and traveled to Houston in Week 2.

5

The number of Lions opponents that reached a playoff berth in 2018. Detroit will play three of the five (Los Angeles Chargers, Philadelphia and Kansas City) consecutively before their Week 5 Bye.

7

In 2018, Detroit went a franchise-best seven games without committing a turnover. The team's efficiency ranked second in the League, trailing only Seattle (8).

10

In the Preseason Week 3 contest against Buffalo, Detroit had 10 players record at least one reception of 10-or-more yards.

17.0

Lions linebackers combined to produce 17.0 sacks in the 2018 season, the most by Lions linebackers since they combined for 21.0 sacks in 1993.

61

K **Matt Prater** drilled a 61-yard field goal in preseason Week 3's contest against Buffalo. The kick marked the longest preseason field goal in franchise history, which Prater previously set back at Baltimore on Aug. 27, 2016.

91

CB **Darius Slay** ranks first in Lions history with 91 pass defenses. Slay posted at least two pass defenses in six games last season. He is also the only Lions player to have five seasons with 10-or-more pass defenses, doing so in five-straight seasons (2014-18).

99t

Lions QB **David Fales** owns the longest passing touchdown in preseason history. As a Dolphin in 2017, Fales connected with WR Damor'ea Stringfellow for a 99-yard touchdown.

501

Lions WR **Brandon Powell** has produced 501 all-purpose yards in preseason games since entering the NFL in 2018, the fifth-highest total in that span.

1,063

WR **Kenny Golladay** recorded his first-career 1,000-yard season in 2018. In his second year, he accumulated 1,063 yards on 70 receptions (15.1 avg.).

3,500

QB Matthew Stafford surpassed 3,500 passing yards for the eighth consecutive season with 3,777 yards in 2018. He joined Peyton Manning, Drew Brees, Philip Rivers, Tom Brady, Brett Favre, Matt Ryan and Eli Manning as the only quarterbacks in NFL history.eighth consecutive season with 3,777 yards in 2018. He joined Peyton Manning, Drew Brees, Philip Rivers, Tom Brady, Brett Favre, Matt Ryan and Eli Manning as the only quarterbacks in NFL history to post 3,500-or-more passing yards in eight-straight season.



WELCOME TO DETROIT

		2019	DRA	T CL	ASS		
	ROU	ND 1 -	TE T.J	. HOC	CKEN	SON	
	Rd.	Pick	Pos.	Ht.	Wt.	College	
	1	8	TE	6-5	247	Iowa	20
M-	2018	B NCAA S	Stats: ^L	19 rec.,	, 760 y	ds., 6 TDs	649
	ROU	IND 2 ·	· LB J/	AHLAI	NI TA	VAI	
	Rd.	Pick	Pos.	Ht.	Wt.	College	
1291	2	43	LB	6-2	250	Hawaii	٦
) sacks, 5.5 TFLs	1
		UND E			IARR		
	<u>Rd.</u>	Pick	Pos.	Ht.	<u>Wt.</u>	College	Λ.
00	3	81	DB	6-1	207	Boston College	A tv in e
E.						INT, 2 FRs	Lio
		ND 4 -		JSTI	N BRY		
	<u>Rd.</u>		Pos.	<u>Ht.</u>	Wt.	<u>College</u>	
28	4	117	DE	6-6	261	Clemson	
						sacks, 15.0 TFLs	
<u> </u>						ARIYE	
				<u>Ht.</u> 6-2	<u>Wt.</u> 205	College	
	5	146	DB	0-5	200	Penn State	
						INTs, 15 PDs	
<u>R</u>		<u>D 6 - V</u>					
	<u>Rd.</u>	Pick	Pos. WR	Ht. 6-2	Wt.		
25)	6	184	WR	0-5	215	Old Dominion	Atv
						yds., 9 TDs	retı join
		UND 6					Join
STAR.	<u>Rd.</u> 6			<u>Ht.</u>	<u>Wt.</u>		
(a)	D	186	RB	5-11	C10	Maryland	
N.						s., 7.7 avg., 3 TDs	
and a		UND 7					
	<u>Rd.</u>	<u>Pick</u> 224		<u>Ht.</u>	<u>Wt.</u>		
20	ſ	664	TE	6-3	640	Georgia	
	2018	B NCAA S	Stats: 3	30 rec.,	, 430 y	ds., 3 TDs	
	RO	UND 7	- DT I	.). JC	HNS	ON	
		Pick		Ht.	Wt.	College	
00	7	229	DT	6-3	320	Arizona	
E.	2019		State: 9	l] tark	les 31) sacks, 8.5 TFLs	The one
	COIL	, norrit	scored, e		,	, oaono, olo n Lo	

2019 KEY VETERAN ADDITIONS



DE TREY FLOWERS two-time Super Bowl champion who led the Patriots in sacks each of the last three seasons (2016-18), Flowers joined the ons as an unrestricted free agent on March 14, 2019.



WR DANNY AMENDOLA wo-time Super Bowl champion who once led the NFL in kickoff turn yards (2009) and all-purpose yards (2010), Amendola ned the Lions as a free agent on March 11, 2019.



CB JUSTIN COLEMAN The only CB to produce two interceptions for touchdowns and one fumble return for a touchdown over the last two seasons, Coleman joined Detroit on March 14, 2019.





WHAT THE NEW GUYS BRING



DE TREY FLOWERS

A two-time Super Bowl champion, Lions DE **Trey Flowers** led the Patriots in sacks from 2016-18, becoming the seventh player in franchise history to lead the team in sacks for three-straight seasons. Since 2016, he leads the NFL with 5.5 postseason sacks, and is 1-of-4 players in the NFL to total at least 150 tackles, 55 quarterback hits, 25 tackles for loss, 20.0 sacks and five forced fumbles in that span.

WR DANNY AMENDOLA

Since 2013, Lions WR **Danny Amendola** is tied for the most postseason receiving touchdowns among active players with six. Amendola has won two Super Bowls and has led the NFL in kickoff return yards and all-purpose yards in different seasons. He ranks seventh in Super Bowl history in receptions (21) and receiving yards (278).

CB JUSTIN COLEMAN

Since the 2017 season, Lions CB **Justin Coleman** is the only CB in the NFL to produce two interception returns for touchdowns and one fumble return for a touchdown. The one-time Super Bowl champion tied for the NFL-lead with two interceptions returned for touchdowns in 2017, and





#DOYOU

TE JESSE JAMES

has collected 2.0 sacks over the last two seasons.

Lions TE **Jesse James** was one of five tight ends in the NFL to average at least 14.0 yards per catch on 30-plus receptions in 2018. He left Pittsburgh ranked sixth in receptions (120), seventh in touchdowns (nine) and eighth in receiving yards (1,189) among all-time Steelers tight ends.





DT MIKE DANIELS

Since becoming a full-time starter in 2014, Lions DT **Mike Daniels** is one-of-two DTs in the NFL (Sheldon Richardson) to produce at least 150 tackles, 25 TFLs, 20.0 sacks & 1 INT over the last 5 seasons. He tied for the most sacks by a DT in Packers history (29.0) and became the first DT in Packers history to have at least 4.0 sacks in five-straight seasons.









LIONS VS. BROWNS

2019 PF	RESEASO	N TEAM LEADER	rs	LAST TIME 1	HEY MET
<u>Browns</u>	DAGOTH		<u>Lions</u>		
Converte Cille ant	PASSING		010		<u>,</u> ,,,,,,,,,,,,,,,,,,,,,,,,,,,,,,,,,,,
	286 156	David Fales Josh Johnson	310 156	BROWNS 24, LIC	
Daviu Dibuyli	100	JUSH JUHHSUH	130	November 14, 2017;	
	RUSHIN	G YARDS		Attenance: 64	,646
D'Ernest Johnson	86	Mark Thompson	80	10 20 30 40 E 10 0 14 0	OT Final
David Blough	30	Zach Zenner	51	E 10 0 14 0 T 3 14 7 14	0 24 0 38
	RECEIVIN			:1 3 14 (14	U 38
Rashard Higgins	150	Brandon Powell	80		
	124	T.J. Hockenson	74	RST QUARTER ROWNS 7 Gonzalez 23 vd. Field Go	nal
Distinonegoniory		no n		TOWNS Z.Gonzalez 23 yd. Field Go TOWNS K.Britt 19 yd. pass from ONS M.Prater 46 yd. Field Goa	D.Kizer
	POINTS			UNS M.Prater 46 yd. Field Goa	
Austin Seibert	16	Mark Thompson	12	COND QUARTER	
Seven Tied	6	Matt Prater	11	ONS A.Abdullah 8 yd. run (M.Pr ONSN.Lawson 44 yd. fumble ru	ater kick)
	DEFENSIV	ב דעראו בפ			
Sheldrick Redwine		Amani Oruwariye	13	IIRD QUARTER	1 1 1 1 1
J.T. Hassell	11	Three Tied	11	LUWNS 1.Crowell 6 yd. run (2.60 20WNS - D.Kizer 1 yd. run (7 Gonz	NZƏLƏZ KIÇKJ
				IIRD QUARTER ROWNSD.Crowell 6 yd. run (Z.Go ROWNSD.Kizer 1 yd. run (Z.Gonz ONST.Riddick 8 yd. pass froi	n M.Stafford (M.Prater kick
	SAC			IRTH QUARTER	
Devaroe Lawrence		Fred Jones	1.0	ONS .E.Ebron 29 yd. pass fro	m M.Stafford (M.Prater kick
Oliver Vernon	2.0	Romeo Okwara	1.0		••••••
	INTERCE	PTIONS		BROWNS	LIONS
Mack Wilson	2	Andrew Adams	1	rst Downs 26 tal Net Yards 413	16 345
				et Yards Rushing 201	104
				et Yards Passing 212	241
_				(Att/Comp/Int) 40-22-1 Ints-Average 5-37.0	26-17-1 4-36.3
				mbles-Lost 1-1	0-0
	1945	and and		icks-Yards 4-25 malties-Yards 7-60	4-8 7-81
			5	me of Possession 34:34	25:26
			>		
		IDAC .	A	JSHING	
				ROWNS: I.Crowell 16-90; D.Kizer 7- ONS: A.Abdullah 11-52; T.Riddick 4	57; D.Johnson 10-54
				UNS: A.Abdullah 11-52; I.Kiddick 4	-35; M.Stafford 4-17
PRESEASO	IN 2019	PRESEASON 201	19	SSING	
2-1		0-3	-	ROWNS: D.Kizer 21-37, 232, 1 TD, 1 1 ONS: M.Stafford 17-26, 249, 3 TD,	LN I 1 TNT
	-				T TIAI
				CEIVING DIVING, S Dollalvo /1-70, K Britt 2-	28. C Conton 2-20. D John
				10WNS: S.DeValve 4-70; K.Britt 2- 34; R.Higgins 4-34; R.Louis 2-15; I. ONS: G.Tate 6-97; K.Golladay 2-64; ddick 3-12; D.Washington 1-10; A.A	Crowell 1-5: D.Nioku 1-3
				ONS: G.Tate 6-97; K.Golladay 2-64;	E.Ebron 2-39; M.Jones 1-22
				aaick 3-12; D.washington 1-10; A.A	panilau 1-3; 1. Jones 1-5

LIONS



CLEVELAND BROWNS SERIES INFORMATION

BROWNS 2019 SCHEDU	ILE	
Sept. 16 (Mon) Sept. 22 vs. Sept. 29 at Oct. 7 (Mon) at Sa Oct. 13 vs. Oct. 27 at Nev Nov. 3 at Nov. 10 Nov. 10 Nov. 14 (Thurs) vs. Pi Dec. 1 at Pi Dec. 2 vs. Dec. 15 at	at Nev Los Anc Baltimi n Franc Seattle v Englar at Denv vs. Blan ttsburg 's. Mian Lincinna Arizona Baltimi Cincinna	see Titans w York Jets jeles Rams ore Ravens isco 49ers Seahawks er Broncos uffalo Bills h Steelers ati Bengals a Cardinals ore Ravens ati Bengals
Rushing Attempts	30	12/13/92
1 Barry Sanders Rushing Yards	30 157	
1 Barry Sanders Rushing Touchdowns		10/8/95
1 Barry Sanders Pass Attempts	3	10/8/95
1 Eric Hipple Pass Completions	48	9/28/86
1 Eric Hipple	33	9/28/86
Passing Yards 1 Matthew Stafford 2 Tobin Rote	422 280	11/22/09 12/29/57
Touchdown Passes1Matthew Stafford2Matthew Satfford	5* 4	11/22/09 10/13/13
Passes Intercepted	7*	9/23/01
Receptions 1 James Jones	12	9/28/86
Receiving Yards 1 Leonard Thompson	179	9/11/83
Receiving Touchdowns 1 Joseph Fauria	3	10/13/13
Interceptions It Lem Barney It Mike Weger It DeAndre Levv	222	9/24/67 10/18/70 10/13/13
Points It Barry Sanders It Joseph Fauria	18 18	10/8/95 10/13/13
Touchdowns 1t Barry Sanders 1t Joseph Fauria	3	10/8/95 10/13/13
Field Goals	3	11/9/58
Punts 1 MR: Jim Arnold	6	11/23/89

ans ets ms ers vks cos ers ers als ens als als	Punt Returns It Charlie West It Micheal Spurk Punt Return Yards Alvin Hall Kickoff Returns Desmond How Kickoff Return Yar Desmond How Longest Plays Rush: Barry Sanders Pass: Milt Plum-to-Da KR: Aaron Brown Punt: Yale Lary PR: Alvin Hall Int: Ben Davis FG: Jason Hanson * Lions Record MR: several players	ard ds ard n Lew	78 5 128 75t 92t 46 60 66 67 t 56*	10/8/95 11/15/64 11/22/09 11/15/64 9/11/83 11/9/75 10/8/95
/92	RECORDS & RESU	, 1103 L TS		11
/95	Overall			16-4-0 10-1-0
/95	A Lions Record MR: several players RECORDS & RESU Overall Home Road Ford Field FirstEnergy Stadiu Date 11- 2-52 12-19-54 12-8-57 11-9-58			
	FirstEnergy Stadiu	um		
/86	11-2-52	DET		W, 17-6
/86	12-19-54 12-8-57 11-9-58	DET		W, 14-10 W, 20-7
/09 /57	12-8-63	ĎĔŤ		W, 14-10 W, 20-7 W, 30-10 W, 38-10 L, 21-37
	9-24-67	Cle DET		VV 31-14
/09 /13	10-5-69	Cle Cle		Ŵ, 28-21 Ŵ, 41-24 Ŵ, 21-10
/01	11-9-75	DËT DFT		Ŵ, 21-ĨŎ
/86	<u> 78-86</u>			L, 26-31 L, 21-24 W, 13-14
/83	11-23-03	BĔŢ		W, 13-10 W, 24-14
/13	9-23-01	DET Cle		W, 38-20 L, 14-24
/67	10-23-05 11-22-09	Cle Det		W, 13-10 W, <u>38-37</u>
/67 /70 //13	10-13-13 11-12-17	Cle DET		L, 21-24 W, 13-10 W, 24-14 W, 38-20 L, 14-24 W, 13-10 W, 38-37 W, 31-17 W, 38-24 3-1
	Postseason Home	•••••		2-0
/95 /13	Road Date	Site		1-1 Result
/95 /13	12-28-52# 13-37-59#	LIE		W, 17-7 W, 17-16
	12-26-54# 12-29-57# # NFL Championshi			L. 16-56
/58	# NFL Championshi	p Gan	ne	W, 59-14
/89				

-	Playoff (Runner-Up) Bowl 1-0 Neutral 1-0 Date Site Result 1-7-61 Mia W, 17-16	
]	Date Site Result	
3	Note: The Playoff Bowl was a	
	postseason game for third place in the NFL from 1961-1970.	
L		
L	SERIES NOTES → The Lions hold a 16-4 (,789) series lea	h
	over the Browns, dating back to the club initial meeting in 1952. Detroit owns a	s
	initial meeting in 1952. Detroit owns a 9-1 record in games played in Detroit.	n
		е
	of the four times that the two teams hav	е
	The Lions 59-14 win over the Brown	S
	in the 1957 NFL Championship Gam	e
	victory (45) in a postseason game.	Л
	 The Lions have defeated the Browns three of the four times that the two teams have met in the NFL championship game. The Lions' 59-14 win over the Brown in the 1957 NFL Championship Gam represents the club's largest margin c victory (45) in a postseason game. The Lions' defense picked off four passe in Detroit's 17-16 victory over Clevelan in the inaugural Playoff Rowl on Januar 	Ş
	in the inaugural Playoff Bowl on Januar	u V
	 The inaugural Playoff Bowl on Januar 7, 1961. K Jason Hanson booted the longes field goal in franchise history agains the Browns on October 8, 1995. Hanso drilled a 56-yard effort on the last play of the first balf. 	, +
	field goal in franchise history agains	il st
	the Browns on October 8, 1995. Hanso	n
	of the first half.	y
	▶QB Matthew Stafford led the Lions to	а
	over Cleveland (11/22/09) with one of	n nf
	the most remarkable performance	S
	by a rookie quarterback in NFL histor Stafford brought the team back from	y. m
	deficits three different times (21, 3 an	ģ
	 Of the first half. OB Matthew Stafford led the Lions to thrilling, come-from-behind 38-37 wi over Cleveland (11/22/09) with one of the most remarkable performance by a rookie quarterback in NFL histor Stafford brought the team back from deficits three different times (21, 3 an 6 points) to either tie or take the lead The win was Stafford's first career cond from-behind fourth-quarter win 	1.
	from-behind fourth-quarter win. > After trailing 17-7 at halftime at Clevelan	
	After trailing 17-7 at halftime at Clevelan	d

After trailing 17-7 at halftime at Cleveland in the 2013 matchup (10/13), 0B Matthew Stafford engineered five drives that resulted in three touchdowns and one field goal. In the fourth quarter, Stafford was 9-of-12 for 106 yards, threw for two touchdowns, tallied a 141.0 passer rating, and notched his 11th career game-winning drive. Rookie TE Joseph Fauria caught three touchdowns, setting a franchise single-game record for touchdown receptions by a tight end. His three touchdown grabs marked the first time a Lions tight end registered two or more in a game since TE David Sloan recorded two vs. Cincinnati October 28, 2001.

LIONS



LIONS AT CLEVELAND MATCHUP INFORMATION

BIG GAMES VS. CLEVELAND



Lions QB **Matthew Stafford** threw for 422 yards and tied an NFL rookie record with five touchdown passes vs. Cleveland on Nov. 22, 2009.



Lions CB **Darius Slay** posted five solo tackles, three pass defenses, and one interception vs. Cleveland on Nov. 12, 2017.



Lions CB **Rashaan Melvin** set career-highs in interceptions (2), pass defenses (4), and interception return yards (28) while with the Colts vs. Cleveland on Sep. 24, 2017. M. Killebrew

CAREER NUMBERS VS. CLEVELAND										
PASSING	c	٨.0.	r		D _+	Va	-	тг		Dta
<u>Player</u> M. Stafford	<u>G</u> 3	A-C-	ı 68-4		<u>Pct.</u> 60.7	<u> </u>		<u>TD</u> 12		<u>Rtg.</u> 107.7
IVI. JLATTUTU	J	110-	00-4		00.7	31	.J	10		101.1
RUSHING										
Player	G	ŀ	\tt.		Yds.	Av	g.	L] .	TD
C. Anderson	1		3		41	3.		11	-	0
M. Stafford	3	8	}		30	3.	В	10]	0
DEOETUTNO										
RECEIVING	G		lec.		Yds.	Av	10		g.	TD
<u>Player</u> M. Jones Jr.	7		<u>4</u>		<u>185</u>	<u> </u>		L		1
J. James	8	-	.7		142	8.			7	2
K. Golladay	1	2)		64	32	2.0	5	0	0
D. Amendola	2	E	3		47	7.8		1		1
C. Anderson	1	L	ł		25	6.	3	1	1	0
Player G M. Prater 4 PUNTING	7	<u>M FGA</u> 10	70	.0 /	1 6 :	<u>xpm</u> 16	<u>XP</u> 16	1(<u>ct.</u> 00.1	
	<u>No.</u>	Yds.		/ g. 5.0	<u>Lg.</u> 52	<u>TB</u>		<u>120</u> 4		<u>Net</u> 42.7
S. Martin	9	405	40).U	95	1		4		42.7
DEFENSE										
Player	G	ST	AT	TT	Sk.	Yds.			FF	
R. Melvin	3	14	1	15	0.0	0.0	2	6	0	0
D. Harrison S D. Slay	ir. 3 2	8 7	6 2	14 9	0.0 0.0	0.0 0.0	0 1	1 3	1 0	0 0
T. Wilson	1	6	1	7	0.0 1.0	11.0		0	0	0
Q. Diggs	1	3	3	6	0.0	0.0	0	Ö	Õ	Õ
Ň. Daniels	2	5	1	6	1.0	10.0	0	0	0	0
J. Davis	1	2	2	4	0.0	0.0	0	1	0	0
A. Robinson	1	2	2	4	0.0	0.0	0	0	0	0
D. Kennard	1 1	3	0 1	3	0.0	0.0	0	0 1	0	1
R. Okwara A. Adams	1	1 1	l O	2 1	0.0 0.0	0.0 0.0	0 0	1 1	0 0	0 0
A. Adams T. Flowers	1	1	U O	1	0.0 0.0	0.0 0.0	U O	ı O	U O	U O
C. Jones	1	1	Ö	1	0.0	0.0	0	0	0	0
	1	1	0	1	0.0	0.0	0	0	0	0

01

1

1

0.0 0.0 0

0

0 0

LIONS



LIONS-BROWNS CONNECTIONS

FORMER BROWNS ON THE LIONS

- Lions QB Josh Johnson played for the Browns during the
 2012 season.
- Lions Assistant Offensive Line Coach Hank Fraley played for the Browns from 2006-09.
- Lions Offensive Line Coach Jeff Davidson served as the Browns offensive line coach in 2005 and the asst. head • coach/offensive coordinator in 2006.
- Lions William Clay Ford Minority Coaching Assistantship/ Defense Billy Yates played for the Browns from 2009-10.

FORMER LIONS ON THE BROWNS

Browns DE Anthony Zettel grew up in West Branch, Mich.
 and played for the Lions from 2016-17. Zettel played in 29 games and totaled 7.5 sacks, 56 tackles and 12 tackles for loss.



Browns DE **Anthony Zettel** had his best year for the Lions in 2017 when he recorded the second-most sacks on the team with 6.5.

- Browns QB Garrett Gilbert spent time with the Lions during the 2015 season.
- Browns CB Lenzy Pipkins spent a portion of the 2018 season with the Lions.
- Browns OL **Greg Robinson** was a member of the Lions during the 2017 season.
- Browns QB Drew Stanton played for the Lions from 2007-11 and completed 104 of 187 passes (55.6 pct.) for 1,158 yards and five touchdowns. Stanton grew up in Farmington Hills, Mich., attended Harrison High School, and went to nearby Michigan State for college.

HOMETOWN CONNECTIONS

- Browns DT Carl Davis is from Detroit and played football at Stevenson High School in Livonia, Mich. Davis played in the 2009 Michigan Division 1 High School Football State -Championship game at Ford Field with Stevenson.
- Browns CB Tavierre Thomas was born in Detroit, Mich.
 and went to Allen Academy, just four miles from Ford Field.

HOMETOWN CONNECTIONS CONT.

- Lions DT **A'Shawn Robinson** and Browns DE **Myles Garrett** both played high school football in Arlington, Texas.
- Lions DT **P.J. Johnson** and Browns DB **Terrance Mitchell** both attended Luther Burbank High School in Sacramento, Calif.
- Lions CB **Jamar Summers** and Browns TE **David Njoku** both grew up in New Jersey and went to high school seven miles from each other. In 2011, the two squared off as Summer's Orange High School defeated Njoku's Cedar Grove High School 42-33.

Lions LB **Jarrad Davis** and Browns Running Backs Coach **Stump Mitchell** both played at Camden County High School and grew up in Kingsland, Ga.

COLLEGE CONNECTIONS

- Lions DT Mike Daniels, Browns DT Carl Davis, and LB Christian Kirksey were teammates at Iowa during the 2010 and 2011 seasons. Davis and Kirksey also played with Lions OL Andrew Donnal from 2010-14 for the Hawkeyes. Browns WR Derrick Willies played for the Hawkeyes in 2014.
- Lions RB Zach Zenner and Browns LB J.T. Hassell were teammates at South Dakota State during the 2014 season. Browns OL Bryan Witzmann also played for the Jackrabbits with Zenner during his first two seasons in 2011-12.



In 2015 Lions C/G **Graham Glasgow**, left, and Browns OL **Kyle Kalis**, right, led Michigan to a 10-3 record and a dominant 41-7 Citrus Bowl victory over Florida.

Lions C/G **Graham Glasgow**, Browns OL **Kyle Kalis** and FB **Joe Kerridge** played together at Michigan from 2012-15. Lions P **Sam Martin** and Browns OL **Kendall Lamm** played at Appalachian State together from 2010-12. Lions DT **Kevin Strong** and Browns DL **Brian Price** manned the defensive line at Texas San-Antonio from 2014-15.





LIONS-BROWNS CONNECTIONS

COLLEGE CONNECTIONS CONT.

Lions S **Will Harris**, DT **Ray Smith**, and Browns DL **Wyatt** • **Ray** all played for Boston College from 2015-18. Lions Defensive Coordinator **Paul Pasqualoni** was the defensive line coach there from 2016-17.



In 2016, Lions DT **Ray Smith**, left, Browns DL **Wyatt Ray**, right, and S **Will Harris** led a Boston College defense that allowed the fewest yards per game in NCAA FBS (254.3).

- Lions DE Trey Flowers, DE Mitchell Loewen and Browns DL Chris Smith played on the defensive line at Arkansas from 2011-13 together.
- Lions DT John Atkins and Browns RB Nick Chubb were Georgia teammates from 2014-17. On Oct. 9, 2016, Atkins lined up as a fullback and paved the way for Chubb to score a 1-yard touchdown run vs. South Carolina. Lions TE Isaac Nauta also played for the Bulldogs from 2016-17.
- Browns Defensive Line Coach Tosh Lupoi coached on the defensive side of the ball at Alabama when Lions DT A'Shawn Robinson (2014-15) and DL Da'Shawn Hand (2014-17) anchored the Crimson Tide's defensive line.
- Lions WR Brandon Powell, CB Teez Tabor, LB Jarrad Davis, RB Mark Thompson and Browns WR Antonio Callaway were all members of the Florida Gators during the 2016 season.

PRO CONNECTIONS

- Lions S Andrew Adams, DT Damon Harrison Sr., LB Devon Kennard, DE Romeo Okwara, Browns LB Ray-Ray Armstrong, WR Odell Beckham Jr., and DE Olivier Vernon were all members of the New York Giants in 2017.
- Lions DT Damon Harrison Sr. and Browns DL Sheldon Richardson were defensive line teammates for the New · York Jets from 2013-15. Lions OL Oday Aboushi was also a member of the Jets from 2013-14.
- From 2009-11, Lions Defensive Assistant Steve Gregory played for the San Diego Chargers, where Browns Defensive Coordinator Steve Wilks was the defensive backs coach.

PRO CONNECTIONS CONT.

- Lions DT Mike Daniels, Browns S Morgan Burnett, and OL JC Tretter were teammates in Green Bay from 2013-16. Browns FB Joe Kerridge (2016-17), CB Lenzy Pipkins (2017), DL Brian Price (2016), and DB Damarious Randall (2015-17) were also all members of the Packers with Daniels.
- Lions TE **Austin Traylor** played for the AAF's Salt Lake Stallions in 2018, where Browns Assistant to the Head Coach **Ryan Hollern** was the Director of Football Operations.
- Lions OL Andrew Donnal, Browns OL Eric Kush, and OL Greg Robinson were teammates with the St. Louis Rams in 2015.
- Lions Defensive Coordinator **Paul Pasqualoni** and Browns Head Coach **Freddie Kitchens** were on staff in Dallas together in 2006. Pasqualoni served as the teams linebackers coach while Kitchens was the tight ends coach.

Lions Wide Receivers Coach **Robert Prince** and Browns Offensive Coordinator **Todd Monken** were on the Jaguars offensive staff from 2007-08.

Lions CB Justin Coleman and Browns DL Sheldon Richardson were teammates in Seattle in 2017.



Lions K **Matt Prater,** right, and Browns P **Britton Colquitt**, left, celebrate a field goal vs. the San Diego Chargers on Nov. 18, 2012.

Lions K **Matt Prater** and Browns P **Britton Colquitt** played together in Denver from 2009-14. Colquitt was the holder of 86 successful field goals and 188 extra points for Prater in Denver from 2010-13.







PATH TO THE PROS

Dual-Threat

Lions rookies LB **Jahlani Tavai** and WR **Tom Kennedy** might be football players now, but this isn't the only sport they excelled in.



Tavai saw success on the rugby pitch, leading his high school team to its first state championship and undefeated campaign. The 2019 second-round draft pick was also named to the U.S. National U-18 team where he competed internationally representing the States. Tavai received one

football scholarship to University of Hawaii and decided

to pursue his NFL dreams.

Kennedy used his first two years of college eligibility to play lacrosse at Bryant. In the 2018 Major League Lacrosse draft, Kennedy was selected 26th overall by the Boston Cannons. He saw immediate action, appearing in six games as part of the squad.



Photo Courtesy: MLL

The New York native used his final two years of collegiate eligibility to play football at Bryant. He landed on Detroit's roster as an undrafted free agent in May 2019.

About Aboushi

From Small Town to Motown

There's a trio of Lions on the roster that have something in common, and it's more than just the Honolulu Blue and Silver they don on gamedays. CB **Justin Coleman**, CB **Darius Slay** and DB **Tracy Walker** are all Brunswick, Ga. natives and attended Brunswick HS.



The defensemen were all coached under the tutelage of Victor Floyd, who witnessed their progression from high school to thriving college careers to the pros. Coleman was passed over by several Power-5 schools, but landed in the SEC with Tennessee. Slay spent two seasons at Itawamba Junior

College before transferring to Mississippi State. Walker played collegiately at Louisiana-Lafayette and was Detroit's 2018 third-round draft pick.

Slay and Coleman appeared in the same secondary together for the Pirates, as Slay was just two grades above Coleman in school.

Their coastal, small town of Brunswick – whom Coleman claims only has one road dividing the town – is much different than the Motor City, but all three beam with pride over their hometown.

As of the 2018 season, Brunswick was one of just 48 high schools in the nation that featured three or more alumni on an active roster in the NFL.

Lions OL **Oday Aboushi** was born and raised in Brooklyn, N.Y. to immigrant parents. The Palestinian-American is the ninth of 10 successful children – their jobs ranging from lawyers to accountants, and teachers to a football player. A devout Muslim, Aboushi takes great pride in his Palestinian heritage and uses his platform to show other young Arab-Americans that they can pursue their goals and overcome adversity. In 2011, the offensive lineman was honored by former Secretary of State Hillary Clinton, with several other Muslim athletes, commemorating Eid al-Fitr or "Festival of Breaking the Fast."



Photo Courtesy: AP Photo/Steve Helber

LIONS



ONE-LIONERS

You know them by face and jersey number - but the 2019 Lions aren't just making plays on the field. Here's everything they're doing off the field.

LB Steve Longa Fulfills Dream of Becoming a U.S. Citizen

Like many athletes, Longa has a list of goals which he meticulously checks off, one-byone, upon completion. One goal, an aspiration that has been a long time coming, was finally checked off in April 2019: become a U.S. Citizen. The linebacker was originally born in Cameroon and came to the United States as a political refugee with his family at just 12 years old. Longa's late father, Etienne, who passed away in 2017, was his idol growing up, and due to this bond, becoming a Citizen was so important to the third-year veteran. Longa stated that getting sworn in as an American citizen was one of the most emotional days of his life.



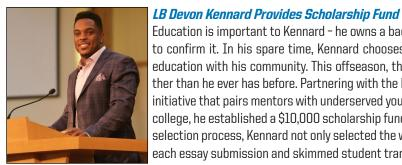


Photo: Rvan Garza/Detroit Free Press

Education is important to Kennard - he owns a bachelor's and master's degree from USC to confirm it. In his spare time, Kennard chooses to share his passion for literacy and education with his community. This offseason, the linebacker took his involvement further than he ever has before. Partnering with the Midnight Gold Program, an afterschool initiative that pairs mentors with underserved youth in Metro Detroit who wish to attend college, he established a \$10,000 scholarship fund. Requesting to be fully involved in the selection process, Kennard not only selected the winners, but meticulously read through each essav submission and skimmed student transcripts to enhance his decision.

RB C.J. Anderson's Encouraging Kids to Step Off the Field and into the Classroom Anderson launched his Dreams Never Die Foundation in his hometown of Vallejo, Calif. in 2017 to provide low-income youth with resources to maximize their potential in academics and/or athletics. Anderson has grown his project from a football camp to a multiweek, educational summer program. This offseason, the summer program, which focuses on STEAM - science, technology, engineering, the arts and math - academics, included trips to LinkedIn and Google, a robotics class and painting. The running back's goal for his foundation is to expose kids to a variety of interests and encourage them to pursue interests in the classroom too.





P Sam Martin's Involvement with Special Olympics

Martin joined Pittsburgh Steelers cornerback, and Special Olympics Global ambassador, Joe Haden in Abu Dhabi, UAE this offseason. Haden, and other players around the League, hosted a flag football clinic in conjunction with the 2019 Special Olympics World Games. The clinic's goal was to introduce the game to the Special Olympics community. The punter also served as an ambassador during the games, where he walked with the United States during the Opening Ceremonies and even awarded medals to the Special Olympics athletes. Entering his seventh season, Martin has been an active volunteer with the Special Olympics organization since high school.





2018 OFFENSIVE TEAM RECAP

CAN'T GIVE IT AWAY

logging seven games without committing a turnover.

Their seven games without committing a turnover tied for the second-best mark in the NFL last season and ranks as the best mark in franchise history.

MOST GAMES WITHOUT COMMITTING A TURNOVER. 2018 SEASON

Rank	Team	Count
1	Seattle Seahawks	8
2t	Detroit Lions	7
2t	Cincinnati Bengals	7
2t	Dallas Cowboys	7
2t	Houston Texans	7



MOST GAMES WITHOUT COMMITTING A TURNOVER. LIONS HISTORY

Rank	Season	Count
1	2018	7
2t	2016	6
2t	1972	6
4t	2015	5
4t	2011	5
4t	2010	5
4t	1998	5
4t	1994	5

The Lions were the only team to not commit a turnover in Weeks 15-17 and enter the 2019 season as the only team on an active three-game streak without committing a turnover.

Only the Houston Texans (Weeks 12-15) and New England Patriots (Weeks* 8-12) had longer streaks without committing a turnover last season.

MAKING THE SCORING DRIVES COUNT

The Lions protected the football with historic efficiency in 2018, The Lions had 61 scoring drives in 2018 and were one of the most successful teams at sustaining long scoring drives.

Э	MO	ST PLAYS PER SCOR	ING DRIVE, 2018 NI	FL LEADERS
k <u>R</u>	lank	Team	Scoring Drives	Avg. Plays/Drive
1		Jacksonville	45	9.0
2		Baltimore	72	8.6
3	}	Detroit	61	8.2
4		Philadelphia	67	8.1
5	1	Pittsburgh	67	8.0

While averaging 8.2 plays per scoring drive, the Lions also ate up 4:13 time of possession per scoring drive, the second-most in the NFL.

MOST T.O.P. PER SCORING DRIVE, 2018 NFL LEADERS

Rank	Team	Scoring Drives	Avg. T.O.P.
1	Jacksonville	45	4:30
2	Detroit	61	4:13
3	Philadelphia	67	4:11
4	Baltimore	72	4:07
5	Oakland	55	4:03

PROTECTING THE ROCK

The Lions only fumbled 14 times last season, the fewest in the NFC and third-fewest in the NFL. They only fumbled on 0.9 percent of their offensive touches, tied for the third-best mark in the League.

TEAM FUMBLE % LEADERS, 2018 SEASON Team Off. Touches Fum. Fum. Lost Fum. % Rk New England 1.615 11 7 0.7 1 2 Cincinnati 1.442 11 4 Π 8 3t 7 Netroit 1.560 14 0.9 Minnesota 1.597 15 10 0.9 3t 1.563 7 1.0 5t N.Y. Giants 16 Indianapolis 1.643 17 9 1.0 5t I.A. Rams 5t 1.603 17 7 1.0

EXTENDING DRIVES

On 174 offensive drives in 2018, the Lions only had 29 three-and-outs, the fifth-fewest in the League. Their three-and-out percentage of 16.7 also ranked as the fifth-best in the NFL.

FEWEST 3-8-OUTS, 2018 NFL LEADERS							
Rank	Team	Drives	3-&-Outs	3-&-Out %			
1	LA. Rams	184	19	10.3			
2	New Orleans	169	22	13.0			
3	Tampa Bay	185	25	13.5			
4	Kansas City	172	26	15.1			
5	Detroit	174	29	16.7			

* = New England's Bye Week was in Week 11





2018 OFFENSIVE PLAYER RECAP – MATTHEW STAFFORD

YEAR AFTER YEAR

Lions QB **Matthew Stafford** finished the 2018 season with 3,777 passing yards, a 66.1 completion percentage, 21 touchdowns and an 89.9 quarterback rating.

Stafford posted a passer rating of 85.0-or-higher for the fifth consecutive season, a career high. He is one of 10 active quarterbacks to post a passer rating of at least 85.0 in five-straight seasons.

Stafford has thrown for at least 3,750 yards and 20 touchdowns in each of the last eight seasons, becoming one of four quarterbacks in NFL history to do so.

QBs WITH 3,750+ YDs. & 20+ TDs IN 8-STRAIGHT SEASONS

Rank	Player	Team	From	To	Count
1	Drew Brees	NO	2006	2018	13*
2t	Matthew Stafford	DET	2011	2018	8*
2t	Matt Ryan	ATL	2010	2018	8*
2t	Brett Favre	GB	1994	2001	8

Stafford completed at least 350 passes for the eighth consecutive season, joining Drew Brees as the only players in NFL history to do so.

MOST CONSECUTIVE SEASONS WITH 350+ COMPLETIONS							
Rank	Player	Team	From	To	Count		
1	Drew Brees	NO	2006	2018	13*		
2	Matthew Stafford	DET	2011	2018	8*		
3t	Tom Brady	NE	2011	2015	5		
3t	Eli Manning	NYG	2014	2018	5*		
3t	Matt Ryan	ATL	2012	2016	5		

Stafford has started 128 consecutive games, the third-longest active 2 streak among NFL QBs and the sixth-longest streak in NFL history. 3

MUST CUNSECUTIVE STARTS, ACTIVE NFL UBS						
Rank	Player	Team(s)	Count			
1	Philip Rivers	LAC	208			
2	Matt Ryan	ATL	147			
3	Matthew Stafford	DET	128			
4	Russell Wilson	SEA	112			
5	Kirk Cousins	WAS/MIN	64			

MOST CONSECUTIVE STARTS BY QBs, NFL HISTORY

Rk	Player	Team(s)	Start	End	Count	ł
1	Brett Favre	GB/NYJ/MIN	9/27/1992	12/5/2010	297]
2	Eli Manning	NYG	11/21/2004	11/23/2017	210	á
Зt	Peyton Manning	IND	9/6/1998	1/2/2011	208	1
Зt	Philip Rivers	LAC	9/11/2006	Active	208*	3
5	Matt Ryan	ATL	12/20/2009		147*	3
6	Matthew Stafford	DET	9/11/2011	Active	128*	3
			• •			4

* = Streak is active

LEAVING HIS MARK



Stafford's 66.1 completion percentage in 2018 ranks as the second-highest in Lions history.

SINGLE-SEASON COMPLETION % LEADERS, LIONS HISTORY

Rk	Player	Season	Att.	Cmp.	Cmp. %	Yds.	TDs
1	M. Stafford	2015	592	398	67.23	4,262	32
2 3	M. Stafford M. Stafford			367 371	66.13 65.66	3,777 4,446	

Stafford set a franchise record by posting a passer rating of 100.0-orhigher in five consecutive games, doing so in Weeks 2-7 (Detroit had a Bye in Week 6).

MATTHEW STAFFORD'S STATS. WEEKS 2-7 Cmp. Att. Cmp. % Yds. TDs INTs Rating WK Opp. 34 53 64.15 347 aSF 3 Π 101.7 27 262 2 3 NF 36 75.00 1 101.9 4 aDAL 24 30 80.00 307 2 ٥ 131.5 5 14 183 2 Π 101.9 GB 26 53.85 6 BYF WFFK aMIA 18 22 81.82 217 138.1 TOTALS 117 167 70.06 1.316 11 112.8 1

Stafford was one of seven quarterbacks to post a passer rating of 100.0-or-higher in five consecutive games last season.

QBs WITH A PASSER RATING OF 100.0+ IN 5-STRAIGHT GAMES

Rank	Player	Team	From	To	Count
1	Patrick Mahomes	KC	Week 6	Week 13	7
2	Cam Newton	CAR	Week 7	Week 12	6
3t	Matthew Stafford	DET	Week 2	Week 7	5#
3t	Andrew Luck	IND	Week 7	Week 12	5#
3t	Jared Goff	LAR	Week 7	Week 11	5
3t	Philip Rivers	LAC	Week 5	Week 10	5#
3t	Carson Wentz	PHI	Week 5	Week 10	5#

#= Player had a Bye Week within the listed weeks

LIONS



2018 OFFENSIVE PLAYER RECAP – MATTHEW STAFFORD

NO. 9 FINISHED UP 10

and finished his first decade in elite company.

PASSING YARDS THROUGH 10 SEASONS. NFL HISTORY

Rank	Player	Team	Passing Yards
1	Matt Ryan	ATL	41,796
2	Peyton Manning	IND	41,626
3	Dan Marino	MIA	39,502
4	Matthew Stafford	DET	38,526
5	Joe Flacco	BAL	35,780



PASSING TDs THROUGH 10 SEASONS, NEL HISTORY

Rank	Player	Team	Passing TDs
1	Peyton Manning	IND	306
2	Dan Marino	MIA	290
3	Matt Ryan	ATL	260
4	Brett Favre	ATL/GB	255
5	Matthew Stafford	DET	237
6	Drew Brees	SD/NO	235
7	Eli Manning	NYG	229
8	Aaron Rodgers	GB	226
9	Tom Brady	NE	225
10	Jim Kelly	BUF	223

COMPLETIONS THROUGH 10 SEASONS, NFL HISTORY

Rank	Player	Team	Completions
1	Matt Ryan	ATL	3,630
2	Peyton Manning	IND	3,468
3	Matthew Stafford	DET	3,372
4	Joe Flacco	BAL	3,267
5	Drew Brees	SD/NO	3,145
6	Dan Marino	MIA	3,128
7	Brett Favre	ATL/GB	2,997

STAFFORD'S BIG GAMES

Lions QB Matthew Stafford completed his 10th NFL season in 2018 Lions QB Matthew Stafford hit passing milestones at a historic rate through his first 10 seasons and threw a touchdown pass against 30 opponents in his first decade (Jacksonville is the only team he hasn't thrown a score against).

MULTI-TD GAMES THROUGH 10 SEASONS, NFL HISTORY

Rank	Player	Team	Games
1	Peyton Manning	IND	92
2	Dan Marino	MIA	88
3	Matt Ryan	ATL	80
4	Brett Favre	GB	79
5	Matthew Stafford	DET	74
6t	Drew Brees	SD/NO	73
6t	Philip Rivers	SD	73

300-YARD GAMES THROUGH 10 SEASONS, NFL HISTORY

Rank	Player	Team	Total
1	Matt Ryan	ATL	45
2t	Drew Brees	SD/NO	44
2t	Dan Marino	MIA	44
2t	Tony Romo	DAL	44
5	Peyton Manning	IND	43
6	Matthew Stafford	DET	42
7	Kurt Warner	STL/NYG/ARI	41
8	Aaron Rodgers	GB	40

400-VARD GAMES THROUGH 10 SEASONS NEL HISTORY

	101			
S	Rank	Player	Team	Total
	1	Dan Marino	MIA	10
	2	Matthew Stafford	DET	8
	3t	Peyton Manning	IND	7
	3t	Carson Palmer	CIN/OAK/ARI	7
	5t	Drew Bledsoe	NE/BUF	6
	5t	Philip Rivers	SD	6







2018 OFFENSIVE PLAYER RECAP – KENNY GOLLADAY

IT'S THE GOLLADAY SEASON

Lions WR Kenny Golladay led the team with 70 receptions for 1,063 Of the 33 players with at least 70 receptions in 2018, Lions WR Kenny yards (15.2 avg.) and five touchdowns in 2018.

He was one of five players in the NFL last season to record 70-or-more receptions, average at least 15.1 yards per reception and record five Golladay's single-season first down percentage of 80.0 ranks as the touchdowns.

PLAYERS WITH 70+ REC., 15.1 YDS./REC. AVERAGE & 5 TDs. 2018 SFASON

			•			
Player	Team	Receptions	Yards	Yds./Rec	TDs	
Kenny Golladay	DET	70	1,063	15.19	5	
Mike Evans	TB	86	1,524	17.72	8	
Tyreek Hill	KC	87	1,479	17.00	12	
T.Y. Hilton	IND	76	1,270	16.71	6	
George Kittle	SF	88	1,377	15.65	5	



Through his first 26 career games, Golladay has 98 receptions for 1,540 yards (15.7 avg.) and eight touchdowns. His 1,540 yards through 26 career games played are the fifth-most in franchise history.

Rank	Player	Seasons	Rec.	Yds.	TDs
1	Cloyce Box	1950-53	101	2,177	27
2	Calvin Johnson	2007-08	96	1,661	12
3	Gail Cogdill	1960-61	88	1,598	7
4	Germane Crowell	1998-99	90	1,546	10
5	Kenny Golladay	2017-18	98	1,540	8
6	Roy Williams	2004-05	96	1,473	15

GOLLADAY'S GROOVING

Golladay ranked second in the NFL with a first down percentage of 80.0. On his 70 receptions, Golladay produced 56 first downs.

fifth-highest total in franchise history among players with at least 70 receptions.

FIRST DOWN % LEADERS (70 REC. MINIMUM). 2018 SEASON

Rk	Player	Pos.	Tm	Rec.	1st Downs	<u>1st Down %</u>
1	Mike Evans	WR	TB	86	69	80.2
2	Kenny Golladay	WR	DET	70	56	80.0
3	Robert Woods	WR	LAR	86	66	76.7
4	T.Y. Hilton	WR	IND	76	55	72.4
5	Tyler Boyd	WR	CIN	76	54	71.1

FIRST DOWN % LEADERS (70 REC. MINIMUM). LIONS HISTORY

Rk	Player	Season	Rec.	1st Downs	<u>1st Down %</u>
1	Calvin Johnson	2014	71	59	83.1
2	Calvin Johnson	2013	84	69	82.1
3	Roy Williams	2006	82	66	80.5
4	Calvin Johnson	2011	96	77	80.2
5	Kenny Golladay	2018	70	56	80.0

Among players who entered the NFL in 2017. Golladay ranks third with career totals of 1.540 receiving vards in that span.

While no rookies have ever posted a 1,000-yard season for the Lions, Golladay became the sixth second-year player to post a 1.000-yard season.



MOST REC. YARDS THROUGH 26 CAREER GAMES, LIONS HISTORY 2ND-YEAR PLAYERS TO POST A 1,000-YARD SEASON, LIONS HISTORY

;	<u>Player</u>	Season	Gms	Rec.	Yds.	Avg.	<u>TDs</u>
	Kenny Golladay	2018	15	70	1,063	15.2	5
	Calvin Johnson	2008	16	78	1,331	17.0	12
	Germane Crowell	1999	16	81	1,338	16.5	7
	Richard Johnson	1989	16	70	1,091	15.6	8
	Cloyce Box	1950	12	50	1,009	20.2	11
	Bob Mann	1949	11	66	1,014	15.4	4







2018 OFFENSIVE PLAYER RECAP – KERRYON JOHNSON

KEEP CALM AND KERRYON

the NFL leaders in several categories.

Johnson finished fifth among all rookies with an average of 64.1 rushing vards per game.

RUSHING YARDS/GAME LEADERS,	2018 NFL ROOKIES
------------------------------------	-------------------------

Rk	Player	Tm	Gms	Att.	Yds.	Avg.	Yds./Gm
1	S. Barkley	NYG	16	261	1,307	5.0	81.7
2	S. Michel	NE	13	209	931	4.5	71.6
3	P. Lindsay	DEN	15	192	1,037	5.4	69.1
4	G. Edwards	BAL	11	137	718	5.2	65.3
5	K. Johnson	DET	10	118	641	5.4	64.1



Johnson finished sixth among rookies with 854 yards from scrimmage.

YARDS FROM SCRIMMAGE LEADERS. 2018 NFL ROOKIES

Rk	Player	Pos.	Tm	Gms	Rush Yds.	Rec. Yds.	Scrim. Yds
1	S. Barkley	RB	NYG	16	1,307	721	2,028
2	P. Lindsay	RB	DEN	15	1,037	241	1,278
3	N. Chubb	RB	CLE	16	996	149	1,145
4	S. Michel	RB	NE	13	931	50	981
5	D. Moore	WR	CAR	16	172	788	960
6	K. Johnson	RB	DET	10	641	213	854

Among running backs with at least 100 carries, Johnson ranked second in the NFL with a 5.43 yards per carry average.

NFL YARDS PER RUSH LEADERS (MIN	. 100 CARRIES), 2018 SEASON
---------------------------------	-----------------------------

Rank	Player	Team	Carries	Yards	Rush Avg.
1	Aaron Jones	GB	133	728	5.47
2	Kerryon Johnson	DET	118	641	5.43
3	Phillip Lindsay	DEN	192	1,037	5.40
4	Matt Breida	SF	153	814	5.32
5	Gus Edwards	BAL	137	718	5.24
6	Austin Ekeler	LAC	106	554	5.23
7	Nick Chubb	CLE	192	996	5.19
8	Melvin Gordon	LAC	175	885	5.06
9t	Saquon Barkley	NYG	261	1,307	5.01
9t	Christian McCaffrey	CAR	219	1,098	5.01

RUNNING THE NUMBERS

Lions rookie RB Kerryon Johnson finished his rookie season among 1/5: Lions rookie RB Kerryon Johnson was one of only five Lions rookies to produce multiple 100-yard rushing performances in a season.

> 70: In Week 3 vs. New England, Johnson became the first Lions running back in 70 games to top 100 rushing yards.

> **71:** Johnson's 71-yard rush in Week 7 was the longest run by a Lion since Jahvid Best had an 88-yard carry vs. Chicago on Oct. 10, 2011. The rush ranked as the fourth-longest rush by a rookie last season, third-longest by an NFC player and eighth-longest in the NFL.

> 85: Johnson produced six games with 85-or-more vards from scrimmage in 2018, tied for the third-most among rookies. He was the first Lions rookie with six 85-yard games since Kevin Smith in 2008.

> **100:** At Miami, Johnson became the first Lions running back to record 100 rushing yards in the first half since Reggie Bush did so on Sept. 29, 2013. Johnson was one of two rookies and one of three NFC players to reach 100 rushing yards before half-time in 2018.

> **105:** In the Week 3 victory over New England, Johnson became the first Lions player in 105 games to rush for over 100 yards despite not starting the game. Kevin Smith most recently did so vs. Carolina on Nov. 20. 2011.

150: In the Week 7 victory over the Dolphins, Johnson totaled 19 carries for 158 yards (8.3 avg.). He became the first Lions player to record 150-plus rushing yards since Jahvid Best did so on Oct. 10, s. 2011. The last Lions rookie to rush for at least 150 yards in a game was Kevin Jones on Dec. 12, 2004.

179: Johnson produced 179 yards from scrimmage in Week 7, the most by a Lions rookie since Jahvid Best produced 232 vards vs. Philadelphia on Sept. 19, 2010. Johnson also became only the fourth Lions player to rush for at least 155 yards on less than 20 carries and the first since Best did so on Oct. 10, 2011.

600+200: Through his first 10 career games, Johnson has produced 641 rushing vards and 213 receiving vards. The only other player in Lions history to register 600 rushing yards and 200 receiving yards through their first 10 career games was Billy Sims in 1980.

MO	ST SCRIMMAGE Y	DS. BY A LI	DNS ROOKIE	THROUGH	10 GAMES
Rk	Plaver	Season	Ruch Vdc	Rec Vds	ahV latoT

ΠN	FIdyei	JEdSUII	пизн тиз.	Rec. 105.	TULAI TUS.
1	Billy Sims	1980	917	412	1,329
2	Barry Sanders	1989	871	179	1,050
3	Mel Farr	1967	702	187	889
4	Doak Walker	1950	378	495	873
5	Kerryon Johnson	2018	641	213	854

*Johnson did not plav in Weeks 12 -17





2018 OFFENSIVE PLAYER RECAP – KERRYON JOHNSON

HISTORIC HALF

yards before half-time. At 21 years and 113 days old, Johnson became a 5.43 yards per carry average, the second-highest among the 49 the youngest Lion to rush for 100 yards in the first half of a game rushers with at least 100 carries in 2018. since Barry Sanders did so on Oct. 28, 1989 (21 years, 105 days old). Johnson became the youngest player in the NFL to rush for 100 yards. His 5.43 rushing average also ranks as the highest by a rookie rusher before half-time of a game since Ravens RB Jamal Lewis did so on Nov. with at least 100 attempts in Lions history. 26, 2000 (21 years, 92 days old).



CATCH & RUN

In Week 10 at Chicago, Lions rookie RB Kerryon Johnson recorded a touchdown rush and touchdown reception. He became the first Lions player to accomplish the feat since Theo Riddick did so at Indianapolis on Sept. 11, 2016, and became the first Lions rookie to do so since Jahvid Best on Sept. 19, 2010 vs. Philadelphia.

Through 10 games played, Johnson has 640-plus rushing yards with three touchdowns and 210-plus receiving yards and one touchdown. He joins Billy Sims (1980) as the only Lions rookies to reach these numbers through their first 10 career games and joins Kareem Hunt (2017) and Ezekiel Elliott (2016) as the only rookies to produce the stat-line since the 2013 season.



*Johnson did not plav in Weeks 12 -17

A DEBUT FOR THE RECORD BOOKS

In Week 7 at Miami, Lions RB Kerryon Johnson recorded 100 rushing Lions rookie RB Kerryon Johnson finished his debut season with

YARDS PER RUSH LEADERS - LIONS ROOKIES (MIN. 100 ATT.)

Rk	Player	Season	G	GS	Att.	Yds.	Avg.	TDs
1	K. Johnson	2018	10	7	118	641	5.43	3
2	B. Sanders	1989	15	13	280	1,470	5.25	14
3	K. Jones	2004	15	14	241	1,133	4.70	5
4	G. James	1986	16	15	159	688	4.33	3
5	L. Gaines	1976	14	7	155	659	4.25	4



FOUNTAIN OF YOUTH

Lions rookie RB Kerryon Johnson, who was only 21 years old during his rookie season, became one of four players in NFL history to average at least 5.4 yards per carry on 100 carries at that age.

21 YEAR OLDS TO AVERAGE 5.4+ YDS./CARRY ON 100+ CARRIES,

	NFL H15TURY								
Player	Tm	Season	Gms	Att.	Yds.	Avg.	TDs		
Kerryon Johnson	DET	2018	10	118	641	5.43	3		
Maurice Jones-Drew	JAX	2006	16	166	941	5.67	13		
Clinton Portis	DEN	2002	16	273	1,508	5.52	15		
Buddy Young	NYY	1947	14	116	712	6.14	3		





2018 OFFENSIVE PLAYER RECAP – MARVIN JONES JR.

MR. RELIABLE

receptions for 508 yards and five touchdowns in nine games played. 285 receptions for 4,268 yards (15.0 avg.) and 33 touchdowns.

in each of his last four seasons played, tied for the ninth-longest reception on 275-plus receptions in that span. streak in the NFL (he missed the 2014 season with an injury).

Since joining the Lions in 2016, Jones has four games with at least 100 receiving vards and two touchdowns, the third-most in the NFL in that span.

MOST GAMES OF 100+ YARDS & 2TDs, NFL LEADERS SINCE 2016

Rank	Player	Team	Games
lt	Antonio Brown	PIT	5
lt	Tyreek Hill	KC	5
3	Marvin Jones Jr.	DET	4
4t	Davante Adams	GB	3
4t	Brandin Cooks	NO/NE/LAR	3
4t	Amari Cooper	OAK/DAL	3
4t	Zach Ertz	PHI	3
4t	Mike Evans	TB	3



MARVIN'S ROOM

Lions WR Marvin Jones. Jr. finished his 2018 season with 35 Since entering the NFL in 2012, Lions WR Marvin Jones Jr. has totaled

Jones has produced at least 500 receiving yards and four touchdowns He is one of only seven players to average at least 15.0 vards per

PLAYERS TO AVERAGE 15.0 YDS./REC. ON 275+ REC., SINCE 2012

Player	Team	Rec.	Yds.	Avg.	TDs
Marvin Jones Jr.	CIN/DET	285	4,268	15.0	33
Mike Evans	TB	395	6,103	15.5	40
Rob Gronkowski	NE	389	5,988	15.4	52
T.Y. Hilton	IND	507	8,097	16.0	40
DeSean Jackson	PHI/WAS/TB	360	6,176	17.2	32
Calvin Johnson	DET	365	5,747	15.8	34
Julio Jones	ATL	644	9,772	15.2	43



Jones produced 50-or-more receiving yards in 11 consecutive games over portions of the 2017-18 NFL seasons, a streak that ranks as the fourth-longest in franchise history.

MOST CONS. GAMES WITH 50+ REC. YDS., LIONS HISTORY

Rank	Player	From	То	Count
1	Herman Moore	Oct. 22, 1995	Oct. 13, 1996	17
2	Herman Moore	Nov. 17, 1996	Nov. 2, 1997	15
3	Calvin Johnson	Oct. 12, 2008	Sept. 20, 2009	14
4	Marvin Jones Jr.	Nov. 19, 2017	Sept. 30, 2018	11
5t	Calvin Johnson	Sept. 20, 2015	Nov. 26, 2015	10
5t	Herman Moore	Nov. 24, 1994	Oct. 8, 1995	10
5t	Gail Cogdill	Oct. 15, 1961	Dec. 17, 1961	10





2018 OFFENSIVE PLAYER RECAP – ZACH ZENNER/BRANDON POWELL/TAYLOR DECKER

OPERATING ON THE DEFENSE

and put together a strong season down the stretch.

From Weeks 14-17, Zenner was one of five running backs in the NFL to Powell caught six passes for 103 yards (17.2 avg.) with a long of 41 rush for at least three touchdowns and average at least 4.5 yards per yards, all marking career highs. His 84 receiving yards in the first half carry (50 carry minimum).

RBs WITH 3 TDs & 4.5 AVG (MIN. 50 ATT.). NFL WEEKS 14-17

Player	Team	Att	Yds.	Avg.	TDs
Zach Zenner	DET	51	237	4.65	3
Saquon Barkley	NYG	66	353	5.35	3
Chris Carson	SEA	90	447	4.97	5
Derrick Henry	TEN	87	585	6.72	7
Joe Mixon	CIN	83	413	4.98	3



In Week 17 at Green Bay, Zenner logged a career-high 93 rushing vards. This marked the most rushing vards a Lions player has had against the Packers since Joique Bell rushed for 94 yards on Nov. 28, 2013. Zenner's 93 rushing yards also marked the most rushing yards a Lions player has had at Green Bay since Kevin Jones rushed for 156 yards at Green Bay on Dec. 12, 2004.

90-YARD RUSHING DAYS AT GREEN BAY BY A LION. SINCE 2000

Player	Season	Week	Att.	Yds.	Avg.	TDs
Zach Zenner	2018	17	21	93	4.43	1
Kevin Smith	2008	17	28	92	3.29	1
Kevin Jones	2004	14	33	156	4.73	1
James Stewart	2002	10	15	122	8.13	0

Zenner finished his 2018 season with a career-high 4.8 rushing average and was on pace to finish with career-highs in attempts, vards and touchdowns if he played the entire slate.

ENDING ON A HIGH NOTE

Lions RB Zach Zenner returned from injury to join the Lions in Week 10 Lions undrafted rookie WR Brandon Powell completed his 2018 season with a strong effort at Green Bay in Week 17.

> were the most an undrafted player has produced in the first half of a dame for the team.

> He joined Larry Foster as the only undrafted rookies to produce a 100yard game for the Lions since the common draft era (1966). Foster produced 106 yards on Nov. 30, 2000.

> Powell joined Bills WR Robert Foster as the only undrafted rookies to produce a 100-yard game in 2018.

ROOKIES WITH A 100-YARD GAME SINCE 1990. LIONS HISTORY

Player	Season	Орр.	Rec.	Yds.	Avg.	TDs
Brandon Powell	2018	@GB	6	103	17.2	0
Ryan Broyles	2012	HOU	6	126	21.0	0
Jahvid Best	2010	PHI	9	154	17.1	1
Calvin Johnson	2007	asd	5	102	20.4	0
Roy Williams	2004	MIN	7	104	14.9	2
Roy Williams	2004	PHI	9	135	15.0	2
Larry Foster	2000	aMIN	8	106	13.3	1

BIG MAN TOUCHDOWN

In Week 13 vs. the Los Angeles Rams, Lions T Taylor Decker caught an ll-yard touchdown in the third quarter. This marked the first touchdown of Decker's football career, which dates back to 1st grade.

He became the second-ever Lions offensive lineman, and first since Scott Conover in 1994, to record a touchdown reception. His 11 receiving yards topped Matt Murphy's eight in 2002 for the most single-game receiving vards by an offensive lineman in Lions history. The reception was also the longest in the NFL by an offensive lineman since the 2016 season.







2018 DEFENSIVE TEAM RECAP

SACK ATTACK

season, 28.0 came from players new to the roster in 2018, good for franchise history that the Lions had multiple linebackers produce at 65.1 percent of the production.

Fourteen Lions players recorded at least one full sack last season, matching the most since 16 different Lions players had full sacks in the 1990 season. Fourteen different Lions also had full sacks in the 2015, 1999 and 1993 seasons.

LIONS SACK LEADERS				
Player	Tackles	Sacks		
Romeo Okwara	39	7.5		
Devon Kennard	46	7.0		
Jarrad Davis	100	6.0		
Ezekiel Ansah	11	4.0		
Eli Harold	9	4.0		
Damon Harrison Sr.	50	3.5		
Da'Shawn Hand	27	3.0		
Ricky Jean Francois	30	2.0		
Glover Quin	74	1.0		
Christian Jones	69	1.0		
Nevin Lawson	53	1.0		
A'Shawn Robinson	49	1.0		
Tavon Wilson	32	1.0		
Kerry Hyder Jr.	6	1.0		
Totals	595	43.0		



Lions linebackers combined for 17.0 sacks. This marks the most sacks Lions linebackers have combined for since they produced 21.0 sacks in the 1993 season.

SACKS BY LIONS LBs				
Player	Tackles	Sacks		
Devon Kennard	46	7.0		
Jarrad Davis	100	5.0		
Eli Harold	9	4.0		
Christian Jones	69	1.0		
Totals	224	17.0		

LINEBACKING WRECKING MACHINE

The Lions finished the 2018 season with 43.0 sacks, their most since Lions LBs Devon Kennard (7.0) and Jarrad Davis (6.0) each produced producing 44.0 sacks in the 2010 season. Of their 43.0 sacks last career highs in sacks last season. This marks the first time in least 6.0 sacks in the same season.

SACK IT UP

Lions LB Devon Kennard and DE Romeo Okwara became the first LB/ DL duo to each produce 7.0-plus sacks for the Lions since the 1995 season, when LB Antonio London, DT Henry Thomas and DE Tracy Scroggins each did so.

The Lions had five different players produce at least 4.0 sacks last season, joining Arizona and New Orleans as the only teams to have that production. The last time the Lions had at least five players produce at least 4.0 sacks in a single season was in 2010.

The Lions received sacks from three different defensive backs in 2018 (CB Nevin Lawson, S Glover Ouin, S Tavon Wilson) for the first time since 2016. Prior to 2016, the last time three different DBs produced sacks for the Lions was in the 2003 season.

The Lions produced 43.0 sacks on 539 drop-backs, good for a 7.9 sacks per pass play percentage. That ranked as the fourth-best percentage in the NFL in 2018.





2018 DEFENSIVE TEAM RECAP

NOWHERE TO RUN

only 1,761 rushing vards on the year. This marks their best ranking in marked the team's first shutout since doing so at Tampa Bay on Sept. run defense since the Lions led the NFL with only 1,109 rushing yards 29, 1996. The last time the Lions had shut out the Packers in Green allowed in 2014.

opponents under 65 rushing vards in five games, tied for the NFL- shut out the Packers and first time since doing so on Oct, 28, 1973. high. The team only allowed 3.76 yards per rush, the second-lowest in The game tied for the third-worst home shutout in Packers history the NFC in that span and only allowed 925 rushing yards, the fourth- and worst since the Patriots beat them 35-0 in Green Bay on Nov. fewest in the NFC in that span.

In Weeks 8-17, the Lions only surrendered 20 rushes of 10-plus yards on 246 attempts. They only allowed 10-yard rushes on 8.1 percent of attempts faced, tied for the best in the NFL in that span.

For the full duration of the 2018 season, the Lions finished with the fourth-lowest percentage of runs allowed exceeding 10 yards.

	10+ YARD RUSH % ALLOWED, 2018 NFL SEASON					
Rank	Team	Attempts	10+	10+%		
1	Houston	385	31	8.1		
2	Chicago	339	28	8.3		
3	New Orleans	356	30	8.4		
4	Detroit	403	38	9.4		
5	Dallas	400	39	9.8		



The Lions defense faced 942 offensive plays, with 403 of those plays being runs, good for 42.8 percent of the total.

On those 403 runs faced, the Lions only allowed 164 rushes of four-ormore vards, the fifth-best percentage in the NFL.

OPPONENT 4+ YARD RUSHING PLAY %, 2018 NFL LEADERS						
Rank	Team	Att.	4+ Yd. Rushes	<u>4+ Yd. Rush %</u>	4	
1	Baltimore	354	142	40.1	5	
2t	Dallas	400	161	40.3		
2t	Houston	385	155	40.3		
4	Jacksonville	434	176	40.6		
5	Detroit	403	164	40.7		

FINISHING STRONG

The Lions finished 10th in the NFL in run defense last season, allowing In Week 17 at Green Bay, the Lions shut out the Packers 31-0. This Bay was on Sept. 20, 1970 and the only other time they've shut out the Packers in Green Bay was during their 1934 debut season. The final Since acquiring DT Damon Harrison Sr. in Week 8, the Lions held game of the 2018 season became the fifth time the Lions have ever 19.2006.



FLIPPING THE FIELD

On the first play from scrimmage against the Jets in Week 1, Lions S Quandre Diggs intercepted a pass and returned it 37 yards for a touchdown.

In Week 14 at Arizona, Lions CB Darius Slay raced back an interception 67 vards for a touchdown.

The Lions finished fourth in the NFL with an average of 21.1 return yards per interception.

AVERAGE YARUS PER INT RETURN, 2018 NFL LEADERS						
Rank	Team	INTs	INT Yds.	Yds./INT Return		
1	San Francisco	2	55	27.5		
3	New York Jets	13	318	24.5		
3	New Orleans	12	259	21.6		
4	Detroit	7	148	21.1		
5	LA Chargers	13	247	19.0		





2018 DEFENSIVE PLAYER RECAP – DARIUS SLAY

BIG PLAY SLAY

Lions CB Darius Slay has produced 91 pass defenses since entering the NFL in 2013, the most pass defenses by a player over the last six seasons.

MOST PDs SINCE 2013					
Rank	Player	Team(s)	PDs		
1	Darius Slay	DET	91		
2	Robert Alford	ATL	85		
3	Brent Grimes	MIA/TB	84		
4	Johnathan Joseph	HOU	80		
5	Janoris Jenkins	LAR/NYG	76		
6	Stephon Gilmore	BUF/NE	75		

Since entering the NFL in 2013, Slay is the only player with 275-ormore tackles, 1.0-or-more sacks, 15-or-more interceptions and 90-ormore pass defenses.

Slay has totaled 11 interceptions the past two seasons, tied for the most by a cornerback in that span. He ranks sixth in franchise history for interceptions by a cornerback with 17, and his 91 pass defenses Lions CB Darius Slay is the first Lions cornerback to record at least are a franchise record

INTERCEPTION LEADERS AMONG LIONS CBs. ALL-TIME

Rank	Player	Seasons	Games	INTs
1	Lem Barney	1967-77	140	56
2	Jack Christiansen	1951-58	89	46
3t	Bruce McNorton	1982-90	116	20
3t	Bobby Watkins	1982-88	83	20
5	Dre' Bly	2003-06	55	19
6	Darius Slay	2013-present	89	17
7	Ray Crockett	1989-93	79	16

MOST PDs. LIONS HISTORY

Rank	Player	Seasons	Games	PDs
1	Darius Slay	2013-present	89	91
2	Bryant Westbrook	1997-2001	64	69
3	Dre' Bly	2003-06	55	65
4	Robert Porcher	1992-2003	187	48
5	Chris Houston	2010-13	55	45

Since becoming a full-time starter in the 2014 season, Slay has recorded 17 interceptions, tied for the second-most by a cornerback during that span.

He is the only player in the NFL to have at least 13 pass defenses in each of the last five seasons.

Slay has 91 pass defenses in 89 games played. Of all active players to have appeared in 85 career games, Slay is one of two players (Joe Haden) to average at least one pass defense per game.

TOP OF HIS GAME



two interceptions in five-straight seasons since Bruce McNorton did so over the 1983-87 seasons.

Slay tied for third in the NFL with 17 pass defenses in the 2018 season.

2018 NFL LEADERS, PASS DEFENSES						
Rank	Player	Team	Pos.	PDs	INTs	
1	Kyle Fuller	CHI	CB	21	7	
2	Stephon Gilmore	NE	CB	20	2	
3t	Darius Slay	DET	CB	17	3	
3t	Kareem Jackson	HOU	S	17	0	

Since entering the NFL in 2013, Slay has 12 games with three-or-more pass defenses, the most in the NFL in that span.

MOST GAMES WITH 3+ PDs SINCE 2013						
Rank	Player	Team	Position	Count		
1	Darius Slay	DET	CB	12		
2	Ronald Darby	BUF/PHI	CB	9		
3t	Brent Grimes	MIA/TB	CB	8		
3t	Leodis McKelvin	BUF/PHI	CB	8		

Slay had 107 interception return yards on three picks in 2018, tying for the NFL-lead by a CB.

MOST INT RETURN YARDS BY NFL CBs, 2018 SEASON						
Rk	Player	Tm	INTs	Yds.	Lg.	TDs
lt	Darius Slay	DET	3	107	67t	1
lt	Marcus Peters	LAR	3	107	50	1
3	Malcolm Butler	TEN	3	90	56	1
4	Trevor Williams	LAC	1	86	86	0
5	Josh Norman	WAS	3	79	79	0





2018 DEFENSIVE PLAYER RECAP – JARRAD DAVIS

EARNING A J.D. IN FOOTBALL

Lions LB **Jarrad Davis** improved in nearly every category from his rookie season, totaling 100 tackles (73 solo), 6.0 sacks, 10 tackles for loss, 10 quarterback hits and five pass defenses in 2018.

Davis was one of two players to produce 100-plus tackles and 6.0-plus sacks in the NFL in 2018 and is the only player in Lions history to do so.

PLAYERS WITH 100+ TACKLES & 6.0+ SACKS, 2018 SEASON

<u>Player</u>	Position	Team
Jarrad Davis	LB	DET
Darius Leonard	LB	IND

Davis had five games last season with at least six tackles and 1.0 sack, the most by any NFC player. This mark also ranks as the single-season high in franchise history.

MOST GAMES WITH 6+ TACKLES & 1.0 SACK, 2018 SEASON


Rank	Player	Pos.	Team	Count
1	Darius Leonard	LB	IND	6
2t	Jarrad Davis	LB	DET	5
2t	T.J. Watt	LB	PIT	5
4t	Calais Campbell	DL	JAX	4
4t	Wesley Woodyard	LB	TEN	4

MOST GAMES WITH 6+ TACKLES & 1.0 SACK, LIONS HISTORY

Rank	Player	Pos.	Season	Count	1
1	Jarrad Davis	LB	2018	5	2
2t	Chris Claiborne	LB	2005	4	3
2t	James Hall	DE	2005	4	4
4t	Ezekiel Ansah	DE	2017	3	5
4t	Boss Bailey	LB	2007	3	
4t	Dewayne Ŵhite	DE	2008	3	D



LEADER OF THE DEFENSE



Through his first two seasons, Lions LB **Jarrad Davis** has totaled a combined 196 total tackles, the fifth-most tackles a Lions player has totaled in his first two seasons.

MOST TACKLES IN FIRST 2 SEASONS, LIONS HISTORY

Rk	Player	From	To	Games	Tackles
1	Chris Spielman	1988	1989	32	278
2	Ernie Sims	2006	2007	32	257
3	Bennie Blades	1988	1989	31	202
4	Dennis Gibson	1987	1988	28	198
5	Jarrad Davis	2017	2018	30	196

Davis is the only player in Lions history to accumulate 195-or-more tackles and 8.0-or-more sacks in his first two seasons in the League.

Among linebackers in their first two seasons, Davis is the sixth in NFL history to produce 195-or-more tackles and 8.0-or-more sacks in their first two seasons in the NFL.

LBs WITH 195+ TACKLES & 8.0+ SACKS IN 1ST 2 SEASONS, NFL HISTORY

Player	Tm	From	To	Solo	Asst.	Comb.	Sacks
Jarrad Davis	DET	2017	2018	138	58	196	8.0
Lavonte David	TB	2012	2013	218	66	284	9.0
Brian Urlacher*	CHI	2000	2001	190	51	241	14.0
Andre Collins	WAS	1990	1991	145	99	244	9.0
Junior Seau*	SD	1990	1991	172	42	214	8.0
Duane Bickett	CLE	1985	1986	191	94	285	11.0

* = Pro Football Hall of Famer





2018 DEFENSIVE PLAYER RECAP – DAMON HARRISON SR.

A DREADED PERFORMER

81 total tackles in the 2018 season.

MOST TACKLES BY NFL DTs. 2018 SEASON

Player	Team	Solo	Asst.	Total
Damon Harrison Sr.	NYG-DET	52	29	81
DeForest Buckner	SF	44	23	67
Jurrell Casey	TEN	36	26	62
Jonathan Allen	WAS	35	26	61 3
	Damon Harrison Sr. DeForest Buckner Jurrell Casey	Damon Harrison Sr. NYG-DET DeForest Buckner SF Jurrell Casey TEN	Damon Harrison Sr.NYG-DET52DeForest BucknerSF44Jurrell CaseyTEN36	Damon Harrison Sr.NYG-DET5229DeForest BucknerSF4423Jurrell CaseyTEN3626

Harrison Sr. was one of four players, and the only defensive tackle, to accumulate at least 80 tackles, eight tackles for loss, 3.0 sacks and Since the 2012 season, Harrison Sr. is the only DT to have three two forced fumbles last season. His nine tackles for loss. 3.5 sacks seasons with 75-or-more tackles. and two forced fumbles were career-highs.

PLAYERS WITH 80+ TACKLES, 9+ TFLs, 3.0+ SACKS, 2+ FF, 2018 SEASON

<u>Player</u>	Position	Team
Damon Harrison Sr.	DT	NYG-DET
Jamal Adams	S	NYJ
Demario Davis	LB	NO
Darius Leonard	LB	IND



Harrison Sr. was also an elite run-stuffer in 2018, producing 8.5 stuffs to rank third in the NFL among defensive tackles.

MOST RUN STUFFS BY DTs, 2018 SEASON						
Rank	Player	Team	Stuffs	3		
lt	Aaron Donald	LAR	9.0	L		
lt	Kawann Short	CAR	9.0	5		
3	Damon Harrison Sr.	NYG-DET	8.5			

In his Lions debut in Week 8 vs. Seattle, Harrison Sr. became the first DT in franchise history to finish a game with seven solo tackles, 1.0 sack and two tackles for loss.

NUMBERS NEVER LIE

Lions DT Damon Harrison Sr. led all NFL DTs with 52 solo tackles and Lions DT Damon Harrison Sr. became the first defensive lineman since 1930 to appear in 17 games in a season and only the eighth player to do so since 1931.

> Since tackles for loss began being tracked in 1994, Harrison Sr. became the first defensive tackle to ever post a season with at least 80 tackles, nine tackles for loss, 3.0 sacks and two forced fumbles.

> In 2018, Harrison led all defensive linemen by producing four games with at least seven tackles and six games with at least six tackles.



MOST TACKLES BY A DT. NFL SINCE 2012

Rk	Player	Team	Gms	Solo	Asst.	Comb.
1	Damon Harrison Sr.	NYJ/NYG/DET	102	263	173	436
2	Linval Joseph	NYG/MIN	106	250	174	424
3	Jurrell Casey	TEN	109	260	137	397
4	Ndamukong Suh	DET/MIA/LAR	112	249	127	376
5	Sheldon Richardson	NYJ/SEA/MIN	89	195	140	335

MOST STUFFS BY A DT. NEL SINCE 2012

Rk	Player	Team	Stuffs			
1	Aaron Donald	LAR	49.5			
2	Ndamukong Suh	DET/MIA/LAR	47.0			
3	Kawann Short	CAR	37.0			
4	Damon Harrison Sr.	NYJ/NYG/DET	36.0			
5	Jurrell Casey	TEN	34.5			





2018 DEFENSIVE PLAYER RECAP – ROMEO OKWARA/QUANDRE DIGGS

WELCOME TO THE SQUAD



Lions DE Romeo Okwara was acquired via waivers from the New York Giants on Sept. 4, 2018. After being inactive in Week 1, Okwara went on to appear in 15 games with 14 starts and posted a team-leading and career-high 7.5 sacks.

His 7.5 sacks tie for the fourth-most a player has ever had in his first of at least 200 tackles, 20 pass defenses, six interceptions, three season in Detroit and the most by a player the Lions have acquired forced fumbles. 1.0 sack and one pick-six. via waivers.

MOST SACKS BY A PLAYER IN HIS FIRST SEASON WITH THE LIONS

Rank	Player	Pos.	Acq.	Season	Sacks
1	Henry Thomas	DT	FA	1995	10.5
2	Ndamukong Suh	DT	Draft	2010	10.0
3	Ezekiel Ansah	DE	Draft	2013	8.0
4t	Romeo Okwara	DE	Waivers	2018	7.5
4t	Tracy Scroggins	LB	Draft	1992	7.5

Okwara's 7.5 sacks were the sixth-most by any player in the NFL who was new to their team in 2018.

MOST SACKS BY A PLAYER NEW TO THEIR TEAM IN 2018

Rk	Player	Pos.	Old	Acq.	New	Sks
lt	Jason Pierre-Paul	DE	NYG	Trade	TB	12.5
lt	Khalil Mack	LB	OAK	Trade	CHI	12.5
3	Bradley Chubb	OLB	N.C. State	Draft	DEN	12.0
4t	Michael Bennett	DE	SEA	Trade	PHI	9.0
4t	Denico Autry	DE	OAK	UFA	IND	9.0
6	Romeo Okwara	DE	NYG	Waivers	DET	7.5

OUANDRE CAN DO IT ALL

Lions DB Quandre Diggs put together the most complete season of his career in 2018. Diggs recorded interceptions on the very first and very last defensive plays of the season for Detroit. He raced back his first interception of the season 37 vards for a touchdown and his last interception of the year clinched the team's first defensive shutout since the 1996 season.

Diggs was the only DB in the NFL to finish the 2018 season with at least 75 tackles, three interceptions, three tackles for loss and one pick-six.

Since the 2017 season, he is one of two defensive backs in the NFL to total at least 130 tackles, eight tackles for loss, six interceptions and one pick-six.

His 12 career tackles for loss are tied for the second-most by a DB in franchise history (TFLs became an official statistic in 1994).

	MOST TFLs BY A DB, LIONS HISTORY						
	Rank	Player	Pos.	Games	TFLs		
	1	Louis Delmas	S	65	20		
	2t	Quandre Diggs	DB	60	12		
	2t	Tavon Wilson	S	40	12		
	3	Glover Quin	S	96	11		
Ĺ	5	James Ihedigbo	S	28	9		

Diggs is one of five players in Lions history to produce career totals







2018 DEFENSIVE PLAYER RECAP – DEVON KENNARD

MAKING HIS PRESENCE KNOWN

Lions LB Devon Kennard signed to the team as an unrestricted free agent prior to the 2018 season, and he made his impact known right out of the gate.

Kennard produced a career-high 7.0 sacks in 2018, which was the most by a Lions linebacker since Michael Cofer had 10.0 in 1990.

MOST SACKS BY A LINEBACKER, LIONS HISTORY					
Rank	Player	Season	Sacks		
1	Michael Cofer	1988	12.0		
2	Michael Cofer	1990	10.0		
3	Michael Cofer	1989	9.0		
4	Michael Cofer	1987	8.5		
5t	Michael Cofer	1986	7.5		
5t	Jimmy Williams	1985	7.5		
7t	Devon Kennard	2018	7.0		
7t	Michael Cofer	1984	7.0		
7t	Antonio London	1995	7.0		
7t	Broderick Thomas	1994	7.0		



Kennard's 67.0 sack vards led the team, was the most a Lions 5.0 sacks through Week 5. This marked the most sacks a Lions linebacker has ever produced in a single season and was eighth in linebacker has ever registered through the first five games of the NFL in 2018

NIUSI SACK TARUS DI A LINEDACKER, EUIO NFL LEADERS						
Player	Tm	Sacks	Sack Yards	Yds./Sack		
Ryan Kerrigan	WAS	13.0	96.5	7.42		
Von Miller	DEN	14.5	88.0	6.1		
T.J. Watt	PIT	13.0	87.0	6.7		
Bradley Chubb	DEN	12.0	83.0	6.9		
Khalil Mack	CHI	12.5	78.0	6.24		
Dee Ford	KC	13.0	71.5	5.5		
Kyler Fackrell	GB	10.5	69.5	6.6		
Devon Kennard	DET	7.0	67.0	9.6		
Jordan Jenkins	NYJ	7.0	64.5	9.2		
Za'Darius Smith	BAL	8.5	61.0	7.2		
	Player Ryan Kerrigan Von Miller T.J. Watt Bradley Chubb Khalil Mack Dee Ford Kyler Fackrell Devon Kennard Jordan Jenkins	PlayerTmRyan KerriganWASVon MillerDENT.J. WattPITBradley ChubbDENKhalil MackCHIDee FordKCKyler FackrellGBDevon KennardDETJordan JenkinsNYJ	Player Tm Sacks Ryan Kerrigan WAS 13.0 Von Miller DEN 14.5 T.J. Watt PIT 13.0 Bradley Chubb DEN 12.0 Khalil Mack CHI 12.5 Dee Ford KC 13.0 Kyler Fackrell GB 10.5 Devon Kennard DET 7.0	Player Tm Sacks Sack Yards Ryan Kerrigan WAS 13.0 96.5 Von Miller DEN 14.5 88.0 T.J. Watt PIT 13.0 87.0 Bradley Chubb DEN 12.0 83.0 Khalil Mack CHI 12.5 78.0 Dee Ford KC 13.0 71.5 Kyler Fackrell GB 10.5 69.5 Devon Kennard DET 7.0 67.0 Jordan Jenkins NYJ 7.0 64.5		

MOST SACK VADIS BY A LINEBACKED 2019 NELLEADEDS



Lions LB Devon Kennard was one of eight linebackers last season to produce at least 45 tackles, 7.0 sacks and nine tackles for loss. Kennard is also the first linebacker in franchise history to produce such a season.

I BS WITH 45+ TACKLES 7 O+ SACKS & 9+ TELS 2018 SEASON

Player	Team	Tackles	Sacks	TFLs
Devon Kennard	DET	46	7.0	9
Bradley Chubb	DEN	60	12.0	14
Dee Ford	KC	55	13.0	13
Darius Leonard	IND	163	7.0	12
Khalil Mack	CHI	47	12.5	10
Von Miller	DEN	48	14.5	14
Za'Darius Smith	BAL	45	8.5	10
T.J. Watt	PIT	68	13.0	12

Kennard recorded sacks in four of his first five games and produced a season and the second-highest total ever by a Lions defender through five games.

Kennard's 7.0 sacks were the third-most by a linebacker who was new to their team in 2018 and the most by a linebacker acquired via free agency.

MOST SACKS BY A LB NEW TO THEIR TEAM IN 2018

Rk	Player	Pos.	Old	Acq.	New	Sks
1	Khalil Mack	LB	OAK	Trade	CHI	12.5
2	Bradley Chubb	OLB	N.C. State	Draft	DEN	12.0
3t	Devon Kennard	LB	NYG	UFA	DET	7.0
3t	Darius Leonard	LB	S.C. State	Draft	IND	7.0





JOINING ELITE COMPANY

2018 SPECIAL TEAMS RECAP

PINNING THEM DEEP


Detroit forced the opponent's average drive to start at the 23.8 yard- 2018, with the opposition only converting 19-of-28 field goals for a line, the best mark in the NFL. Thirty-seven of those kickoffs resulted 67.9 field goal percentage last season. Opponents were also 35-of-39 in touchbacks, and the Lions forced opponents to start their drive on extra point attempts for an 89.7 percent rate, tied for the fourthinside of the 20-yard-line on 15 occasions, the best mark in the lowest in the NFL. League.

LOWEST AVERAGE DRIVE START ON KICKOFFS. 2018 NFL LEADERS Ra

Rank	Team	Kickoffs	TB	I20	Avg. Start	1
1	Detroit	79	37	15	23.8	2
2	Houston	92	58	10	23.9	3
Зt	Denver	73	42	11	24.3	4
Зt	Arizona	56	28	5	24.3	5
5	Jacksonville	64	41	6	24.4	

MOST INSIDE-20 DRIVE STARTS ON KICKOFFS. 2018 NFL LEADERS

Rank	Team	Kickoffs	TB	I20	Avg. Start
1	Detroit	79	37	15	23.8
2	Kansas City	111	72	14	24.6
3	Los Angeles Chargers	88	27	12	24.8
4t	Denver	73	42	11	24.3
4t	New Orleans	103	64	11	24.5
4t	Oakland	71	29	11	25.3
4t	Seattle	83	42	11	26.4




IT'S GOOD TO BE NO GOOD

The Lions were the best team on kickoffs in 2018. On 79 kickoffs, The Lions had the lowest opponent field goal percentage allowed in

OPPONENT FTELD GOAL PERCENTAGE 2018 NELLEADERS

ank	Team	FGM	FGA	FG %
	Detroit	19	28	67.9
	New Orleans	17	23	73.9
	Green Bay	23	31	74.2
	Miami	24	32	75.0
	Los Angeles Chargers	23	30	76.7



OPPONENT EXTRA POINT PERCENTAGE, 2018 NFL LEADERS

Rank	Team	XPM	XPA	XP %
1	New Orleans	32	37	86.5
2	Philadelphia	28	32	87.5
3	Washington	34	38	89.5
4t	Detroit	35	39	89.7
4t	Denver	35	39	89.7



2018 SPECIAL TEAMS PLAYER RECAP – MATT PRATER

THE OTHER MATTY P



Lions K **Matt Prater** connected on 28-of-32 field goals and 30-of-30 extra points to produce 114 points in the 2018 season. Of kickers who attempted at least 30 extra points last season, he was the only NFC kicker to not miss a single point after attempt.

From Weeks 5-15, Prater had connected on 28-consecutive kicks, making 15-straight field goals and 13-straight extra points in that span.

Prater ranks fourth in the NFL in points scored since 2008.

NFL POINTS LEADERS, SINCE THE 2008 SEASON

Rank	Player	ĠP	FGM	XPM	Total Points
1	Stephen Gostkowski	168	326	525	1,503
2	Mason Crosby	176	276	500	1,328
3	Matt Bryant	157	282	407	1,253
4	Matt Prater	167	273	417	1,236
5	Adam Vinatieri	164	271	398	1,211

MOST 100 POINT SEASONS, NFL SINCE 2008

Rank	Player	Team	Count
lt	Mason Crosby	GB	10
lt	Stephen Gostkowski	NE	10
3	Adam Vinatieri	IND	9
4t	Matt Prater	DEN/DET	8
4t	Matt Bryant	TB/ATL	8
4t	Robbie Gould	CHI/SF	8

Prater ranks fifth in Lions history with 554 points scored.

THROWING DIMES

Lions K **Matt Prater** became the first Lions kicker in the modern era (since 1966) to throw a touchdown pass when he tossed an eightyard score to TE Levine Toilolo in Week 17.

Prater also became just the ninth kicker since 1966 to throw a touchdown pass.

KICKERS TO THROW A TD PASS, NFL MODERN ERA (SINCE 1966)

Player	Tm	Season	Орр.	Length	QB Rating
Matt Prater	DET	2018	aGB	8 yds.	139.6
Chris Boswell	PIT	2018	a DEN	2 yds.	118.8
David Akers	SF	2012	astl	14 yds.	158.3
Josh Brown	STL	2009	adet	36 yds.	158.3
Ryan Longwell	MIN	2006	CAR	16 yds.	158.3
Adam Vinatieri	NE	2004	astl	4 yds.	122.9
Roger Ruzek	PHI	1989	ARI	22 yds.	158.3
Russell Erxleben	NO	1983	ATL	39 yds.	158.3
Mike Wood	BAL	1982	aMIA	5 yds.	127.1



Prater finished 8-of-8 on field goals within 20-29 yards, 12-12 on field goals within 30-39 yards, 5-of-7 on field goals within 40-49 yards and 3-of-5 on field goals from 50-or-more yards in 2018.

Prater ranks second in NFL history with a conversion percentage of 75.4 on kicks of 50-or-more yards and ranks third with 46 field goals converted from at least 50 yards out.

POINTS SCORED, LIONS HISTORY				50+ YARD FIELD GOAL %, NFL HISTORY					
Rank	Player	Pos.	Games	Points	Rank	Player	Made	Att.	Percent
1	Jason Hanson	Κ	327	2,150	1	Robbie Gould	29	37	78.4
2	Eddie Murray	Κ	174	1,113	2	Matt Prater	46	61	75.4
3	Barry Sanders	RB	153	654	3	Jeff Wilkins	26	36	72.2
4	Errol Mann	Κ	98	636	4	Stephen Gostkowski	25	35	71.4
5	Matt Prater	K	74	554	5	Rob Bironas	24	34	70.6





2018 SPECIAL TEAMS PLAYER RECAP – SAM MARTIN/DON MUHLBACH

PUTTING SOME AIR UNDER IT

and totaled 2,898 net yards (39.2 net avg.) in 2018. He also pinned League to each complete an NFL pass. 32 punts inside of the 20-yard line, which was a personal best and among the league leaders.

MOST PUNTS INSIDE THE 20-YARD LINE, 2018 NFL LEADERS

Rank	Player	Team	Punts	In20	In20 % Avg.
1	Tress Way	WAS	79	41	.52
2	Brett Kern	TEN	74	39	.53
3	Logan Cooke	JAX	86	37	.43
4	Trevor Daniel	HOU	74	36	.49
5	Matt Haack	MIA	87	35	.40
6t	Sam Martin	DET	74	32	.43
6t	Britton Colquitt	CLE	83	32	.39
6t	Andy Lee	ARI	94	32	.34

SINGLE-SEASON PUNTS INSIDE THE 20-YARD LINE. LIONS HISTORY

Rank	Player	Season	Punts	In20	In20 %
1	Nick Harris	2005	84	34	.40
2	John Jett	2000	93	33	.35
3t	Sam Martin	2018	74	32	.43
3t	Nick Harris	2004	92	32	.35

Martin is the franchise leader in gross punting average and net average while ranking third with 144 punts inside of the 20-vard line.

BEST GROSS PUNTING AVERAGE, LIONS HISTORY

Rank	Player	Games	Punts	Gross Yards	Gross Avg.
1	Sam Martin	90	397	18,315	46.1
2	Nick Harris	136	694	29,857	43.0
3	Jim Arnold	114	536	22,893	42.7

BEST NET PUNTING AVERAGE. LIONS HISTORY

Rank	Player	Games	Punts	Net Yards	Net Avg.
1	Sam Martin	90	397	16,213	40.7
2	Nick Harris	136	694	25,278	36.3
3	Jim Arnold	114	536	19,300	35.8



AN ARM & A FOOT

Lions P Sam Martin punted 74 times for 3,310 yards (44.7 avg.) Lions P Sam Martin and K Matt Prater are the only P/K combo in the

Martin is 2-of-2 passing for 27 yards and a 118.7 rating in his career. Prater is 1-of-2 passing for 8 yards, one touchdown, and a 100.0 career rating.



LONG TIME FOR THE LONG SNAPPER

Lions LS Don Muhlbach completed his 15th season with the Lions in 2018 and enters his 16th season with the club in 2019. He joined the Lions in 2004, and joins Cardinals WR Larry Fitzgerald and Giants QB Eli Manning as the longest tenured NFC players.







2019 DETROIT LIONS ALPHA ROSTER

Updated August 25, 2019 No. Name	Pos	Ht	Wt	Age	DOB	Exp	Çollege	Hometown	How Aca
76 Aboushi, Oday	ģĽ	6-5				Ĩ.	College Virginia Connecticut San Diego ranklin North Carplina State lexas lech Galifornia Georgia San Diego State Wisconsin Virginia Clemson North Carplina San Jose State Jennessee Joregon Southern Connecticut State Washington State Lowas Towa State Lexas Towa Wisconsin Old Dominion San Jose State Arkansas Southeast Missouri Did Dominion	Brooklyn, N.Y. College Park, Ga	How Acq UFA-Ari '19 FA-19 D-5-17 FA-19 FA-19 FA-19 FA-19
39 Agnew, Jamal	ĞΒ		ĮÄÖ	갡	4/3/95	3	San Diego	San Diego, Calif.	0-5,17
41 Alston, Johnathan	ĊΒ	6-1,	206	됊	10/17/94	ţ,	North Çarplina State	Bunn, N.C.	EA:19
26 Anderson, C.J.	RB	5-11	225	33 28	2/10/91	11	Texas Tech California	Richmond, Calif.	UFA-LAR '19
99 Atkins, John 46 Bawden Nick	DT FB	6-3	320 245	26	12/21/92 6/22/96	ļ	Georgia San Diego State	Thomson, Ga. Los Gatos, Calif	UFA-LAR '19 FA '18 D-7-18
63 Benzschawel, Beau 72 Benzscha Luke	G	6-6	300	23	9/10/95 6/13/01	R	Wisconsin	Grafton, Wis.	ŬĎFÅ 19
94 Bryant, Austin	ĎĚ	6-6	261	22	11/12/96	Ř	Çlemson	Pavo, Ga.	D-4'19
36 Chachere, Andre	CB	6-0	195 195	23	9/21/95 2/10/96	R 1	North Carolina San Jose State	Alexandria, Va. Eresno, Calif,	1718 UPFA 19 1449 UPFA 19 1448 UPFA 19 1448 UPA 19 1448 UPA 19 1448 UPA 19 1518 19 1516 FA 19 1516 FA 19 1516 FA 19 1516 FA 19 1516 FA 19 1516 FA 19 1516 FA 19 1516 FA 19 1516 FA 19 15176 FA 19 15176 FA 19 15176 FA 19 15176 FA 19 15176 FA 19 15176 FA 19 15177 FA 19 15177 FA 19 15177 FA 19 15177 FA 19 1518 FA 19 15177 FA 19 151777 FA 19 151777 FA 19 151777 FA 19 151777 FA 19 151777 FA 19 15177777 FA 19 1517777777777777777777777777777777777
27 Coleman Justin 65 Crosby Tyrell	CB	5-11 6-4	190 310	26	3/27/93 9/5/95	5	Tennessee Aregon	Brunswick, Ga. Henderson, Nev.	UFA-Sea '19 D-5 '18
86 Cunningham, Jerome	ŢĒ	Ğ-4	254 310	28	5/25/91 ///0/03	2 X	Southern Connecticut State	Waterbury, Conn.	FA'18 D-5'16
96 Daniels, Mike	рт	ğ-đ	310	ЗŅ	5/5/89	ğ	Lowa	Stratford, N.J.	EA, 19
68 Decker, Taylor	I.B	6-7	245 318	26	8/23/93	4	Qhio State	Vandalia, Qhio	B-1 16
78 Donnal, Andrew	OL DR	5-9 6-6	197 305	27	3/3/92	5 5	lexas Iowa	Angleton, Texas Monclova, Ohio	U-6 15 W-Bal 18 FA 18
58 Dooley, Garret	ĽB WR	6-2	240 215	24	1271/94 6/26/96	Î	Wisconsin Ald Dominion	Rochester, Ill. Midlothian Va	FA 18 110FA 19
8 Fales, David	ŔĔ	6-2	21Ŏ 265	28	1074/90 8/16/03	Ę	San Jose State	Salinas, Calif.	FA 19
38 Ford, Mike	ζĒ	ğ-ğ	198	24	8/4/95	ž	Southeast Missouri Old Dominion	Alton, III. Ashburn, Va. Aurora, III. Chicago, III. Woodbridge, Va.	
60 Gląsgow, Graham	C/G	6-6	310	27	8/19/92	4	Michigan	Aurora, Ill.	D-3,16
19 Golladay, Kenny 93 Hand, Da'Shawn	WR DL	6-4 6-3	214 297	23	11/3/93 11/14/95	2	Northěrn Illinois Alabama	Chicago, 111. Woodbridge, Va.	U-3'17 D-4'18
43 Harris, Will 98 Harrison Sr. Damon	Ŝ- ПТ	6-1 6-3	207 350	23	12/19/95 11/29/88	R	Michigan Northern Illinois Alabama Boston College William Penn	Suwanee, Ga. Westlake La	W Hai 18 478 19 479 19 474 19 064 18 054 19 054 19 053 16 03 16
88 Hockenson, T.J.	ΪĒ	65	谼	ŽŽ	713797	Ĕ	Towa Penn State San Diego	Chariton, Iowa	D-] 19 10 D-1 19
4 Johnson, Josh	QB	6-3	219	33	5/5/86	7	Şan Diego	Dakland, Calif.	FA'19
33 Johnson, Kerryon 92 Johnson, P.J.	DI Kr	5-11 6-3_	32D	23	6/30/97 6/14/96	B	Auburn Č Arizona	Huntsville, Ala. Sacramento, Calif.	D-7b 19
38 Johnson, Ty 17 Jones, Andy	RB WR	5-10 6-1	210 217	21 25	9/17/97 6/28/94	R	Maryland Jacksonville	Cumberland, Md. Clermont, Fla	FA 19 D-2 '18 D-7b '19 D-6b 19 FA 18 ICA 18
52 Jones, Christian 64 Jones Fred	(B)	6-3	250 304	28	2/18/91 8/25/96		Arizona Maryland Jacksonville Florida State Florida State Colifaction	Suwanee, Ga. Westlake, La. Uestlake, La. Chariton, Iowa Glassport, Pa. Jakland, Calif. Huntsville, Ala, Sacramento, Calif. Curmotr, Ha. Winter Park, Fla. Wiami, Fla. Chara, Calif. Phoenix, Ariz. Farmingdale, NY. Jendgrson, Nev. East Palo Alto, Calif. DeSoto, Texas Compton, Calif. DeSoto, Texas Compton, Calif. Desoto, Texas Compton, Calif. Japone, Ala West Palm Beach, Fla. Lahaina, Hawaii Fayetteville, Ga. Waukegan, Ill. Bassfield, Miss. Lufkin, Iexas Buford, Ga. Cedar Rapids, Iowa Charlotte, N.C. Jampa, Ha. Birmingcham, Mich. Jong Beach, Calif. Deserniel, Beach, Fla.	FA-12hi FA-19 UFA-Cin '16 UFA-Cin '16 UFA-NYG-18 UFA-NYG-18 UFA-19 D-4-16 UFA-17
11 Jones Jr., Marvin	ŴЯ	ĕ-Ż	jgg	ŻΒ	3/12/90	ĝ	California	Fontana, Calif.	UFA-Cin '16
85 Kennedy, Tom	WR	5-10	[94	23	7/29/96	R	California Southern California Bryant Southern Utah Hawaii Uklehama Ctata	Farmingdale, N.Y.	UDFA 19
35 Killebrew, Miles 75 Koloamatangi, Leo	C	6-4	310	26 25	5/10/93 5/9/94	4	Southern Utah Hawaii	Henderson, Nev. East Palo Alto, Calif.	UDFA'17
15 Lacy Chris	WR	6-3 6-1	206 213	23	1/28/96 11/13/96	ł	Oklahoma State	DeSoto, Texas Compton Calif	UDFA 17 W-NE 18 FA 19 FA 18 FA 19 FA 19
55 Lee, Eric	ŔŔ	<u>6-</u> 3	259	25	879794 1072/1702	3	South Florida Northern Illinois	Daphne, Ala, Woot Palm Boach, Ela	EA :18
70 Loewen, Mitchell	ĎĔ	ğ-ş	285	26	2/14/93	3437 7	Arkansas	Lahaina, Hawaii	FA '19 W-NO '18 D-5b '13 UFA-Dak '19 UDFA '19 D-7a '19 UDFA '19 UDFA '19 UDFA '19
29 Melvin, Sam	ČВ	6-2	<u>194</u>	29	2/2//90 10/2/89_	1	Appalachian State Northern Illinois	Fayetteville, Ga. Waukegan, Ill.	U-50'13 UEA-Dak '19
49 Moore, C.J. 48 Muhlbach, Don	S	5-11 6-4	195 258	38	12/15/95 8/17/81	К 16	Appalachian State Northern Illinois Mississippi Texas ABM	Başştiğld, Miss. Lufkin, Texas	UUFA '19 FA '04
89 Nauta, Isáac 67 Nelson Matt	ŢΕ	6-3 6-7	246	22	5/21/97 12/19/95	R	Georgia Iowa _	Buford, Ga, Cedar Banids, Towa	D-7a '19 LINEA '19
95 Okwara, Romeo	ŻΕ	6-4	263	24	6717/95	Ä	Notre Dame Penn State Wayne State San Diego State Florida Control Elorida	Charlotte, N.C.	Ň-ŃŶĠ 18
57 Pittman, Anthony	ĻΒ	6-3	240	22	11/24/96	R	Wayne State	Birmingham, Mich.	UDEA 19
14 Pope, Ryan 10 Powell, Brandon	ŴR	6-7 5-8	313 188	23	9/12/95	2_	San Diego State Florida	Deerfield Beach, Fla.	UDFA 19 UDFA 18
5 Prater, Matt 77 Ragnow, Frank	K OL	5-10 6-5	201 311	35 23	8/10/84 5/17/96	600000000000000000000000000000000000000	Central Florida Arkansas	Jeeffield Beach, Ha. Estero, Fla. Victoria, Minn. Clarksville, Jenn. Fort Worth, Jexas Pace, Fla. Clifton Heights, Pa. Brunswick, Ga. Carlsbad, Calif. Riato. Calif. Highland Park, Texas Cleveland, Jexas Drange, N.J. Washington, D.C. Inglewöod, Calif.	UDFA 19 W-NYG 18 D-5 19 UDFA 19 UDFA 19 UDFA 18 FA 14 D-1 18 FA 14 D-4 17 D-4 17 D-4 17 D-4 17 D-4 17
44 Reeves-Maybin, Jalen 91 Robinson A'Shawn	(B	6-0	233	34	1/31/95	3	Tennessee Alabama	Clarksville, Tenn. Fort Worth Texas	D-4a-17 D-2-16
2 Santoso, Ryan	p'	ĕ-5	258	23	011/1964 1731/955 3226/955 4/26/90 1/18/97 1/19/96 2/7/88 8/5/965	ļ	Alabama Minnesota Bittaburah	Pace, Fla.	D-2-16 FA '19 D-2-13 UDFA '19 UDFA '19 D-1a 09 D-1a 09
23 Slay, Darius	CB	6-0	190	28	4/20/90 1/1/91	7	Mississippi State	Brunswick, Ga,	D-2-13
73 St. Andrew, Micah	UI G_	6-3	358	23	1/18/97	Ŕ	Pittsburgh Mississioni State Boston College Fresno State	Carlsbad, Calif. Rialto, Calif.	UDFA 19 UDFA 19
9 Stafford, Matthew 62 Strong, Kevin	ЦŖ	6-3 6-4	220	31	2/ //88 8/5/96	II R	Georgia Texas-San Antonio	Highland Park, lexas Cleveland, Texas	U-1a 'U9 UNFA '19
21 Summers, Jamar 31 Tabor Teez	Ĕ₿	Ğ-0	ŢġŎ	24		Ĵ.	Connecticut Florida	Orange, N.J. Washington, D.C.	ŬDFA '19 FA '19 D-2 '17
51 Tavai, Jahlani	Ļβ	6-2	250	걼	9/28/96	ğ	Hawaii	Inglewood, Calif.	D-2,19
49 Thompson, Mark	₽₿	6-1	240	24	12/9/94	l	Hawaii Virginia Tech Florida	Vasiningcon, be. Inglewood, Calif. Lynchburg, Va. La Mott, Pa. Whitehall, Ohio Danadaenvilla Co.	FA :19
87 Traylor, Austin 30 Virgin, Dee	CB		22040 22040 2004 2004 2004 2004 2004 20		9/3/93 10/29/93		Wisconsin West Alabama	wnitehall, Uhio Donalsonville. Ga.	FA 18
71 Wagner, Rick 47 Walker Tracy	Î- DB	6-6 6-1	313 210	29	10/21/89 2/1/95	3	Wisconsin Louisiana-Lafavette	West Allis, Wis. Brunswick, Ga	UFA-Bal '17 D-3 '18
45 Washington, Charles	Š	<u>5</u> fo	<u>192</u>	26	3/10/93	3	Louisiana-Lafayette Fresno State Fresno State Jilinois Voodorbilt	Inglewood, Calif.	
32 Wilson, Tavon	S.	<u>6-0</u>	208	势	3/19/90	ğ	Illinois	Washington, D.C.	ŬFÃ-ŇĔĽIĠ
os wynn, Jonathan 34Zenner, Zach	<u>R</u> B	6-4 5-11	224	57	12/31/95 9/28/96 12/994 9/3/93 10/29/89 10/21/89 3/10/53 8/8/88 3/19/00 3/19/00 3/19/00 3/19/00 9/13/91	5	Vanderbilt South Dakota State	Whitenali, Unio Donalsgonville, Ga. West Allis, Wis. Brunswick, Ga. Inglewood, Calif. Elk Grove, Calif. Washington, D.C. Stone Mountain, Ga. Eagan, Minn.	12-117 12-119 12-119 12-119 12-119 12-119 12-129 1-
Jpdated August 25, 2019 No. Name Adams, Andrew Adams, Andrew Adams, Andrew Adams, Andrew Adams, Andrew Adams, Andrew Adams, Johnathan Asten, Johnathan Astenson, C.J. Astenson, C.J. Bauton, Nick Bauton, Nick Bauton, Nick Bauton, Nick Bauton, Nick Bauton, Nick Bauton, Nick Bauton, Nick Bauton, Nick Chachere, Andre Coleman, Justin Coleman, Justin Coleman, Justin Coleman, Justin Coleman, Justin Coleman, Justin Coleman, Justin Coleman, Justin Coleman, Justin Coleman, Jandre Bauton, Jandre Baut	LB LB	6-0	240	24	9/29/94	3	Rutgers	Saddle Brook, N.J.	FA '16
RESERVE/IN IIIREII									
18 Kearse, Jermaine 59 Lamar, Tre 97 Kilgo, Darius	WR LB DT	6-3 6-3	210 253 312	29 21 27	2/6/90 10/8/97 12/14/91	R 4	Washington Clemson Maryland	Lakewood, Wash. Roswell, Ga. Matthews, N.C.	FA '19 UDFA '19 FA '19
LIBBC							20		





2019 DETROIT LIONS NUMERICAL ROSTER

Updated August No. Name	t 25, 2019 P	os Ht	Wt	Age	DOB	Exp R	College Qld Dominion	Hometown	How Acq
No. Name Byan San Jom Sava Jom Sava Jom Sava Jom Sava Jom Sava Jom Sava Jom Sava Jordan La Jordan La Jordan La Jordan La Jordan Jon Chris Lac Jordan Jon Chris Lac	Duhart W toso B	במסיקה היאשעור אין הדיסן ביאשעור אין	215 258	23	DOB 6/26/96 8/26/95	1	Old Dŏminion Minnesota	Hometown Midlothian, Va. Pace, Fla. Clifton Heights, Pa. Dakland, Calir. Estero, Fla. Salinas, Calir. Estero, Fla. Compton, Calir. Compton, Calir. West Palm Beach, Fla. Deportin, Calir. West Palm Beach, Fla. Deport, Ickas. Indianapolis. Ind. Clermont, Fla. Chicago, III. Orange, N.J. Brunswick, Ga. College Park, Ga. College Park, Ga. College Park, Ga. Sturnswick, Ga. College Park, Ga. College Park, Ga. Washington, D.C. Huntsville, Ga. Washington, D.C. Huntsville, Ala. Eagan, Minn, Benderson, Nev. resno, Calir. Alton, II. Cumberland, Md. San Diego, Calir. Alton, II. Cumberland, Md. San Diego, Calir. Alton, Calir. Brunswick, Ga. Clarksville, Tenn, Inglewood, Calir. Brunswick, Ga. Lifkin, Lexas Bassfield, Miss. Ja Mott, Pa. Inglewood, Calir. Minter Park, Ha. Alexantria, Va.	How Acq JDFA 19 FA 19 FA 19 FA 19 FA 19 FA 19 FA 19 DFA 13 FA 19 DFA 18 DFA 18 DFA 18 DFA 18 DFA 18 DFA 18 FA 19 FA 19
3 Tóm Sava 4 Josh John	ge U ison Q	B 6-3	219	33	4/26/90 5/5/86	6	Ud Jominion Minnesota Pittsburgh Central Florida Appalachian State San Jose State Georgia Florida California UCLA Northern Illinois	Clifton Heights, Pa. Dakland, Calif.	EA 19 EA 19
5 Matt Prat 6 Sam Mart	ier K	5-11 6-1	J 201 211	35 29	8/10/84 2/27/90	13 7	Central Florida Appalachian State	Estero, Fla. Fayetteville, Ga.	FA '14 D-56 '13
8 David Fale 9 Matthew	es O Stafford O	B 6-2 B 6-3	210 220	28 31	10/4/90 2/7/88	5 11	San Jose State Georgia	Salinas, Calif. Highland Park. Texas	FA '19 D-1a '09
10 Brandon I 11 Marvin Io	Powell W nes Ir. W	/R 5-8 /R 6-2	188	23	<u>9/12/95</u> 3/12/90	2	Florida California	Deerfield Beach, Fla. Fontana, Calif	00FA '18 UFA-Cin '16
13 Jordan La	sley W	VR 6-1	213	22	8710/84 2727/90 277/88 9712/95 3717/96 3717/96 3717/96 3717/96 3717/96 3717/96 7725/96 628/94 6728/94 6728/94 6728/94 6728/95	13 7511 28 4	UCLA Northern Illinois	Compton, Calif. West Palm Beach, Fla	FA'19 FA'19
15 Chris Lacy	V W	/R 63	206	23	1/28/96 7/25/06	ł	Northern Illinois Oklahoma State	DeSoto, Texas Indiananolic, Ind	Ŵ-ŅĔ'18
17 Andy Jone	Nexaliuei W 25 W Nadav W	VB 61	217,	25	6/28/94 11/2/02	Ş	Johannia State Franklin Jacksonville Northern Illinois Connecticut Mississippi State Connecticut California Tennessee Tevae	Clermont, Fla.	FA 18 1-3117
21 Jamar Su	mmers C	B 6-0	190	24	6/14/95	ĭ	Connecticut	Orange, N.J.	FA'19
24 Andrew A	dams S	B D-U 5-1	1 200	26	10/28/92	4	Connecticut	College Park, Ga.	FA 19
26 C.J. Ander 27 Justin Col	son R leman G	B <u>5-8</u> B <u>5-1</u>	ı <u>190</u>	26	3/27/93	5	Lalifornia Tennessee	Brunswick, Ga.	UFA-LAR 19 UFA-Sea 19
29 Rashaan I	Jiggs U Melvin Ç	B 6-2	197 194	29	1/22/93	2	Texas Northern Illinois	Angleton, Texas Waukegan, III.	U-6 15 UFA-Qak '19
30 Dee Virgir 31 Teez Tabo	r Ç	в 5-9 в 6-0	195	23	10/29/93 12/31/95	3	West Alabama Elorida	Vonalsŏnville, Ga. Washington, D.C.	(FA-19 UFA-Sea '19 D-6 '15 UFA-0ak '19 FA-18 FA '18 D-2 '17 D-2 '17
32 lavon Wil 33 Kerryon Ju	son 5 ohnson R	Б <u>6-</u> 0 В 5-1	208 1 211	22	3/19/90 6/30/97	2	Illinois Auburn	Washington, U.C. Huntsville, Ala.	UFA-NE '16 D-2 '18 FA '18 D-4 '16 FA 18 FA 18 FA 18 '18
34 Zach Zenr 35 Miles Kille	ier Ri ebrew S	B 5-11 6-2	L 224 222	27 26	9/13/91 5/10/93	5	South Dakota State Southern Utah	Eagan, Minn. Henderson, Nev.	FA '18 D-4 '16
36 Andre Cha 38 Mike Ford	achere C	B 6-0 B 6-0	195 198	23	2/10/96 8/4/95	1	San Jose State Southeast Missouri	Fresno, Calif. Alton, III.	
38 Ty Johnso 39 Jamal Agr	n R new C	B 5-10 B 5-10) 210 1 190	21	9/17/97 4/3/95		lexas Northern Illinois West Alabama Florida Illinois South Dakota State Southeast Alissouri San Jiose State Southeast Missouri Maryland San Dieon	Cumberland, Md. San Diego, Calif	D-66 '19 D-5 '17
40 Jarrad Da 41 Johnatha	vis LE n Alston C	B 6-1 B 6-1	245	弨	11/16/94 10/17/94		Florida North Carolina State	Kingsland, Ga. Bunn N.C.	D-5"17" D-1'17 FA'19
42 Devon Kei 43 Will Harris	nnard Li	₿ <u>6</u> -3	256	28	6724791 12719795	ĝ	Southern California	Phoenix, Ariz. Suwanee Ga	FA ⁺ 19 UFA-NYG '18 D-3 '19 D-4 - 17
44 Jalen Ree 45 Charles M	ves-Maybin Li	B <u>Ğ</u> -Ò	1 192	24	1/31/95 3/10/03		Tennessee Freeno State	Clarksville, Tenn.	D-4a ⁻¹ 17 UDEA 16
46 Nick Baw	den Fl	B 6-2	245	23	6/22/96 2/0706	Š	San Diego State	Los Gatos, Calif.	D-7/18 N-5 18
47 Tracy Wal	ker D	₿ <u>6</u> Ţ	210	겛	2/1/95	50	Maryland San Diego Florida North Carolina State Southern California Boston College Iennessee Frespo State San Diego State Penn State Douisiang-Lafayette Texas AbM Mississioni	Brunswick, Ga.	D-4a ⁻¹ 17 UDFA 16 D-7 18 D-5 19 D-3 18 FA 04
49 C.J. Moore	maan Di		195	23	12/15/95	I6 R	Mississippi	Başşfield, Miss.	UDFA 19 FA 19 D-2 19
51 Jahlani Ta	Vai	8 63	250	22	9/28/96	ġ	lexas A&M Mississippi Florida Hawaii South Florida Wayne State Wiscponsin Uichigan Boston College Texas-San Antonio Wisconsin Florida State Oregon	Inglewood, Calif.	0-2-19 1-2-19
52 Malik Carl	ney L	B 6-5	251	22	9/21/95	Ŗ	North Carolina	Alexandria, Va.	
57 Anthony F	Piţtman L	E 0-3	240	52	8/9/94 11/24/96	Ŗ	Wayne State	Birmingham, Mich.	[jpfA'19
58 Garret Do 60 Graham G	lasgow G	в <u>6</u> -6	310	舒	8/19/92	4	Wisconsin Michigan	Aurora, III.	FA 18 D-3 16
62 Kevin Stro	ong, , D	f 6-4	285	23	8/5/96	R	Texas-San Antonio	Cleveland, Lain.	UDFA 19 UDFA 19
64 Ered Jone	s, D	T 6-2	304	22	9/10/95 8/25/96	Ř	Wisconsin Elorida State	Grafton, Wis. Miami, Fla.	UUFA 19 FA-19
65 Ivrell Cros	sby Ul	L 6-4	310	26	9/5/95 4/9/93	4RRRR24R4	Uregon Washington State	Henderson, Nev. Spokane, Wash.	0-5-18 0-5-16
67 Matt Neis 68 Taylor Dec	ion I cker I	_ 6-7	318	26	8/23/93	<u></u>	Iowa Ohio State	Vandalia, Ohio	DDFA 19 D-1,16
70 Mitchell L	Wynn U .oewen D	E 6-4 E 6-5	285	26	9/21/94 2/14/93	3	Vanderbilt Arkansaş	Stone Mountain, Ga. Lahaina, Hawaii	HA '18 W-NQ '18
71 Rick Wagi 72 Luke Bow	ner I anko Di	L 6-6	300	28	10/21/89 6/13/91	6	Wisconsin Virginia_	West Allis, Wis. Clifton, Va.	UFA-Bal '17 FA '19
73 Micah St. 74 Ryan Pope	Andrew Gi	6-3 6-7	313	22	1/10/96 10/17/96	Ř	Fresno State San Diego State	Kialto, Calif. Long Beach, Calif.	UDEA 19 UDEA 19
75 Léo Kolda 76 Oday Abou	matangi C ushi Ol	L 6-4 L 6-5	310 315	28	5/9/94 6/5/91	1	Hawaii Virginia	Easť Palo Alto, Calif. Brooklyn, N.Y.	UUFA'17 UFA-Ari '19
77 Frank Rag 78 Andrew D	inow U onnal Ol	L 6-5 L 6-6	311 305	27	5/1//96 3/3/92	5	Arkansas Iowa	Victoria, Minn. Monclova, Ohio	U-1 '18 W-Bal '18
79 Kenny Wig 80 Danny Am	ggins G iendola W	/R 5-11	315 185	31 33		6 11	Fresno State Texas Tech	Elk Grove, Calif. The Woodlands, Texas	UFA-LAC '18 Ea '19
82 Logań Tho 83 Jesse Jam	omas I nes T	E 6-6 E 6-7	250 250	28 25	6/1/91	5	Virginia Tech Penn State	Lynchburg, Va. Glassport, Pa.	FA '19 UFA-Pit '19
84 Travis Ful 85 Tom Kenn	gham W edv W	/R 6-2 /R 5-1(215 194	23	9/13/95 7/29/96	R	Old Dominion Bryant	Ashburn, Va. Farmingdale, N.Y.	D-6a '19 UDFA '19
86 Jerome Cu 87 Austin Tra	unningham I Ivlor I	E 6-4 E 6-3	254 250	28 25	5/25/91 9/3/93	Ş	Southern Connecticut State	Waterbury, Conn. Whitehall, Dhin	FA '18 FA '19
88 T.J. Hocke 89 Isaac Nau	nson T	E 6-5 E 6-3	247 246	22	7/3/97 5/21/97	R	Lowa Georgia	Chariton, Iowa Buford, Ga.	0-1 °19 0-7a '19
90 Trey Flowe	ers Dj lobinson N	E Ğ-Ž T R-4	265 330	26	8/16/93 3/21/95	5	Arkansas Alabama	Huntsville, Ala. Fort Worth, Texas	UFA-NE '19 D-2 '16
92 P.J. Johnso 93 Da'Shawn	n D Hand N	T 6-3	320 297	23	6/14/96 11/14/95	Ŕ	Arizona Alabama	Sacramento, Calif. Woodbridge, Va	D-7b ⁻¹ 19 D-4'18
94 Austin Bry	yant D	E Ğ-Ğ	261	ŽΖ	11/12/96 6/17/95	Ř	Clemson Notre Dame	Pavo, Ga. Charlotte N.C	D-4 '19 W-NYG '18
96 Mike Dani 98 Damon Ha	els D arrison Sr. D				9/13/95 7/29/96 5/3/93 7/29/97 5/20/97 5/20/97 5/20/95 5/20/20/20 5/20 5		Towa William Penn	Stratford, N.J. Westlake, La	$\begin{array}{c} J_{3} J_{8} \\ J_{16} \\ J_{17} \\ J_{16} \\ J_{16} \\ J_{17} \\ J_{16} \\ J_{16} \\ J_{17} \\ J_{16} \\ J_{16} \\ J_{18} \\ J_{16} \\ J_{16} \\ J_{19} \\ J_{16} \\ J_{19} \\ J_{16} \\ J_{19} \\ J_{19} \\ J_{16} \\ J_{19} \\ J_{18} \\ J_{19} \\ J_{18} \\ J_{19} \\ J_{19} \\ J_{19} \\ J_{19} \\ J_{18} \\ J_{18} \\ J_{19} \\ $
99 John Atkir	ALLY LINABLE TO PERFO	† 6-3 RM	320	26	12/21/92	ĭ	Iexas AbM Mississippi Florida Mississippi Florida State North Carolina South Florida Wayne State Wisconsin Boston College Texas-San Antonio Wisconsin Florida State Oregon Vlashington State Iowa Vastate Vanderbilt Arkansas Wisconsin Uriginia Fresno State San Diego State San Diego State San Diego State San Diego State Fresno State Texas Iech Virginia Iech Penn State Old Dominion Bryant Southern Connecticut State Wisconsin Lowa Georgia Arkansas Alabama Arizona Alabama Clemson Notre Dame Iowa Georgia Rutoers	Thomson, Ga.	fa'18
54 Steve Lon RESERVE/IN IIIR	ga LE ED	B 6-0	240	24	9/29/94	3	5	,	
18 Jermaine 59 Tre Lamar	Junart vistors ge ge ge ge son ge son ge ag ge stafford O oweel W nes y ge W leaday W mmers Q dams Son geman Jogs blogs D her R son R genan C blogs D her R son R gesington S son R gesington S gesington S gesington S gesington S gesington S gesington S genan D jones S hey D variye S son S genan D jones S genan D jones S son S son S go D hendula <td>/R 6-1 B 6-3 T 6-3</td> <td>210 253 312</td> <td>29 21 27</td> <td>2/6/90 10/8/97 12/14/91</td> <td>8 R 4</td> <td>Washington Clemson Maryland</td> <td>Lakewood, Wash. Roswell, Ga. Matthews, N.C.</td> <td>FA '19 UDFA '19 FA '19</td>	/R 6-1 B 6-3 T 6-3	210 253 312	29 21 27	2/6/90 10/8/97 12/14/91	8 R 4	Washington Clemson Maryland	Lakewood, Wash. Roswell, Ga. Matthews, N.C.	FA '19 UDFA '19 FA '19
97 Darius Kil		1 6-3	315	27	12/14/91		Maryland 27	Matthews, N.C.	FA '19





2019 DETROIT LIONS POSITION ROSTER Updated August 25, 2019

Upi	lated August 25, 2019						
	ENSE Arterbacks Name Tom Savage Josh Johnson David Fales Matthew Stafford	Pos QB QB QB QB QB	Ht 6-4 6-3 6-2 6-3	Wt 230 219 210 220	Age 29 33 28 31	Exp 6 7 5 11	College Pittsburgh San Diego San Jose State Georgia
Rur 26 33 34 38 46 49	nning Backs Name C.J. Anderson Kerryon Johnson Zach Zenner Ty Johnson Nick Bawden Mark Thompson	Pos RB RB RB RB FB RB	Ht 5-8 5-11 5-11 5-10 6-2 6-1	Wt 225 211 224 210 245 240	Age 28 22 27 21 23 24	Exp 7 2 5 R 2 1	College California Auburn South Dakota State Maryland San Diego State Florida
Wic No. 1 10 11 13 14 15 16 17 19 80 84 85	le Receivers Name Jonathan Duhart Brandon Powell Marvin Jones Jr. Jordan Lasley Tommylee Lewis Chris Lacy Deontez Alexander Andy Jones Kenny Golladay Danny Amendola Travis Fulgham Tom Kennedy	Pos WR WR WR WR WR WR WR WR WR WR	Ht 6-3 5-8 6-2 6-1 5-7 6-1 6-1 6-1 6-4 5-11 6-2 5-10	Wt 215 188 199 213 168 206 196 217 214 185 215 194	Age 22 29 20 20 20 20 20 20 20 20 20 20 20 20 20	Exp R 2 8 1 4 1 2 3 11 R R	College Old Dominion Florida California UCLA Northern Illinois Oklahoma State Franklin Jacksonville Northern Illinois Texas Tech Old Dominion Bryant
Tig No. 82 83 86 87 88 89	ht Ends Name Logan Thomas Jesse James Jerome Cunningham Austin Traylor T.J. Hockenson Isaac Nauta	Pos TE TE TE TE TE TE	Ht 6-6 6-7 6-3 6-3 6-3	Wt 250 250 254 250 247 246	Age 28 25 28 25 25 22 22	Exp 55 22 R R	College Virginia Tech Penn State So. Connecticut State Wisconsin Jowa Georgia
Offi No. 60 65 66 67 68 71 72 73 74 75 76 77 78 79	Ansive Line Name Graham Glasgow Beau Benzschawel Tyrell Crosby Joe Dahi Matt Nelson Taylor Decker Rick Wagner Luke Bowanko Micah St. Andrew Ryan Pope Léo Koloamatangi Oday Aboushi Frank Ragnow Andrew Donnal Kenny Wiggins	Pos C/G G U G T T T C C O L O L G	H 666447766637745566	Wt 310 300 310 299 318 313 300 328 313 310 315 315 315 315	Age 263 263 263 263 263 263 263 263 263 263	Exp 4 R 2 4 R 4 7 6 R R 1 7 2 5 6	College Michigan Wisconsin Oregon Washington State Iowa Ohio State Wisconsin Virginia Fresno State San Diego State Hawaii Virginia Arkansas Iowa Fresno State
No. 54	IVE/PHYSICALLY UNABI Name Steve Longa ERVE/INJURED Name Jermaine Kearse Tre Lamar Darius Kilgo	Pos LB Pos WR LB DT	PERFO Ht 6-0 Ht 6-1 6-3 6-3	RM 240 Wt 210 253 312	Age 24 Age 29 21 27	Exp 3 Exp 8 R 4	College Rutgers College Washington Clemson Maryland

DEFENSE

DEFENSE Defensive Line No. Name	Pos	Ht	Wt	Aue	Ехр	College
 Name Name Ficic Lee Ray Smith Kevin Strong Fred Jones Jonathan Wynn Mitchell Loewen Trey Flowers ArShawn Robinson P.J. Johnson Da'Shawn Hand Anawn Hand Romeo Okwara Mike Daniels Damon Harrison Sr. John Atkins 	DE DT DT DT DE DE DE DE DT DE DE DT DE DT DT DT DT DT DT	6-3-1-4-2-4-5-2-4-3-3-6-4-0-3-3-6-4-0-3-3-6-4-0-3-3-6-4-0-3-3-6-4-0-3-3-6-4-0-3-3-6-4-0-3-3-6-4-0-3-3-6-4-0-3-3-6-4-0-3-3-3-6-4-0-3-3-3-6-4-0-3-3-3-6-4-0-3-3-3-6-4-0-3-3-3-6-4-0-3-3-3-6-4-0-3-3-3-3-3-3-3-3-3-3-3-3-3-3-3-3-3-3	259 310 285 304 260 285 265 320 297 261 263 310 350 320	Age 24 22 24 25 24 25 24 23 22 24 30 30 26	27 3 7 7 7 7 7 7 7 7 7 7 7 7 7 7 7 7 7 7	South Florida Boston College Texas-San Antonio Florida State Vanderbilt Arkansas Alabama Arizona Alabama Clemson Notre Dame Iowa William Penn Georgia
Linebackers No. Name 40 Jarrad Davis 42 Devon Kennard 44 Jalen Reeves-Maybin 51 Jahlani Tavai 52 Christian Jones 53 Malik Carney	Pos LB LB LB LB LB	Ht 6-1 6-3 6-2 6-3 6-3 6-2	Wt 245 256 233 250 250 251	Age 24 28 24 22 28 28 23	Exp 3 6 3 R 6	College Florida Southern California Tennessee Hawaii Florida State
53 Malik Carney 57 Anthony Pittman 58 Garret Dooley	LB LB LB	6-2 6-3 6-2	251 240 240	23 22 24	R R 1	North Carolina Wayne State Wisconsin
Defensive Backs No. Name 21 Jamar Summers 23 Darius Slay 24 Andrew Adams 27 Justin Coleman 28 Quandre Diggs 29 Rashaan Melvin 30 Dee Virgin 31 Teez Tabor 32 Tavon Wilson 35 Miles Killebrew 36 Andre Chachere 38 Mike Ford 39 Jamal Agnew 41 Johnathan Alston 43 Will Harris 45 Charles Washington 46 Amani Druwariye 47 Tracy Walker 49 C.J. Moore 5PECIAL TEAMS	Pos CB CB CB CB CB CB CB CB CB CB CB CB CB	H 6 6 6 6 6 6 6 6 6 6 6 6 6	Wt 190 200 190 197 194 195 191 208 222 195 207 192 205 210 195	6 424 82년 6년 825 22 82 82 82 82 82 82 82 82 82 82 82 82	Exp 17455723841231R3R2R 2R	College Connecticut Mississippi State Connecticut Tennessee Texas Northern Illinois West Alabama Florida Illinois Southern Utah San Jose State Southeast Missouri San Diego North Carolina State Boston College Fresno State Penn State Louisiana-Lafayette Mississippi
Specialists No. Name 5 Matt Prater 6 Sam Martin 2 Ryan Santoso 48 Don Muhlbach	Pos K P P LS	Ht 5-10 6-1 6-5 6-4	Wt 201 211 258 258	Age 34 29 23 37	Exp 13 7 1 16	College Central Florida Appalachian State Minnesota Texas A&M
Quarterbacks Running Backs Wide Receivers Tight Ends	NO. 4 6 12 6	[[[.ineba	sive Lir		NO. 15 8 19 42
	15 43	ł	(icker: ^J unter			NO. 1 2 1 4

ROSTER TOTAL: 89 PUP/NFI: 1 Total players: 90





2019 DETROIT LIONS DEPTH CHART

*** UNOFFICIAL DEPTH CHART COMPILED BY LIONS FOOTBALL COMMUNICATIONS ***

Updated August 25, 2019

OFFEN	ISF							
WR WR	19 80 68 79	Kenny Golladay Danny Amendola Taylor Decker Kenny Wiggins	15 10 65 66	Chris Lacy Brandon Powell Tyrell Crosby Joe Dahl	1 85 74 72	Jonathan Duhart Tom Kennedy Ryan Pope Luke Bowanko	16 73	Deontez Alexander Micah St. Andrew
C RG RT	77 60 71 83	Kenny Wiggins Frank Ragnow Graham Glasgow Rick Wagner Jesse James	75 76 78 <u>88</u>	Leo Koloamatangi Oday Aboushi Andrew Donnal T.J. Hockenson	63 67 82	Beau Benzschawel Matt Nelson Logan Thomas	86 89	Jerome Cunningham Isaac Nauta
WR	11	Marvin Jones Jr.	17	Andy Jones	14	Tommylee Lewis	87 84 13	Austin Traylor Travis Fulgham Jordan Lasley
QB RB	9 33	Matthew Stafford Kerryon Johnson	3 26	Tom Savage C.J. Anderson	8 34	David Fales Zach Zenner	13 4 49 <u>38</u> 46	Josh Johnson Mark Thompson Ty Johnson Nick Bawden (FB)
DEFEN	ISE							
DT DT DE OLB	90 98 91 95 42 40 52	Trey Flowers Damon Harrison Sr. A'Shawn Robinson Romeo Okwara Devon Kennard Jarrad Davis Christian Jones	93 99 96 55 44 51 54	Da'Shawn Hand John Atkins Mike Daniels Eric Lee Jalen Reeves-Maybin Jahlani Tavai Steve Longa	70 62 92 94 53 57 58	Mitchell Loewen Kevin Strong P.J. Johnson Austin Bryant Malik Carney Anthony Pittman Garret Dooley	61 64 69	<u>Ray Smith</u> Fred Jones Jonathan Wynn
CB	23	Darius Slay	29	Rashaan Melvin	39	Jamal Agnew	38 46	Mike Ford Amani Oruwariye
CB	27	Justin Coleman	31	Teez Tabor	30	Dee Virgin	36 41 21	<u>Amani Oruwariye</u> Andre Chachere Johnathan Alston Jamar Summers
SS FS	28 47	Quandre Diggs Tracy Walker	32 24	Tavon Wilson Andrew Adams	35 45	Miles Killebrew Charles Washington	4 <u>3</u> 49	<u>Will Harris</u> C.J. Moore
SPECI	AL TI	EAMS						
PK H	5	Matt Prater Sam Martin Sam Martin	2	Ryan Santoso				
KO P LS PR KR	6 6 48 39 39	Sam Martin Don Muhlbach Jamal Agnew Jamal Agnew	2	Ryan Santoso				

PRONUNCIATION GUIDE

	OH-day ah-BOO-she	Andrew Donnal	don-NELL	Isaac Nauta	NAW-tuh
	am-mén-DOLE-uh	Travis Fulgham	full-gum	Romeo Okwara	0AK-wara
Beau Benzschawel		Devon Kennard	de-VAUGHN kenn-ARD		oh-rue-WARR-ee-A
Luke Bowanko	boh-WAIN-koh	Miles Killebrew	KILLA-brew	A'Shawn Robinson	
Andre Chachere	SASH-er-ay		kola-MAH-tungy	Teez Ta <u>b</u> or	TEASE TAY-ber
Jarrad Davis	JARED	Mitchell Loewen	LAY-vin	Jahlani Tavai	tah-VYE
Quandre Diggs	KWAN-dray	Don Muhlbach	MULE-bach	Tavon Wilson	TAY-von





2019 DETROIT LIONS ROSTER MOVES

Since Jar	uarv 1.	2019	
	Pos OB RB	Player	Transaction
1/1/19 1/2/19 1/3/19 1/3/19 1/3/19 1/22/19 2/6/10	QB	Look, Connor	Iransaction / Signed to a Reserve/Euture contract /
1/2/19	KR	Ihompson, Mark	Signed to a Reserve/Future contract 7
1/3/19	Р	Santoso, Ryan Williams, Kerwynn	Signed to a Reserve/Future contract Signed to a Reserve/Future contract
1/3/19	RB WR	Poilly Brandon	Signed to a Person of Future contract 7
5/6/19 1/CC/13	LB	Keilly, Brandon Williams, Tre	Signed to a Reserve/Future contract 7 Signed as a free agent 7
2/11/19	ĽĔ	Williams, Tre Longa, Steve	Signed as a free agent 7 Re-signed as a free agent 7
2/11/19	DE	Loewen, Mitchell	Re-signed as a free agent
2/13/19	LS S_	Muhlbach, Don	Ke-signed as a free agent
5/12/18	S	Quin, Glover	
7/15/19	WR	Ellington, Bruce	Keleased <u>1</u>
2/13/19	LB DE	Grigšby, Nicholas Okwara, Romeo	Waived Re-signed as a free agent
2/6/19 2/11/19 2/13/19 2/15/19 2/15/19 2/15/19 3/5/19 3/6/19 3/8/19 3/11/19 3/11/19	S	Okwará, Romeo Washington, Charles	ERFA tender offered
3/8/19	S	lang, l. l.	Released
3/11/19	LB	Bates, Irevor	Released 7
3/11/19	CB WR	Lawson, Nevin	Released 7
3/11/18	WK	Amendola, Danny	Signed as a free agent Re signed as a free agent
3/12/19 3/12/19	RB DE	Zenner, Zach	RESIGNED as a mercetricted free agent
3/13/13	CR CR	Flowers, Trey Çoleman, Justin	Signed as an unrestricted free agent E Signed as an unrestricted free agent Signed as an unrestricted free agent E
3/15/19	ĈB TE	James, Jesse	Signed as an unrestricted free agent Signed as a
3/15/19	n	Aboushi, Oday	Signed as an unrestricted free agent
3/15/19	S CB	Adams, Andréw Cooper Sr., Marcus	Signed as a free agent t
3/18/19	CB	Cooper_Sr., Marcus	Rë signed as a freë agent §
3/19/19	WR	Lewis, Iommylee	Signed as a free agent
3/11/19 3/12/19 3/15/19 3/10/1	TE OL	Thomas, Logán Donnal, Andrew	Signed as a free agent Signed as a free agent
3/23/19	ĈŔ	Melvin, Rashaan	Signed as an unrestricted free agent
4/5/19	ĈB RB	Anderson, C.J.	Signed as an unrestricted tree agent
4/9/19	QB	Savage, Tom Washington, Charles	Signed as a free agent Signed ERFA tender Signed ER
4/13/19	OB S T	Washington, Charles	Signed ERFA tender
4/29/19		Decker, laylor	באבוטושבע ווונוו אבמו טענוטוו
5/2/19 5/2/10	RB T	Williams, Kerwynn Jones, Jarron	Keleased &
5/2/19		Kilgo, Darius	Signed as a free agent
4/29/19 5/2/19 5/2/19 5/2/19 5/2/19 5/10/19 5/10/19	dt Te LB	Hockenson, I.J.	Signed as a free agent Signed as a 2019 first-round draft selection Signed as a 2019 second-round draft selection
5/10/19	LB	Tavai, Jahlani	Signed as a 2019 second-round draft selection
5/10/19 5/10/19 5/10/19	CB	Uruwariye, Amani	Signed a 2019 fourth-round draft selection
5/10/19 5/10/19	ŴR TE	Reilly, Brandon Becker, Nate	Released E Signed as an undrafted rookie free agent
5/10/19	Ġ	Benzschawel, Beau	Signed as an undrafted rookie free agent
5/10/19 5/10/19 5/10/19	LB	Carney, Malik	Signed as an undrafted rookie free agent Signed as an undrafted rookie free agent Signed as an undrafted rookie free agent
5/10/19	WR	Duhart, Jonathan	Signed as an undrafted rookie free agent
5/10/19 5/10/19 5/10/19	ĽB	Lamar, Ire	JIUNEU AS AN UNUTAILEU TUUKIE MEE AUENL
2/10/19	S	Moore, C.J. Nelson, Matt	Signed as an undrafted rookie free agent
5/10/19	ΤE	Parham, Donald	Signed as an undrafted rookie free agent Signed as an undrafted rookie free agent
5/10/19 5/10/19 5/10/19	ĹĔ	Pittman, Anthony	Signed as an undrafted rookie free agent
5/10/19		Pope, Rvan	Signed as an undrafted rookie free agent Signed as an undrafted rookie free agent
5/10/19	DT	Smith, Ray	Signed as an unuraited rookie free agent
5/10/19 5/10/19 5/10/19	G DT	Smith, Ray St. Andrew, Micah Strong Kevin	Signed as an undrafted rookie free agent
2/10/19 2/10/19	WR	Smallwoo <u>d,</u> Jordan	Signed as an undrafted rookie free agent
5/12/19	ŴŔ	Kennedy, Tom	Signed as a free agent
5/12/19 5/12/19 5/12/19 5/12/19	ŤË`	Becker, Nate	Siğned as a free ağent Waived
	TE	Parham, Donald	Waived
5/13/19 5/13/19 5/13/19 5/13/19 5/13/19 5/13/19	TE TE DE RB	Bryant, Austin	Signed as a 2019 fourth-round draft selection
5/13/19	ΗB	Johnson, ly	Signed as a 2019 sixth-round draft selection
2/12/10	TE D <u>T</u>	Nauta, Isaac Johnson, <u>P</u> J.	Signed as a 2019 seventh-round draft selection Signed as a 2019 seventh-round draft selection
5/13/19	ĽB	Williams, Tre	Released
5/13/19	LB	Young, Juwon	Signed as an undrafted rookie free agent
5/14/19	WR	Fulgham, Travis Young, Juwon	Signed as a 2019 sixth-round draft selection
6/3/19	LB	Young, Juwon	Waived
6/3/19 0/3/19	WR	Reilly, Brandon Harris, Wil	Signed as a free agent Signed as a 2019 third-round draft selection
5/13/19 5/13/19 5/14/19 6/3/19 6/3/19 6/3/19 6/3/19 6/6/19	S WR	Smallwood, Jordan	Vaived
h/h/19	WR	Kearse lermaine	Signed as a free agent
6/10/19 6/10/19	OB S	Cook Connor	Waived
6/10/19	5	Jones, David	Waived
6/10/19 6/10/19	ŌL QB	Bowanko, Luke Falac, David	Signed as a free agent Signed as a free agent
6/10/19 6/10/19 6/13/19	TE	Fales, David Roberts, Michael	Traded to New England Patriots for a future, undisclosed
draft pick			

DT LB DT Atkins, John Bryan, Austin Johnson, P.J. Pope, Ryan Lacy, Chris Traylor, Austin Atkins, John WR TE DT DE DT T Bryant, Austin Johnson, P.J. Pope, Ryan Lacy, Chris Flowers, Trey Longa, <u>S</u>teve Lewis, Tommylee Kilgo, Darius Slay, Darius Harrison Sr., Damon Daniels, Mike Riddick, Theo Jones, Frederick Reilly, Brandon Slay, Darius Kilgo, Darius McFadden, Tavarus Alexander, Deontez McFadden, Tayarus Alston, Johnathan Lewis, Tommylee Flowers, Trey Kearse, Jermaine Kilgo, Darius Stockton, Justin Johnson, Josh McFadden, Tavarus Alexander, Deontez Lamar, Tre Cooper Sr., Marcus Summers, Jamar Cooper Sr., Marcus Harrison Sr., Damon Lasley, Jordán Stockton, Justin Harrison Sr., Damon

7/19/19 77/19/19 77/19/19 77/19/19 77/22/19 77/22/19 77/22/19 77/22/19 77/22/19 77/22/19 77/22/19 77/22/19 77/22/19 77/25/19

8/4/19 8/4/19 8/6/19 8/6/19 8/6/19 8/10/19 8/10/19 8/10/19 8/10/19 8/10/19 8/10/19 8/11/19 8/12/19 8/12/19 8/12/19 8/12/19 8/12/19 8/12/19 8/22/19 8/22/19

Placed on Active/Non-Football Injury Activated from Active/Non-hootball Injurý Activated from Active/Physically Unable to Perform Placed on Active/Physically Unable to Perform Placed on Active/Physically Unable to Perform Placed on Active/Non-football Injury Placed on Active/Non-football Injury Placed on Active/Non-football Injury Placed on Active/Non-football Injury Signed as a free agent Released Sinced as a free anent Signed as a free agent Released Activated from Active/Non-Football Injury Activated from Active/Non-Football Injury Signed as a free agent Released Waived/injured Variety multiple Signed as a free agent Activated from Active/Physically Unable to Perform Activated from Active/Physically Unable to Perform Placed on Reserve/Injured Placed on Reserve/Injured Signed as a free agent Signed as a free agent Waived from Reserve/Injured Signed as a free agent Waived/injured Released Signed as a free agent Released Activated from Active/Non-Football Injury Signed as a free agent Released Signed to a one-year contract extension







LIONS 2019 PRESEASON STATS

DETROIT LIONS / PRESEASON WEEK 4 / THROUGH FRIDAY, AUGUST 23, 2019

WON O.	LOST 3			IA (S	3 GA	MES)				
08/08	L	3-31		Ne	v Eng	land			5	7,414
08/17	1	23-30			loust					.283
08/23	ī	20-24			falo					,839
00,20	-									,000
	20.	<u>19 tea</u> i	45		151					
				DET		OPP.				
FIRST D				45		70				
	Rushing			11		21				
	Passing			27		42				
	Penalty			7		7				
	Third Down-Mac	le/Att		5/35		19/42				
	Third Down Effic	ciency	14	1.3%		45.2%				
	Fourth Down-Ma	ade/Átt		2/4		1/2				
TOTAL N	ET YARDS			798		1.219				
	Avg. Per Game		- 21	66.0		406.3				
	Total Plays		-	168		208				
	Avg. Per Play			4.8		5.9				
NET YAR	DS RUSHING			267		448				
	Avg. Per Game		1	89.0		149.3				
	Total Rushes			64		110				
	Avg. Per Rush			4.2		4.1				
NFT YAR	IDS PASSING			531		m				
	Avg. Per Game		1	77.0		257.0				
	Sacked/Yards L	nst		/112		3/22				
	Gross Yards	000		643		793				
	Attempts/Comp	letions		1/48		95/63				
	Pct. of Completi			2.7%		66.3%				
	Had Intercepter		0	2		1				
PUNTS//	AVERAGE	u	20/	43.5		14/42.6				
1 ONTOP	Net Punting Ave	nono		38.0		40.5				
DUNT RE	TURN/AVG.	nugo		/4.3		13/8.4				
	F RETURN/AVG.			21.9		5/22.0				
	EPTION RETURN/AV	/C		/9.0		2/8.0				
	LES/YARDS			230		33/348				
				6/2		5/3				
TOUCUD	G/RALL LOGT									
	S/BALL LOST					10				
TUUCHD	IOWNS			5		10				
TUUCHU	OWNS Rushing			5		4				
TUUCHU	OWNS Rushing Passing			2		4 6				
	OWNS Rushing Passing Returns			22		4 6 0				
FXTRA P	OWNS Rushing Passing Returns	ATTEM		2 2 1 4/5		4 6 9/10				
FXTRA P	OWNS Rushing Passing Returns	ATTEM		22		4 6 0				
EXTRA P Two Po: PTS	OWNS Rushing Passing Returns OINTS/ATTEMPTS INT CONVERSION//	ATTEM		5 2 2 1 4/5 0/1		4 6 9/10 1/2				
EXTRA P TWO PO PTS FIELD G	OWNS Rushing Passing Returns OINTS/ATTEMPTS INT CONVERSION// OALS/ATTEMPTS		2	5221 4/5 0/1 4/4		4 6 9/10 1/2 5/6				
EXTRA P TWO PO PTS FIELD G AVG. TIN	OWNS Rushing Passing POINTS/ATTEMPTS INT CONVERSION/ OALS/ATTEMPTS ME OF POSSESSION		2	4/5 4/4 5:49		4 0 9/10 1/2 5/6 34:12	0/1	0		
EXTRA P TWO PO PTS FIELD G AVG. TIN * SCORE	OWNS Rushing Passing Returns OINTS/ATTEMPTS INT CONVERSION// OALS/ATTEMPTS		2	5 22 1 4/5 0/1 4/4 5:49 01	Q2	4 6 9/10 1/2 5/6 34:12 Q3	Q4	0		PTS
EXTRA P TWO PO PTS FIELD G AVG. TIN * SCORE TEAM	IOWNS Rushing Passing Returns IOINTS/ATTEMPTS INT CONVERSION// OALS/ATTEMPTS ME OF POSSESSION BY PERIODS		2	522 1 4/5 0/1 4/4 5:49 3	Q2 20	4 6 9/10 1/2 5/6 34:12 Q3 6	17	()	46
EXTRA P TWO PO PTS FIELD GI AVG. TIM * SCORE TEAM OPPONE	IOWNS Rushing Passing Returns IOINTS/ATTEMPTS INT CONVERSION/A OALS/ATTEMPTS ME OF POSSESSION BY PERIODS INTS	I		5 2 2 1 4/5 0/1 4/4 5:49 3 17	Q2 20 34	4 6 9 /10 1/2 5/6 34:12 03 6 21	17 13	((]]	46 85
EXTRA P TWO PO PTS FIELD G AVG. TIN * SCORE TEAM	IOWNS Rushing Passing Returns IOINTS/ATTEMPTS INT CONVERSION/A OALS/ATTEMPTS ME OF POSSESSION BY PERIODS INTS	I TD	21 RU	522 1 4/5 0/1 4/4 5:49 3	Q2 20 34	4 6 9/10 1/2 5/6 34:12 Q3 6	17	(]]	46
EXTRA P TWO PO PTS FIELD GI AVG. TIM * SCORE TEAM OPPONE	IOWNS Rushing Passing Returns VOINTS/ATTEMPTS INT CONVERSION/A OALS/ATTEMPTS ME OF POSSESSION E BY PERIODS	I		5 2 2 1 4/5 0/1 4/4 5:49 3 17	Q2 20 34	4 6 9 /10 1/2 5/6 34:12 03 6 21	17 13	((]]	46 85
EXTRA P TWO PO PTS FIELD GI AVG. TIN * SCORE TEAM OPPONE SCORIN	IOWNS Rushing Passing Returns ODINTS/ATTEMPTS INT CONVERSION// OALS/ATTEMPTS ME OF POSSESSION E BY PERIODS INTS G ppson	I TD	RU	5:49 0/1 3 17 0/1 5:49 01 3	Q2 20 34 RT	4 6 9 /10 1/2 5/6 34:12 03 6 21 K-PAT	17 13 FG) (2PT)) S	46 85 PTS
EXTRA P TWO POZ PTS FIELD G AVG. TIN * SCORE TEAM OPPONE SCORIN M. Thom	OWNS Rushing Passing Returns OUNTS/ATTEMPTS INT CONVERSION/A DALS/ATTEMPTS ME OF POSSESSION BY PERIODS NTS G Oppon ar	1 10 2	RU 2	5:49 4/5:49 0/1 5:49 01 3 17 PA 0	Q2 20 34 RT 0	4 6 0 9/10 1/2 5/6 34:12 0 21 K-PAT 0/0	17 13 FG 0/0) (2PT 0)) S ()	46 85 PTS 12
EXTRA P TWO PO: PTS FIELD G AVG. TIN * SCORE TEAM OPPONE SCORIN M. Thor M. Thor	OWNS Rushing Passing Returns OUTIS/ATTEMPTS INT CONVERSION/A COLSTANTEMPTS AE OF POSSESSION BY PERIODS NTS G O Dipson af s	1 10 2 0	RU 2 0	5.49 4/5.49 0/1 3 17 PA 0 0	02 20 34 RT 0 0	4 6 0 9/10 1/2 5/6 34:12 03 6 21 K-PAT 0/0 2/2	17 13 FG 0/0 3/3) (2 PT 0 0)) S () () ()	46 85 PTS 12 11
EXTRA P TWO PO PTS FIELD G AVG. TIN * SCORE TEAM OPPONE SCORIN M. Thor M. Prate W. Harri	OWNS Rushing Passing Returns OUNTS/ATTEMPTS INT CONVERSION// OALS/ATTEMPTS ME OF POSSESSION E BY PERIODS NTS G G opson er s s on	1 10 2 0 1	RU 2 0 0	5:49 4/5:49 5:49 01 3 17 PA 0 0	02 20 34 RT 0 0 1	4 6 0 9/10 1/2 5/6 34:12 0 2 2 2 0/0 2/2 0/0	17 13 FG 0/0 3/3 0/0) (2 PT 0 0 0)) 0 0 0	46 85 PTS 12 11 6
EXTRA P TWO PO: PTS FIELD GI AVG. TIN * SCORE TEAM OPPONE SCORIN M. Thor M. Prate W. Harri T. Johns	OWNS Rushing Passing Returns OUNTS/ATTEMPTS INT CONVERSION/ DALS/ATTEMPTS ME OF POSSESSION BY PERIODS NTS G G S S Son ar	1 2 0 1 1	RU 2 0 0 0	5222 1 4/5 0/1 4/4 5:49 01 3 17 PA 0 0 1	Q2 20 34 RT 0 1 0	4 6 0 9/10 1/2 5/6 34:12 0 2 2 2 2 2 2 0/0 0/0 0/0	17 13 FG 0/0 3/3 0/0 0/0) (2 PT 0 0 0 0)) 0 0 0 0	46 85 PTS 12 11 6 6
EXTRA P TWO PO PTS FIELD G AVG. TIN * SCORE TEAM OPPONE SCORIN M. Thor M. Prate W. Harri T. Johns Z. Zenne R. Santo	OWNS Rushing Passing Returns OUNTS/ATTEMPTS INT CONVERSION/ DALS/ATTEMPTS ME OF POSSESSION BY PERIODS NTS G G S S Son ar	1 2 0 1 1 1 0	RU 2 0 0 0 0	522 21 4/5 0/1 4/5 5:49 01 3 17 0 0 1 1	Q2 20 34 RT 0 1 0 0	4 6 9 /10 1/2 5/6 34:12 6 21 6 21 2/2 0/0 0/0 2/2	17 13 0/0 3/3 0/0 0/0 0/0 0/0 1/1) (1993 0 0 0 0 0 0)) 0 0 0 0 0 0	46 85 PTS 12 11 6 6 5
EXTRA P TWO PO: PTS FIELD GI AVG. TIM * SCORE TEAM OPPONE SCORIN M. Thor M. Thor M. Prate W. Harri T. Johns Z. Zenne	OWNS Rushing Passing Returns OUNTS/ATTEMPTS INT CONVERSION// OALS/ATTEMPTS ME OF POSSESSION E BY PERIODS NTS G Doson ar s s s s s s s s s s	1 2 0 1 1 1	RU 2 0 0 0 0	5221 4/5 0/1 4/4 5:49 01 3 17 0 0 1 1 0 0 1	Q2 20 34 RT 0 1 0 0	4 6 9 /10 1/2 5/6 34:12 0 34:12 6 21 2 2/2 0/0 0/0 0/0 0/0	17 13 0/0 3/3 0/0 0/0 0/0 0/0) (2 PT 0 0 0 0 0)) 0 0 0 0	46 85 PTS 12 11 6 6 6

* RUSHING	NO.	v	DS	AVG		LONG		TD
M. Thompson	17		30	4.7		12		2
Z. Zenner	10		51	5.1		14		õ
T. Johnson	11		12	3.8		17		0
C. Anderson	12		32	2.7		10		0
K. Johnson	5 4		20	4.0 3.8		6 11		0
J. Johnson T. Savage	1		.5 .5	3.0 15.0		11		0 0
D. Fales	4		2	3.0		8		Ŭ
TEAM	64		67	4.2		17		2
OPPONENTS	110	4	48	4.1		27		4
* RECEIVING	TAR	NO.	YDS	A A	/G	LON	G	TD
B. Powell	9	5	80		6.0	24		0
T. Hockenson	6	4	74		3.5	32		0
T. Fulgham	6	4	67 60		6.8).0	35 48		0
A. Jones T. Kennedy	7 6	5	52		.u 7.3	29		0 0
J. Duhart	4	2	49		.5 1.5	28		Ŭ
I. Nauta	ż	2	40).0	23		Ö
J. James	4	3	33	11	.0	16		ō
D. Amendola	4	3 2 2 3 3 3 3 3	30		0.0	12		0
C. Lacy	6	3	29		.7	11		0
A. Traylor T. Johnson	5	3	20 20		.3).0	16 11t		0 1
D. Alexander	3 4	2	20		 .5	10		0
C. Anderson	P	2	17		.5	10		Ő
J. Stockton	ī	2 1	13		3.0	13		ŏ
M. Thompson	2	2 1	11		.5	6		0
K. Johnson	2 1 2 2 3 2		7		.0	7		0
M. Jones Jr.	3	1	7		.0	7		0
L. Thomas Z. Zenner	2	1	6 5		.0 .0	6 5t		0 1
N. Bawden	i	i	4		.0	4		Ū,
TEAM	85	48	643		3.4	48		2
	85 87	48 63	643 793	13		48 31t		
TEAM Opponents * Interceptions	87 NO.	63 Y	793 DS	13 13 AVG	3.4	31t		2 6 TD
TEAM DPPONENTS * INTERCEPTIONS A. Adams	87 NO.	63 Y	793 DS 9	13 13 AVG 9.0	3.4	31t Long 9		2 6 TD 0
TEAM OPPONENTS * INTERCEPTIONS A. Adams TEAM	87 NO. 1	63 Y	793 DS 9 9	12 AVG 9.0 9.0	3.4	31t LONG 9 9		2 6 TD 0
TEAM OPPONENTS * INTERCEPTIONS A. Adams TEAM OPPONENTS	87 NO. 1 2	63 Y	793 DS 9 9 .6	AVG 9.0 9.0 8.0	8.4 2.6	31t LONG 9 9 9		2 6 TD 0 0
TEAM OPPONENTS * INTERCEPTIONS A. Adams TEAM OPPONENTS * PUNTING	87 NO. 1 2 NO.	63 Y YDS	793 05 9 0 6 AVG	AVG 9.0 9.0 8.0 NET	8.4 2.6 TB	31t LONG 9 9 9 9 1N	LG	2 6 TD 0 0 0 8
TEAM OPPONENTS * INTERCEPTIONS A. Adams TEAM OPPONENTS * PUNTING S. Martin	87 NO. 1 2	63 Y YDS 461	793 DS 9 9 .6	AVG 9.0 9.0 8.0	8.4 2.6	31t LONG 9 9 9		2 6 TD 0 0
TEAM OPPONENTS * INTERCEPTIONS A. Adams TEAM OPPONENTS * PUNTING S. Martin R. Santoso TEAM	87 NO. 1 2 NO. 11 9 20	63 Y YDS	793 9 9 6 41.9 45.3 43.5	 13 14 9.0 9.0 9.0 8.0 38.0 38.0 38.0 38.0 38.0 38.0 	8.4 2.6 TB 0	31t LONG 9 9 9 9 9 1N 6	LG 54 55 55	2 6 70 0 0 0 8 0
TEAM OPPONENTS * INTERCEPTIONS A. Adams TEAM OPPONENTS * PUNTING S. Martin R. Santoso	87 NO. 1 1 2 NO. 11 9	63 Y 1 YDS 461 408	793 9 9 9 6 41.9 41.9 45.3	13 AVG 9.0 9.0 8.0 NET 38.0 38.0	8.4 2.6 TB 0	31t LONG 9 9 9 9 9 1N 6 1	LG 54 55	2 6 70 0 0 8 0
TEAM OPPONENTS * INTERCEPTIONS A. Adams TEAM OPPONENTS * PUNTING S. Martin R. Santoso TEAM	87 NO. 1 NO. 11 9 20 14 RET	63 Y YDS 461 408 869 597 FC	793 9 9 6 AVG 41.9 45.3 43.5 43.5 42.6 YDS	13 AVG 9.0 9.0 9.0 9.0 8.0 38.0 38.0 40.5	3.4 2.6 TB 0 0 0	31t LONG 9 9 9 1N 6 1 7 5 LONG	LG 54 55 55 58	2 6 70 0 0 8 0 0
TEAM OPPONENTS * INTERCEPTIONS A. Adams TEAM OPPONENTS * PUNTING S. Martin R. Santoso TEAM OPPONENTS * PUNT RETURNS T. Kennedy	87 NO. 1 2 NO. 11 9 20 14 RET 2	63 Y YDS 461 408 869 597 FC 2	793 9 9 8 40 41.9 45.3 43.5 42.6 YDS 17	AVG 9.0 9.0 9.0 9.0 9.0 8.0 38.0 38.0 38.0 38.0 40.5 40.5 8.0 8.0 8.0 8.0 8.0 8.0 8.0 8.0 8.0 8.0	8.4 2.6 TB 0 0 0 0 0 0	31t LONG 9 9 9 9 1N 6 1 7 5 LONG 17	LG 54 55 55 58	2 6 0 0 0 0 0 0 0 0 0 0 0 0 0 0 0 0 0 0
TEAM OPPONENTS * INTERCEPTIONS A. Adams TEAM OPPONENTS * PUNTING S. Martin R. Santoso TEAM OPPONENTS * PUNT RETURNS T. Kennedy B. Powell	87 NO. 1 2 NO. 11 9 20 14 RET 2 1	63 Y YDS 461 408 869 597 FC 2 1	793 9 9 6 41.9 45.3 43.5 42.6 YDS 17 7	AVG 9.0 9.0 9.0 8.0 8.0 38.0	8.4 2.6 0 0 0 0 0 0 0 0 0 0 0	31t LONG 9 9 9 9 9 9 1N 6 1 7 5 5 LONG 17 7 7	LG 54 55 55 58	2 6 0 0 8 0 0 0 0 0 0 0 0 0 0 0 0 0 0 0 0
TEAM OPPONENTS * INTERCEPTIONS A. Adams TEAM OPPONENTS * PUNTING S. Martin R. Santoso TEAM OPPONENTS * PUNT RETURNS T. Kennedy B. Powell T. Lewis	87 NO. 1 2 NO. 11 9 20 14 RET 2 1 1	63 Y YDS 461 408 869 597 FC 2 1 0	793 9 9 6 41.9 45.3 43.5 43.5 42.6 YDS 17 7 4	AVG 9.0 9.0 9.0 8.0 8.0 38.0	TB 0 0 0 0 0 0 0 0 0 0 0 0	31t LONG 9 9 9 9 9 9 9 1N 6 1 7 5 5 LONG 17 7 4	LG 54 55 55 58	2 6 0 0 8 0 0 0 0 0 0 0 0 0 0 0 0 0 0 0 0
TEAM OPPONENTS * INTERCEPTIONS A. Adams TEAM OPPONENTS * POINTING S. Martin R. Santoso TEAM OPPONENTS * POINT RETURNS T. Kennedy B. Powell T. Lewis J. Agnew	87 NO. 1 8 NO. 11 9 20 14 RET 2 1 1 3	63 Y 461 408 869 597 FC 2 1 0 1	793 05 9 9 66 41.9 45.3 42.6 43.5 42.6 YDS 17 7 4 2	13 AVG 9.0 9.0 9.0 8.0 NET 38.0 38.0 38.0 38.0 38.0 38.0 40.5 AV 7. 4. 0	TB 0 0 0 0 0 0 7 0 0 7 7	31t LONG 9 9 9 9 1N 6 1 7 5 LONC 17 7 4 4 4	LG 54 55 55 58	2 6 0 0 8 0 0 0 0 0 0 0 0 0 0 0 0 0 0 0 0
TEAM OPPONENTS * INTERCEPTIONS A. Adams TEAM OPPONENTS * PUNTING S. Martin R. Santoso TEAM OPPONENTS * PUNT RETURNS T. Kennedy B. Powell T. Lewis	87 NO. 1 2 NO. 11 9 20 14 RET 2 1 1	63 Y YDS 461 408 869 597 FC 2 1 0	793 9 9 6 41.9 45.3 43.5 43.5 42.6 YDS 17 7 4	AVG 9.0 9.0 9.0 8.0 8.0 38.0	TB 0 0 0 0 0 0 0 7 7 3	31t LONG 9 9 9 9 9 9 9 1N 6 1 7 5 5 LONG 17 7 4	LG 54 55 55 58	2 6 70 0 0 8 0 0 0 0 0 0 0 0 0 0 0 0 0 0 0
TEAM OPPONENTS * INTERCEPTIONS A. Adams TEAM OPPONENTS * PUNTING S. Martin R. Santoso TEAM OPPONENTS * PUNT RETURNS T. Kennedy B. Powell T. Lewis J. Agnew TEAM OPPONENTS	87 NO. 1 1 2 NO. 1 9 20 14 RET 2 1 1 3 3 7 13	63 Y YDS 461 408 869 597 FC 2 1 0 1 4 5	793 05 9 8 40 41.9 45.3 43.5 42.6 YDS 17 7 4 2 30 109	AVG 9.0 9.0 9.0 9.0 8.0 38.0	TB 0 0 0 0 0 0 0 7 7 3	31t LONG 9 9 9 1N 6 1 7 5 LONI 17 7 4 4 4 17 23	LG 54 55 55 58	2 6 70 0 8 0 0 0 0 0 0 0 0 0 0 0 0 0 0 0 0
TEAM OPPONENTS * INTERCEPTIONS A. Adams TEAM OPPONENTS * PONTING S. Martin R. Santoso TEAM OPPONENTS * PUNT RETURNS T. Kennedy B. Powell T. Lewis J. Agnew TEAM OPPONENTS * KICKOFF RETURNS * KICKOFF RETURNS	87 NO. 1 1 2 NO. 1 9 20 14 RET 2 1 1 3 7 13 NO.	63 Y YDS 461 408 869 597 FC 2 1 FC 2 1 0 0 1 4 5 Y	793 05 9 8 41.9 45.3 43.5 42.6 YDS 17 7 42 30 109 05	AVG 9.0	TB 0 0 0 0 0 0 0 7 7 3	31t LONG 9 9 9 1N 6 1 7 5 LONG 17 7 4 4 4 17	LG 54 55 55 58	2 6 70 0 8 0 0 0 0 0 0 0 0 0 0 0 0 0 0 0 0
TEAM OPPONENTS * INTERCEPTIONS A. Adams TEAM OPPONENTS * PUNTING S. Martin R. Santoso TEAM OPPONENTS * PUNT RETURNS T. Kennedy B. Powell TEAM OPPONENTS * KICKOFF RETURNS J. Agnew KICKOFF RETURNS J. Agnew B. Powell B. Powell	87 NO. 1 1 2 NO. 11 9 20 14 RET 2 1 1 3 7 13 NO. 5 3	63 YDS 461 408 869 597 FC 2 1 0 1 1 4 5 597 1 6 597 1 1 5 597 1 1 5 597 1 1 5 597 1 5 597 597 1 597 597 1 597 597 597 597 597 597 597 597 597 597	793 9 9 8 41.9 45.3 43.5 43.5 43.5 43.5 43.5 17 7 4 43.5 17 7 4 2 30 109 55 44	13 12 AVG 9.0 9.0 9.0 9.0 8.0 NET 38.0 38.0 38.0 40.5 6 7. 4. 0 25.0 48.0 25.0	TB 0 0 0 0 0 0 0 7 7 3	31t LONG 9 9 9 1N 6 1 7 5 LONG 17 7 4 4 4 17 7 4 4 4 17 23 2 LONG 47 31	LG 54 55 55 58	2 6 70 0 8 0 0 0 0 0 0 0 0 0 0 0 0 0 0 0 0
TEAM OPPONENTS * INTERCEPTIONS A. Adams TEAM OPPONENTS * PUNTING S. Martin R. Santoso TEAM OPPONENTS * PUNT RETURNS T. Kennedy B. Powell T. Lewis J. Agnew TEAM OPPONENTS * KUCKOFF RETURNS J. Agnew B. Powell T. Kennedy	87 NO. 1 1 2 8 20 14 RET 2 1 1 3 7 7 13 NO. 5 3 3 2	63 YDS 461 408 869 597 FC 2 1 0 1 1 4 5 YI 1 4 5 YI 1 1 4 5 4	793 05 9 9 41.9 45.3 43.5 42.6 YDS 17 7 4 2 30 109 05 44 0	113 12 AVG 9.0 9.0 9.0 9.0 8.0 NET 38.0 38.0 38.0 40.5 4.0 0 4.0 25.0 18.0 20.0 20.0	TB 0 0 0 0 0 0 0 7 7 3	31t LONG 9 9 9 9 9 9 1N 6 1 7 5 5 LONG 17 7 4 4 4 177 23 LONG 47 31 21	LG 54 55 55 58	2 6 70 0 0 0 0 0 0 0 0 0 0 0 0 0 0 0 0 0
TEAM OPPONENTS * INTERCEPTIONS A. Adams TEAM OPPONENTS * PUNTING S. Martin R. Santoso TEAM OPPONENTS * PUNT RETURNS T. Kennedy B. Powell T. Lewis J. Agnew KICKOFF RETURNS J. Agnew B. Powell T. Kennedy B. Powell T. Kennedy T. Kenned	87 NO. 1 1 2 8 0 14 RET 2 1 1 3 7 13 NO. 5 3 3 2 10	63 Y YDS 461 408 869 597 FC 1 0 1 1 4 5 7 1 1 4 5 7 1 2 2 2 2 2 2 2 2 2 2 2 2 2 2 2 2 2 2	793 9 9 9 9 8 41.9 42.5 445.3 445.3 445.3 445.3 445.3 445.3 445.3 445.3 445.3 445.3 17 7 4 42.6 109 109 109 109 109 109 109 109	13 13 AVG 9.0 9.0 9.0 8.0 8.0 38.0 38.0 40.5 36.0 20.0 20.0 21.9 30.0	TB 0 0 0 0 0 0 0 7 7 3	31t LONG 9 9 9 9 9 9 1N 6 1 7 5 5 LONG 17 7 4 4 4 17 7 23 LONG 47 31 21 247	LG 54 55 55 58	2 6 7 0 0 0 0 0 0 0 0 0 0 0 0 0 0 0 0 0 0
TEAM OPPONENTS * INTERCEPTIONS A. Adams TEAM OPPONENTS * PUNTING S. Martin R. Santoso TEAM OPPONENTS * PUNT RETURNS I. Kennedy B. Powell T. Lewis J. Agnew KICKOFF RETURNS J. Agnew B. Powell T. Kennedy B. Powell C. Kennedy B. Kennedy B. Powell C. Kennedy B. Kennedy B. Kennedy B. Kennedy B. Kennedy B. Ke	87 NO. 1 1 2 NO. 11 9 20 14 RET 2 1 1 3 7 13 NO. 5 3 3 2 10 5	63 YDS 461 408 869 597 FC 2 1 0 1 4 5 57 YI 1 4 5 5 YI 1 2 1 1 2 2 1 1	793 9 9 9 9 9 9 9 9 9 4 4 5 4 4 5 4 4 2 5 7 7 4 4 2 6 7 7 4 4 2 5 1 7 7 4 2 2 1 1 1 1 1 1 1 1 1 1	13 13 AVG 9.0 9.0 9.0 9.0 8.0 38.0 38.0 40.5 5.0 18.0 20.0 21.9 22.0	3.4 2.6 0 0 0 7 3 3 4	31t LONG 9 9 9 9 1N 6 1 7 5 5 LONG 17 7 5 LONG 17 7 4 4 4 17 23 LONG 47 31 21 23 8	LG 54 55 55 58	2 6 70 0 8 0 0 0 0 0 0 0 0 0 0 0 0 0 0 0 0
TEAM OPPONENTS * INTERCEPTIONS A. Adams TEAM OPPONENTS * POINTNG S. Martin R. Santoso TEAM OPPONENTS * PUNT RETURNS T. Kennedy B. Powell T. Lewis J. Agnew TEAM OPPONENTS * KICKOFF RETURNS J. Agnew B. Powell T. Kennedy FEAL OPPONENTS * FIELD GOALS	87 NO. 1 1 2 NO. 11 9 20 14 RET 2 1 1 3 7 7 13 NO. 5 3 2 10 5 1-19	63 YOS 461 408 869 597 FC 2 1 0 1 4 5 5 7 1 1 1 2 5 4 2 1 2 1 2 1 2 1 2 1 2 1 2 1 2 2 2 1 2 2 2 2 2 2 2 2 2 2 2 2 2	793 9 9 8 AVG 41.9 45.3 49.5 49.5 49.5 49.5 49.5 7 7 7 4 2 30 109 05 5 5 4 4 0 109 109 109 109 109 109 109 109 109 1	 13 16 17 16 17 18 18 19 10 1	3.4 2.6 0 0 0 7 3 3 4	31t LONG 9 9 9 9 9 9 9 9 9 1 1 7 5 LONG 17 7 4 4 17 7 23 1 17 7 4 47 31 21 23 40 47 31 23 40 47 31 23 24 24 38	LG 54 55 55 58	2 6 70 0 0 0 0 0 0 0 0 0 0 0 0 0 0 0 0 0
TEAM OPPONENTS * INTERCEPTIONS A. Adams TEAM OPPONENTS * PUNTING S. Martin R. Santoso TEAM OPPONENTS * PUNT RETURNS T. Kennedy B. Powell T. Lewis J. Agnew REAM OPPONENTS * KICKOFF RETURNS J. Agnew B. Powell T. Kennedy TEAM OPPONENTS * FIELD GOALS M. Prater	87 NO. 1 1 2 NO. 11 3 20 14 RET 2 1 1 3 7 7 3 8 0 10 5 5 3 2 0 0 0 0 0 0	63 YDS 461 408 869 597 FC 2 1 0 1 1 1 1 1 2 20 2 1 1 1 1 1 1 1 1 1 1 1 1 1	793 9 9 8 41.9 45.3 44.5 44.5 42.6 7 7 7 4 2 30 109 25 4 4 0 0 109 25 4 4 0 0 109 25 4 4 0 0 109 25 4 4 0 0 109 25 4 4 109 25 109 109 109 109 109 109 109 109 109 109	13 12 AVG 9.0 9.0 9.0 9.0 9.0 8.0 38.0 38.0 38.0 40.5 40.5 40.5 AN 8.0 40.5 40.5 AN 8.0 20.0 20.0 20.0 30.39 0/0	3.4 2.6 0 0 0 7 3 3 4	31t LONG 9 9 9 9 9 9 9 9 9 1N 6 1 7 7 5 LONG 47 31 21 47 33 8 40-49 1/1	LG 54 55 58 58 3	2 6 7 0 0 0 0 0 0 0 0 0 0 0 0 0 0 0 0 0 0
TEAM OPPONENTS * INTERCEPTIONS A. Adams TEAM OPPONENTS * POINTNG S. Martin R. Santoso TEAM OPPONENTS * PUNT RETURNS T. Kennedy B. Powell T. Lewis J. Agnew TEAM OPPONENTS * KICKOFF RETURNS J. Agnew B. Powell T. Kennedy FEAL OPPONENTS * FIELD GOALS	87 NO. 1 2 NO. 11 9 20 14 RET 2 1 14 8 7 7 3 8 0 5 5 3 2 2 10 5 9 0/0 0/0	63 YOS 461 408 869 597 FC 2 1 0 1 4 5 5 7 1 1 1 2 5 4 2 1 2 1 2 1 2 1 2 1 2 1 2 1 2 2 2 1 2 2 2 2 2 1 2 2 2 2 2 2 2 2 2 2 2 2 2	793 9 9 8 6 7 7 4 42.5 4 42.6 4 42.6 7 7 7 4 2 300 90 90 90 90 90 90 90 90 90 90 90 90 9	13 12 AVG 9.0 9.0 8.0 NET 38.0 38.0 38.0 40.5 38.0 40.5 4.0 25.0 1.0 8.0 25.0 12.9 22.0 30.9 20.0 21.9 21.9 21.9 21.9 20.0 21.9 21.9 21.9 0/0 1/1	3.4 2.6 0 0 0 7 3 3 4	31t LONG 9 9 9 9 9 9 9 9 9 1 1 7 5 LONG 17 7 4 4 17 7 23 1 17 7 4 47 31 21 23 40 47 31 23 40 47 31 23 24 24 38	LG 54 55 58 58 3	2 6 7 0 0 0 0 0 0 0 0 0 0 0 0 0 0 0 0 0 0
TEAM OPPONENTS * INTERCEPTIONS A. Adams TEAM OPPONENTS * PUNTING S. Martin R. Santoso TEAM OPPONENTS * PUNT RETURNS T. Kennedy B. Powell T. Lewis J. Agnew TEAM OPPONENTS * KICKOFF RETURNS J. Agnew B. Powell T. Kennedy B. Powell T. Kennedy TEAM OPPONENTS * FIELD GOALS M. Prater R. Santoso	87 NO. 1 2 NO. 11 9 20 14 14 2 1 1 3 7 7 13 NO. 5 5 5 5 5 5 5 5 5 5 5 5 5 5 0/0 0/0 0/0	63 YDS 461 408 869 597 FC 2 2 1 0 1 4 5 YI 1 1 2 0 1 1 2 2 2 2 2 2 2 2 2 2 2 2 2	793 9 9 8 8 8 4 4 5 3 4 4 5 5 4 4 5 5 4 4 5 5 109 00 5 5 5 4 4 0 109 00 5 2 9 109 00 5 5 5 109 109 109 109 109 109 109 109 109 109	13 12 AVG 9.0 9.0 8.0 NET 38.0 38.0 38.0 40.5 AN 8 7.7 40.5 AN 25.0 20.0 20.0 21.0 20.0 20.0 21.0 30.39 0/0 1/1 1/2 1/2	3.4 2.6 TB 0 0 0 0 0 0 0 0 0 0 0 0 0 0 0 0 0 0	31t LONG 9 9 9 9 9 9 9 9 9 9 9 9 9 9 7 5 LONG 17 7 4 4 4 17 7 23 121 47 38 40-49 9 1/1 1/1	LG 54 55 58 58 58	2 6 7 0 0 0 0 0 0 0 0 0 0 0 0 0 0 0 0 0 0

M, Prater (-) (496) (236, 616) R, Santoso (-) (496) (236, 616) (376) (-) (-) OPP: (436) (506, 276, 396) (37WR, 236)

2-Pt Conv: Z. Zenner O TM 0-1 OPP 1-2

SACKS: F. Jones 1.0, R. Okwara 1.0, TM 2.0, OPP 13.0 FUM/LOST: J. Johnson 2/1, T. Fulgham 1/1, J. Agnew 1/0, B. Powell 1/0, T. Kennedy 1/0, TM 6/2, OPP 5/3

* PASSING	ATT	CMP	YDS	CMP%	YDS/ATT	TD	TD%	INT	INT%	LONG	SACK/	LOST	RATING
D. Fales	41	20	310	48.8	7.6	1	2.4	1	2.4	48	9/	86	72.2
J. Johnson	28	14	156	50.0	5.6	0	0.0	1	3.6	23	1/	7	52.1
M. Stafford	19	12	137	63.2	7.2	1	5.3	0	0.0	32	0/	0	102.3
T. Savage	3	2	40	66.7	13.3	0	0.0	0	0.0	24	3/	19	109.7
TEAM	91	48	643	52.7	7.1	2	2.2	5	2.2	48	13/	112	73.6
OPPONENTS	95	63	793	66.3	8.3	6	6.3	1	1.1	31 t	3/	55	108.8







LIONS 2019 PRESEASON DEFENSIVE STATS

2019 PRESEASON DETROIT LIONS DEFENSIVE STATS

	(THROUGH WEEK 4)											
POS.	PLAYER		SOLO	ASST.	TOTAL	TFL	SACKS/YDS.	QBH	FR	FF	INT./YDS.	PD
CB	Oruwariye, Amani		12	1	13	0	0.0/0	0	0	0	0/0	3
S	Harris, Will		10	1	11	0	0.0/0	0	1	0	0/0	1
S	Killebrew, Miles		9	2	11	2	0.0/0	0	0	0	0/0	0
LB	Pittman, Anthony		6	5	11	1	0.0/0	2	0	0	0/0	0
S	Moore, C.J.		7	3	10	0	0.0/0	0	0	0	0/0	2
CB	Ford, Mike		7	2	9	0	0.0/0	0	0	0	0/0	0
LB	Reeves-Maybin, Jalen		8	0	8	2	0.0/0	1	0	0	0/0	1
DE	Wynn, Jonathan		6	2	8	2	0.0/0	0	0	0	0/0	0
DT	Strong, Kevin		5	2	7	0	0.0/0	1	0	0	0/0	0
DT	Jones, Fredrick		4	3	7	0	1.0/0	1	0	0	0/0	0
S	Adams, Andrew		6	0	6	0	0.0/0	0	0	0	1/9	2
S	Wilson, Tavon		6	0	6	0	0.0/0	0	0	0	0/0	0
CB	Chachere, Andre		5	1	6	1	0.0/0	0	0	0	0/0	0
DB	Walker, Tracy		5	1	6	0	0.0/0	0	0	0	0/0	0
DE	Okwara, Romeo		5	0	5	1	1.0/7	2	0	1	0/0	0
CB	Agnew, Jamal		4	1	5	0	0.0/0	0	0	0	0/0	1
LB	Lamar, Tre		4	1	5	0	0.0/0	0	0	0	0/0	0
CB	Alston, Johnathan		3	2	5	0	0.0/0	0	0	0	0/0	0
DB	Diggs, Quandre		3	2	5	0	0.0/0	0	1	0	0/0	0
LB	Tavai, Jahlani		3	2	5	0	0.0/0	0	0	0	0/0	0
LB	Carney, Malik		3	1	4	0	0.0/0	0	0	0	0/0	0
CB	Coleman, Justin		3	1	4	0	0.0/0	0	0	1	0/0	0
DT	Johnson, P.J.		3	0	3	0	0.0/0	1	0	0	0/0	0
DE	Loewen, Mitchell		3	0	3	0	0.0/0	2	0	0	0/0	0
CB	Virgin, Dee		3	0	3	0	0.0/0	0	0	0	0/0	2
DT	Atkins, John		2	1	3	0	0.0/0	1	0	0	0/0	0
DE	Lee, Eric		2	1	3	1	0.0/0	0	0	0	0/0	0
DT	Daniels, Mike		1	1	5	0	0.0/0	0	0	0	0/0	0
LB	Dooley, Garret		1	1	2	0	0.0/0	0	0	0	0/0	0
LB	Jones, Christian		1	1	2	0	0.0/0	0	0	0	0/0	0
DT	Kilgo, Darius		1	0	1	0	0.0/0	0	0	0	0/0	1
CB	Melvin, Rashaan		1	0	1	0	0.0/0	0	0	0	0/0	0
DT	Smith, Ray		1	0	1	0	0.0/0	0	0	0	0/0	0
S	Washington, Charles		1	0	1	0	0.0/0	0	0	0	0/0	0
DT	Robinson, A'Shawn		0	1	1	0	0.0/0	0	0	0	0/0	0
CB	Slay, Darius		0	1	1	0	0.0/0	0	0	0	0/0	2
	TOTALS		144	40	184	10	2.0/7	11	5	5	1/9	15
	2019 PRESEASON LIONS SPECIAL						DEF	ENSIVE	SCORE	S		
POS.	PLAYER	TKIS.	ASST.	TOTAL		T (0)						
S	Wilson, Tavon	3	0	3	FR	(1)	(7:45) (Shotgun) J.					to
TE	Cunningham, Jerome	5	0	5			HST 19 for 4 yards					
TE	Thomas, Logan	5	0	5			RECOVERED by DET- yards. @ HOU (08/)		s at He	of 19. V	I.Harris for 19	
S	Washington, Charles	1	1	5	Co	fety (O)						
RB	Zenner, Zach	2	0	2	38	iety (U)		l teams	ם סדם י			
FB	Bawden, Nick	1	0	1	50	(1) ខា	Martin kicks 66 vard				-1 V Poldon to	DUE
LB	Dooley, Garret	1	0	1	rn.							
WR	Duhart, Jonathan	0	1	1	18 for 19 yards (C.Moore). FUMBLES (C.Moore), RECOVERED by DET-W.Harris at BUF 18. W.Harris to BUF 18 for no gain							ыy
S	Killebrew, Miles	0	1	1			Johnson). vs. BUF (08			- 20 10		
WR	Lacy, Chris	1	0	1								
S	Moore, C.J.	1	0	1								
LS	Muhlbach, Don	1	0	1								
LB	Reeves-Maybin, Jalen	1	0	1								
Р	Santoso, Ryan	1	0	1	_							
	TOTALS	17	3	20								

Preseason defensive and special teams statistics are based on press box statistics.



42





ROSTER/GAME-BY-GAME STARTERS

					OFFENSE	:						
DATE	OPPONENT	WR	LT	LG	C	RG	RT	TE	QB	RB	FB	OL
8/8	New England	A.Jones/ J.Kearse/ B.Powell	T.Decker	K.Wiggins	F.Ragnow	G.Glasgow	R.Wagner	J.James	T.Savage	C.Anderson		
8/17	at Houston	C.Lacy/ T.Lewis/ T.Hockenson	T.Decker	J.Dahl	F.Ragnow	G.Glasgow	R.Wagner	J.James	J.Johnson	K.Johnson		
8/23	Buffalo	K.Golladay/ J.James/ N.Bawden/ K.Johnson/ M.Jones Jr.	T.Decker	J.Dahl	F.Ragnow	G.Glasgow	R.Wagner		M.Stafford	_		

				DEFENSE					
DATE	OPPONENT	DE	DT	OLB	MLB	CB	SS	FS	S
8/8	New England		J.Atkins/ D.Kilgo/ R.Okwara	E.Lee/ J.Tavai/ J.Reeves- Maybin		J.Coleman/ T.Wilson/ M.Killebrew/ D.Slay/ T.Walker			
8/17	at Houston	R.Okwara	F.Jones/ A.Robinson	C.Jones/ D.Kennard/ T.Walker	J.Tavai	Q.Diggs/ D.Slay	R.Melvin	J.Coleman	
8/23	Buffalo	A.Robinson	M.Daniels/ D.Harrison Sr.	D.Kennard/ C.Jones	J.Davis/ J.Tavai	R.Melvin/ D.Slay	Q.Diggs	T.Walker	







GAME-BY-GAME OFFENSE

2019 PR	ESEASON LIONS GAME-BY	-GAME OFFENSE		
	08/08	08/17	08/23	08/29
		a		a
	NE	HÕU	BUF	CLE
FIRST DOWNS				
Total	8	18	19	
Rushing	1	3	7	
Passing	5	13	9	
Penalty	2	2	3	
THIRD DOWNS	L	L	J	
Attempts	11	11	13	
Converted	2	1	2	
Percentage	18.2%	9.1%	15.4%	
TOT. OFFENSE			017	
Net Yards	93	388	317	
Plays	40	61	67	
Avg./Play	2.3	6.4	4.7	
RUSHING				
Net Yards	72	90	105	
Rush. Att.	14	22	28	
Avg./Att.	5.1	4.1	3.8	
PASSING				
Net Yards	21	298	212	
Attempts	17	37	37	
Completions	7	21	20	
Intercepted	1	1	0	
Gross Yards	102	311	230	
Sacked	9.0	2.0	2.0	
Yards Lost	81	13	18	
ADVANCES				
Rushes	14	22	28	
Completions	7	21	20	
Fotals	21	43	48	
PENALTIES	LI	40	40	
	5	8	9	
Number	52	97	81	
Yards	20	97	81	
FUMBLES				
Number	1	3	2	
Lost	0	1	1	
SCORING				
Points	3	23	20	
TD Rushing	0	1	1	
TD Passing	0	1	1	
TD KO Returns	0	0	0	
TD Punt Returns	0	0	0	
TD Sp. Teams	0	0	0	
TD Def. Returns	0	1	0	
G Attempts	1	1	2	
G Made	1	1	2	
Safety	0		0	
	-	_	-	







GAME-BY-GAME DEFENSE

2019	PRESEASON LIONS GAME-B	Y-GAME DEFENSE		
	08/08	08/17	08/23	08/29
	00/00	8	00/20	00/20
	NE	HOU	BUF	CLE
FIRST DOWNS		1100	501	OLL
Total	26	22	22	
Rushing	7	7	7	
Passing	18	13		
5			4	
Penalty	1	2	4	
THIRD DOWNS				
Attempts	17	15	10	
Converted	9	6	4	
Percentage	52.9%	40.0%	40.0%	
TOT. OFFENSE				
Net Yards	459	410	350	
Plays	79	72	57	
Avg./Play	5.8	5.7	6.1	
RUSHING				
Net Yards	133	168	147	
Rush. Att.	40	38	32	
Avg./Att.	3.3	4.4	4.6	
PASSING				
Net Yards	326	242	203	
Attempts	38	33	24	
Completions	26	20	17	
Intercepted	0	1		
Gross Yards	326	249	218	
Sacked	1.0	1.0	1.0	
Yards Lost	0	7	1.0	
ADVANCES	U	1	10	
Rushes	10	20		
Completions	40 26	38 20	32 17	
	66	58	49	
Totals	00	38	49	
PENALTIES				
Number	12	9	12	
Yards	135	107	106	
FUMBLES		_		
Number	0	1	4	
Lost	0	1	2	
SCORING				
Points	31	30	24	
TD Rushing	1	1	2	
TD Passing	3	2	1	
TD KO Returns	0	0	0	
TD Punt Returns	0	0	0	
TD Sp. Teams	0	0	0	
TD Def. Returns	0	0	0	
FG Attempts	2	3	1	
	1	3	1	
FG Made	1	U U	1	





Z

INDIVIDUAL SINGLE-GAME HIGHS

		9 PRESEASON LIONS INDIVIDUAL SINGL		
Passes Attempted	19	David Fales	at Texans	8/17
		Matthew Stafford	vs. Bills	8/23
Passes Completed	12	David Fales	at Texans	8/17
		Matthew Stafford	vs. Bills	8/23
Passing Yards	226	David Fales	at Texans	8/17
Touchdown Passes	1	David Fales	at Texans	8/17
		Matthew Stafford	vs. Bills	8/23
Pass Receptions	3	Travis Fulgham	at Texans	8/17
		Brandon Powell	at Texans	8/1
		Danny Amendola	vs. Bills	8/23
		T.J. Hockenson	vs. Bills	8/23
Receiving Yards	60	Andy Jones	at Texans	8/17
Touchdown Receptions	1	Zach Zenner	at Texans	8/17
		Ty Johnson	vs. Bills	8/23
Rushing Yards	34	Mark Thompson	vs. Bills	8/23
Rushing Attempts	8	C.J. Anderson	vs. Bills	8/23
		Mark Thompson	vs. Bills	8/23
Rushing Touchdowns	1	Mark Thompson	at Texans	8/17
0		Mark Thompson	vs. Bills	8/23
Yards From Scrimmage	60	Andy Jones	at Texans	8/17
Combined Net Yards	76	Brandon Powell	at Texans	8/17
Interceptions Made	1	Andrew Adams	at Texans	8/17
INT Return Yards	9	Andrew Adams	at Texans	8/17
Sacks	1.0	Fredrick Jones	vs. Patriots	8/8
		Romeo Okwara	at Texans	8/17
Punts	4	Sam Martin	vs. Patriots	8/8
		Ryan Santoso	vs. Patriots	8/8
		Sam Martin	at Texans	8/17
Punt Returns	2	Jamal Agnew	vs. Bills	8/23
Punt Return Yards	17	Tom Kennedy	vs. Bills	8/23
Kickoff Returns	2	Jamal Agnew	at Texans	8/17
	-	Brandon Powell	at Texans	8/17
		Jamal Agnew	vs. Bills	8/23
Kickoff Return Yards	71	Jamal Agnew	vs. Bills	8/23
Field Goals Attempted	2	Matt Prater	vs. Bills	8/23
Field Goals Made	2	Matt Prater	vs. Bills	8/23
	-	2019 PRESEASON DETROIT LIONS LONG		5/20
Run From Scrimmage	17	Ty Johnson	vs. Patriots	8/8
Touchdown Run	1	Mark Thompson	at Texans	8/17
	1	Mark Thompson	vs. Bills	8/23
Pass Reception	48	Andy Jones	at Texans	8/17
Touchdown Reception	11	Ty Johnson	vs. Bills	8/23
Interception Return	9	Andrew Adams	at Texans	8/1
Punt Return	17	Tom Kennedy	vs. Bills	8/23
Kickoff Return	47	Jamal Agnew	vs. Bills	8/23
	55		vs. Bills vs. Patriots	8/8
Punt Field Cool		Ryan Santoso		8/8
Field Goal	61	Matt Prater	vs. Bills	8/23







OPPONENTS INDIVIDUAL SINGLE-GAME HIGHS

		RESEASON OPPONENTS INDIVIDUAL SIN		
Passes Attempted	25	Joe Webb III	at Texans	8/17
Passes Completed	14	Jarrett Stidham	vs. Patriots	8/8
		Joe Webb III	at Texans	8/17
Passing Yards	186	Joe Webb III	at Texans	8/17
Touchdown Passes	2	Brian Hoyer	vs. Patriots	8/8
Pass Receptions	6	Jakobi Meyers	vs. Patriots	8/8
Receiving Yards	69	Jakobi Meyers	vs. Patriots	8/8
Touchdown Receptions	2	Jakobi Meyers	vs. Patriots	8/8
Rushing Yards	84	Buddy Howell	at Texans	8/17
Rushing Attempts	22	Nick Brossette	vs. Patriots	8/8
Rushing Touchdowns	1	Nick Brossette	vs. Patriots	8/8
		Buddy Howell	at Texans	8/17
		Isaiah McKenzie	vs. Bills	8/23
		Devin Singletary	vs. Bills	8/23
Yards From Scrimmage	84	Buddy Howell	at Texans	8/17
Combined Net Yards	84	Buddy Howell	at Texans	8/17
Interceptions Made	1	John Simon	vs. Patriots	8/8
		Derrick Baity Jr.	at Texans	8/17
INT Return Yards	9	John Simon	vs. Patriots	8/8
Sacks	2.0	Derek Rivers	vs. Patriots	8/8
Punts	5	Corey Bojorquez	vs. Bills	8/23
Punt Returns	4	Braxton Berrios	vs. Patriots	8/8
Punt Return Yards	35	Braxton Berrios	vs. Patriots	8/8
Kickoff Returns	2	Andre Roberts	vs. Bills	8/23
Kickoff Return Yards	38	Tyron Johnson	at Texans	8/17
Field Goals Attempted	3	Ka'imi Fairbairn	at Texans	8/17
Field Goals Made	3	Ka'imi Fairbairn	at Texans	8/17
		2019 PRESEASON OPPONENTS LONGES	ST PLAYS	
Run From Scrimmage	27	Frank Gore	vs. Bills	8/23
Touchdown Run	9	Devin Singletary	vs. Bills	8/23
Pass Reception	31	Vyncint Smith	at Texans	8/17
		T.J. Yeldon	vs. Bills	8/23
Touchdown Reception	31	Vyncint Smith	at Texans	8/17
Interception Return	9	John Simon	vs. Patriots	8/8
Punt Return	23	Ray-Ray McCloud III	vs. Bills	8/23
Kickoff Return	38	Tyron Johnson	at Texans	8/17
Punt	58	Corey Bojorquez	vs. Bills	8/23
Field Goal	50	Ka'imi Fairbairn	at Texans	8/17
i				





PRESEASON GAME 1 Patriots 31, Lions 3 August 8, 2019 • Ford Field • 57,414

13

0

8

0

3 _

3



		and Patriots ons		
NE –	M.Harris 14 yd. pass from B.Hoy 2:37)	/er (S.Gostkowski	kick) (6-47,	DET
NE –	J.Meyers 3 yd. pass from B.Hoy 7:51)	er (S.Gostkowski	kick) (13-87,	NE
NE – NE –	N.Brossette 1 yd. run (J.Stidhan			NE
	5:16) S.Gostkowski 23 yd. Field Goal I			Det
	R.Santoso 37 yd. Field Goal (8-5 STATISTICS	51, 4:41) PATRIOTS	LIONS	NE
	owns		8	
	let Yards		93	
	s/Net Yards ssing		14/72 21	DET
	ttempts/Completions		17/7	NE
	tercepted		1	
	d/Yards Lost		9/81 8/46.0	Det
	Average ies/Yards		6/40.0 5/52	NE
	es/Lost		1/0	Det
Posses	ssion Time	38:46	21:14	NE

RUSHING

_

31

3

- DET T. Johnson 3-22; M. Thompson 4-21; T. Savage 1-15; Z. Zenner 3-13; C. Anderson 2-2; D. Fales 1-(-1)
- NE N. Brossette 22-66, TD; B. Bolden 12-41; J. Stidham 4-16; G. Olszewski 1-7; A. Beck 1-3

RECEIVING

- DET T. Kennedy 1-29; B. Powell 2-27; A. Traylor 2-20; J. James 1-16; C. Lacy 1-10
- NE J. Meyers 6-69, 2 TDs; B. Berrios 3-45; M. LaCosse 2-37; N. Harry 2-36; M. Harris 3-27, TD; D. Inman 2-23; R. Davis 1-22; B. Bolden 2-19; B. Watson 1-14; G. Olszewski 1-13; P. Dorsett 1-11; R. Izzo 1-5; J. Johnson 1-5

PASSING

- DET D. Fales 14-5-62, O TDs, 1 INT; T. Savage 3-2-40, O TDs, O INT
- NE J. Stidham 24-14-179, TD, O INT; B. Hoyer 14-12-147, 2 TDs, O TNT

INTERCEPTIONS

- DET None NE - J. Simon 1
- DET F. Jones 1.0
- NE D. Rivers 2.0; C. Winovich 1.5; J. Bentley 1.0; S. Calhoun 1.0; J. Collins 1.0; D. Shelton 1.0; B. Cowart 0.5; T. Hall 0.5; N. Thurman 0.5

SACKS

- FIELD GOALS
- DET R. Santoso(37)
- NE S. Gostkowski37WR (23)







PRESEASON GAME 2 Texans 30, Lions 23 August 17, 2019 • NRG Stadium • 71,283



Detroit Lions	0
Houston Texans	10
HOU – D.Hopkins 4 yd. pass from D.Watson (K.Fairbairn kick) (11-75, 5:33)	Det
HOU – K.Fairbairn 50 yd. Field Goal (7-18, 2:07)	ULI
DET – M.Prater 49 yd. Field Goal (5-50, 2:31)	
DET – W.Harris 19 yd. fumble return (M.Prater kick)	HOU
HOU – V.Smith 31 yd. pass from J.Webb (K.Fairbairn kick) (4-50, 1:05)	
HOU – K.Fairbairn 27 yd. Field Goal (7-44, 3:28)	
DET – Z.Zenner 5 yd. pass from D.Fales (run failed) (7-94, 3:03)	DET
HOU – G.Howell 1 yd. run (K.Fairbairn kick) (13-82, 6:12)	
DET – M.Thompson 1 yd. run (R.Santoso kick) (6-75, 2:06)	
HOU – K.Fairbairn 39 yd. Field Goal (5-15, 1:04)	нои
TEAM STATISTICS LIONS TEXANS	
First Downs 18 22	
Total Net Yards	
Rushes/Net Yards	
	DET
Pass Attempts/Completions 37/21 33/20	нои
Had Intercepted I	лоо
Sacked/Yards Lost 2/13 1/7	
Punts/Average	DET
Penalties/Yards	HOU
Fumbles/Lost 3/1 1/1	

Possession Time 25:06

_ RUSHING

23

30

7 _

10

- M. Thompson 5-25, TD; Z. Zenner 3-17; K. Johnson 3-16; T - T T. Johnson 4-11; D. Fales 2-11; C. Anderson 2-6; J. Johnson 3-4
- DU B. Howell 15-84, TD; D. Crockett 8-32; J. Ferguson 4-15; K. Higdon Jr. 7-13: J. Webb III 2-12: D. Watson 1-7: T. Jones 1-5

RECEIVING

- ET A. Jones 2-60; B. Powell 3-53; T. Fulgham 3-52; J. Duhart 1-28; T. Kennedy 2-23; T. Hockenson 1-22; I. Nauta 1-17; J. Stockton 1-13; T. Johnson 1-9; C. Lacy 1-8; D. Alexander 1-7; M. Thompson 1-6; Z. Zenner 1-5, TD; N. Bawden 1-4; J. James 1-4
- D. Carter 3-40; S. Mitchell Jr. 3-36; J. Adams 2-33; V. Smith 1-31, TD; C. Hansen 1-21; J. Ferguson 2-19; D. <u> 10 – UC</u> Hopkins 2-17, TD; J. Thomas 2-17; T. Johnson 1-16; D. Fells 1-13; J. Dixon 2-6

PASSING

- T D. Fales 19-12-226, TD, O INT; J. Johnson 18-9-85, O TDs, 1 TNT
- DU J. Webb III 25-14-186, TD, 1 INT; D. Watson 7-5-60, TD, O INT; J. Ta'amu 1-1-3, O TDs, O INT INTERCEPTIONS
- T A. Adams 1
-)U D. Baity Jr. 1

34:54

10

7

6

3

SACKS

- DET R. Okwara 1.0
- HOU W. Mercilus 1.0: G. President 1.0 FIELD GOALS
- DET M. Prater(49)
- HOU K. Fairbairn(50) (27) (39)





PRESEASON GAME 3 Bills 24, Lions 20 August 23, 2019 • Ford Field • 46,839

14

10

10

0

0

7



	Buffalo Bills	0
	Detroit Lions	3
DET –	M.Prater 23 yd. Field Goal (7-22, 3:51)	
BUF –	I.McKenzie 6 yd. run (S.Hauschka kick) (5-81, 2:37)	DET
DET –	T.Johnson 11 yd. pass from M.Stafford (M.Prater kick) (8-72, 3:37)	
BUF –	D.Singletary 9 yd. run (S.Hauschka kick) (8-95, 2:28)	BUF
DET –	M.Prater 61 yd. Field Goal (4-8, 1:09)	
BUF –	S.Hauschka 43 yd. Field Goal (11-55, 5:20)	
BUF –	D.Williams 16 yd. pass from M.Barkley (C.McLaughlin kick) (9-75, 4:11)	DET

DFT – M Thompson 1 vd. run (R Santoso kick) (11-95, 5:00)

	מוונטסט אוטאן (דד כ	JJ, J.UUJ
TEAM STATISTICS	BILLS	LIONS
First Downs	22	19
Total Net Yards	350	317
Rushes/Net Yards	32/147	28/105
Net Passing	203	212
Pass Attempts/Completions	24/17	37/20
Had Intercepted	0	0
Sacked/Yards Lost	1/15	2/18
Punts/Average	5/47.2	6/40.5
Penalties/Yards	12/106	9/81
Fumbles/Lost		2/1
Possession Time		31:06

RUSHING

24

20

- **)ET** M. Thompson 8-34, TD; C. Anderson 8-24; Z. Zenner 4-21; J. Johnson 1-11; T. Johnson 4-9; K. Johnson 2-4; D. Fales 1-2
- **3UF** F. Gore 8-57; L. McCoy 6-37; M. Murphy 7-18; J. Allen 2-17; D. Singletary 1-9, TD; I. McKenzie 1-6, TD; M. Barkley 1-3; T. Jackson 3-(0); T. Yeldon 3-(0)

RECEIVING

- DET T. Hockenson 3-52; D. Amendola 3-30; I. Nauta 1-23; J. Duhart 1-21; C. Anderson 2-17; T. Fulgham 1-15; J. James 1-13; T. Johnson 1-11, TD; C. Lacy 1-11; D. Alexander 1-10; K. Johnson 1-7; M. Jones Jr. 1-7; L. Thomas 1-6; M. Thompson 1-5; A. Traylor 1-2
- BUF T. Yeldon 3-51; Z. Jones 3-46; J. Brown 2-35; R. McCloud III 2-29; K. Towbridge 2-19; D. Williams 3-15, TD; C. Beasley 1-14; K. Carter 1-9

PASSING

- **DET** M. Stafford 19-12-137, TD, O INT; J. Johnson 10-5-71, O TDs, O INT; D. Fales 8-3-22, O TDs, O INT
- M. Barkley 14-12-142, TD, O INT; J. Allen 6-3-49, O TDs, O BUF – INT: T. Jackson 4-2-27. O TDs. O INT INTERCEPTIONS

SACKS

DET - None

BUF - None

- DET None
- BUF D. Lacey 1.0; S. Lawson 1.0

FIELD GOALS

- DET M. Prater(23) (61)
- BUF S. Hauschka(43)





DRIVE CHARTS

2019 PRESEASON

F	PRESEASON WEEK 1: LIONS 3, PATRIOTS 31																						AUC	GUST 8	3, 2019
Ľ	IONS														→ PATRIOTS										
*	RECD	LOST	POSS	OBTAINED	BEGAN	PLAYS	YDS	PEN	NET	1ST	ENDED	GIVEN UP	#	RECD	LOST	POSS	OBTAINED	BEGAN	PLAYS	YDS	PEN	NET	1ST	ENDED	GIVEN UP
1	15:00	11:18	3:42	Kickoff	DET 19	6	37	-10	27	1	DET 46	Punt	1	11:18	08:11	3:07	Punt	NE 19	6	26	-10	16	1	NE 35	Punt
5	08:11	05:39	2:32	Punt	DET 20	4	4	0	4	1	DET 24	Punt	5	05:39	03:02	2:37	Punt	DET 47	6	47	0	47	3	DET 14	Touchdown
3	03:02	01:24	1:38	Kickoff	DET 25	3	7	0	7	0	DET 32	Punt	3	01:24	08:33	7:51	Punt	NE 13	13	102	-15	87	6	DET 3	Touchdown
4	08:33	08:18	0:15	Kickoff	DET 27	1	0	5	5	0	DET 32	Interception	4	08:18	04:28	3:50	Interception	DET 20	7	35	-15	20	5	DET 5	Touchdown
5	04:28	02:24	2:04	Kickoff	DET 25	4	-7	0	-7	1	DET 18	Punt	5	02:24	00:37	1:47	Punt	NE 39	8	52	-10	42	2	DET 19	Missed FG
6	00:37	00:00	0:37	Missed FG	DET 27	1	-13	0	-13	0	DET 27	End Half	6	15:00	12:14	2:46	Kickoff	NE 25	6	34	0	34	2	DET 41	Punt
7	12:14	10:55	1:19	Punt	DET 6	4	19	15	34	2	DET 40	Punt	7	10:55	09:25	1:30	Punt	NE 20	3	9	0	9	0	NE 29	Punt
8	09:25	08:23	1:02	Punt	DET 22	3	3	0	3	0	DET 25	Punt	8	08:23	03:07	5:16	Punt	NE 39	11	71	-10	61	5	DET 1	Touchdown
9	03:07	01:43	1:24	Kickoff	DET 25	3	-9	-5	-14	0	DET 11	Punt	9	01:43	14:08	2:35	Punt	NE 41	7	27	27	54	2	DET 5	Field Goal
10	14:08	12:37	1:31	Kickoff	DET 39	3	7	0	7	0	DET 46	Punt	10	12:37	06:58	5:39	Punt	NE 15	11	55	0	55	3	DET 30	Downs
11	06:58	02:17	4:41	Downs	DET 30	8	46	5	51	3	NE 19	Field Goal	11	02:17	00:29	1:48	Kickoff	NE 25	3	1	-5	-4	0	NE 21	Punt
12	00:29	00:00	0:29	Punt	NE 48	1	-1	0	-1	0	NE 48	End Game													

PF	RESEASON WEEK 2: LIONS 23, TEXANS 30																					- 1	AUG	GUST 1	7, 2019
LI	DNS															► TEXANS									
*	RECD	LOST	POSS	OBTAINED	BEGAN	PLAYS	YDS	PEN	NET	1ST	ENDED	GIVEN UP	*	RECD	LOST	POSS	OBTAINED	BEGAN	PLAYS	YDS	PEN	NET	1ST	ENDED	GIVEN UP
1	09:27	07:39	1:48	Kickoff	DET 13	3	-2	0	-2	0	DET 11	Punt	1	15:00	09:27	5:33	Kickoff	HOU 25	11	72	3	75	6	DET 4	Touchdown
2	05:32	04:27	1:05	Kickoff	DET 27	3	6	0	6	0	DET 33	Punt	5	07:39	05:32	2:07	Punt	DET 49	7	18	0	18	1	DET 31	Field Goal
3	03:31	01:37	1:54	Punt	DET 29	3	9	0	9	0	DET 38	Punt	3	04:27	03:31	0:56	Punt	HOU 29	3	2	0	5	0	HOU 31	Punt
4	13:29	10:58	2:31	Punt	DET 19	5	23	27	50	1	HOU 31	Field Goal	4	01:37	13:29	3:08	Punt	HOU 18	5	26	0	26	1	HOU 44	Punt
5	09:40	08:12	1:28	Punt	DET 42	3	7	-5	2	0	DET 44	Punt	5	10:58	09:40	1:18	Kickoff	HOU 23	3	-3	-10	-13	0	HOU 10	Punt
6	04:46	01:45	3:01	Interception	DET 16	7	34	0	34	3	HOU 38	Fumble	6	08:12	07:30	0:42	Punt	HOU 10	2	9	0	9	0	HOU 15	Fumble
7	00:40	00:06	0:34	Kickoff	DET 25	5	23	0	23	1	DET 48	Interception	7	07:30	04:46	2:44	Kickoff	HOU 25	5	27	26	53	2	DET 22	Interception
8	15:00	13:23	1:37	Kickoff	DET 13	3	3	0	3	0	DET 16	Punt	8	01:45	00:40	1:05	Fumble		4	50	0	50	2	DET 31	Touchdown
9	09:55	06:52	3:03	Kickoff	DET 6	7	94	0	94	3	HOU 5	Touchdown	9	00:06	00:00	0:06	Interception	HOU 49	1	0	0	0	0	HOU 49	End Half
10	04:06	14:49	4:17	Punt	DET 15	6	44	-27	17	5	DET 32	Punt	10	13:23	09:55	3:28	Punt	HOU 47	7	44	0	44	1	DET 9	Field Goal
11	08:37	06:31	2:06	Kickoff	DET 25	6	75	0	75	5	HOU 1	Touchdown	11	06:52	04:06	2:46	Kickoff	HOU 25	4	30	-10	20	1	HOU 45	Punt
12	02:46	01:57	0:49	Punt	DET 14	6	22	0	25	1	DET 36	Downs	12	14:49	08:37	6:12	Punt	HOU 18	13	91	-9	82	6	DET 1	Touchdown
13	00:53	00:00	0:53	Kickoff	DET 25	5	38	0	38	2	HOU 37	End Game	13	06:31	02:46	3:45	Kickoff	HOU 42	5	29	-10	19	1	DET 39	Punt
	_						-						14	01:57	00:53	1:04	Downs	DET 36	5	15	0	15	1	DET 21	Field Goal

P	RESEASON WEEK 3: LIONS 20, BILLS 24																					P	UG	UST 2	3, 2019
LI																									
*	RECD	LOST	POSS	OBTAINED	BEGAN	PLAYS	YDS	PEN	NET	1ST	ENDED	GIVEN UP	*	RECD	LOST	POSS	OBTAINED	BEGAN	PLAYS	YDS	PEN	NET	1ST	ENDED	GIVEN UP
1	12:51	10:40	2:11	Punt	DET 37	5	18	0	18	1	BUF 45	Punt	1	15:00	12:51	2:09	Kickoff	BUF 21	3	12	-10	5	0	BUF 23	Punt
5	09:03	06:22	2:41	Punt	DET 37	4	23	-5	18	1	BUF 45	Punt	2	10:40	09:03	1:37	Punt	BUF 6	3	6	0	6	0	BUF 12	Punt
3	05:23	01:32	3:51	Fumble	BUF 27	7	37	-15	55	5	BUF 5	Field Goal	3	06:22	05:23	0:59	Punt	BUF 10	2	20	-5	15	0	BUF 11	Fumble
4	13:55	10:18	3:37	Kickoff	DET 28	8	72	0	72	3	BUF 11	Touchdown	4	01:32	13:55	2:37	Kickoff	BUF 19	5	44	37	81	5	DET 6	Touchdown
5	10:14	08:01	2:13	Fumble	BUF 18	6	15	0	15	1	BUF 3	Downs	5	10:18	10:14	0:04	Kickoff		0	0	0	0	0		Fumble
6	06:09	03:37	2:32	Punt	DET 43	5	9	0	9	1	BUF 48	Punt	6	08:01	06:09	1:52	Downs	BUF 3	3	7	-3	4	0	BUF 7	Punt
7	01:09	00:00	1:09	Kickoff	DET 49	4	8	0	8	0	BUF 43	Field Goal	7	03:37	01:09	2:28	Punt	BUF 5	8	86	9	95	7	DET 9	Touchdown
8	15:00	13:29	1:31	Kickoff	DET 25	3	6	0	6	0	DET 31	Punt	8	13:29	08:09	5:20	Punt	BUF 20	11	55	0	55	3	DET 25	Field Goal
9	08:09	04:42	3:27	Kickoff	DET 15	6	18	0	18	1	DET 33	Punt	9	04:42	00:31	4:11	Punt	BUF 25	9	75	0	75	5	DET 16	Touchdown
10	00:31	14:37	0:54	Kickoff	DET 25	3	-9	5	-4	1	DET 21	Punt	10	14:37	11:23	3:14	Punt	BUF 38	6	33	-15	18	1	DET 44	Punt
11	11:23	06:23	5:00	Punt	DET 5	11	63	32	95	6	BUF 1	Touchdown	11	06:23	04:50	1:33	Kickoff	BUF 25	3	1	0	1	0	BUF 26	Punt
12	04:50	02:50	2:00	Punt	DET 33	7	57	-5	52	2	BUF 30	Fumble	12	02:50	00:00	2:50	Fumble	BUF 12	5	11	0	11	1	BUF 24	End Game





SCORING DRIVES

56															
	LIONS 2019 PRESEASON SCORING DRIVES														
DATE	OPPONENT	ACQUIRED	DRIVE START				FIRST	SCORING PLAY							
08/08	New England	Downs	DET 30	8	51	Q4 4:41	3	R. Santoso: 37-yard FG							
08/17	at Houston	Punt Kickoff Kickoff	DET 19 DET 6 DET 25	5 7 6	50 95 75	02 2:31 03 3:03 04 2:06	1 3 5	M. Prater: 49-yard FG Z. Zenner: 5-yard pass from D. Fales M. Thompson: 1-yard run							
	Buffalo	Fumble Kickoff Kickoff Punt	BUF 27 DET 28 DET 49 DET 5	7 8 4 11	22 72 8 95	01 3:51 02 3:37 02 1:09 04 5:00	2 3 0 6	M. Prater: 23-yard FG T. Johnson: 11-yard pass from M. Stafford M. Prater: 61-yard FG M. Thompson: 1-yard run							
08/29	at Cleveland							-							
	AVG			7.00	58.5	3:14.75	2.88								
	TOTALS			56	468	25:58	23								







TAKEAWAY/GIVEAWAY CHART

DATE	OPPONENT	DET +/- Ratio	det Takes	POINTS OFF TAKES	DET GIVES	POINTS OFF GIVES	POINTS OFF TO RATIO
08/08	New England	-1	0 (O FUM, O INT)	0	1 (O FUM, 1 INT)	6	-6
08/17	at Houston	0	2 (1 FUM, 1 INT)	7	2 (1 FUM, 1 INT)	7	0
08/23	Buffalo	+1	2 (2 FUM, O INT)	3	1 (1 FUM, O INT)	0	+3
08/29	at Cleveland				-		
	TOTALS	0	4 (3 FUM, 1 INT)	10	4 (2 FUM, 2 INT)	13	-3





BIG PASS PLAYS (20+ YARDS)

		2019 PRESE	EASON	N - BIG PASS PLAYS (20+ YARDS)	
DATE	OPPONENT	LIONS PLAYER	YDS.	OPP. PLAYER	YDS.
08/08	New England	Tom Savage -> Brandon Powell	24	Brian Hoyer -> Matt LaCosse	24
	-	David Fales -> Tom Kennedy	29	Brian Hoyer -> N'Keal Harry	25
		-		Jarrett Stidham -> Jakobi Meyers	26
				Jarrett Stidham -> Braxton Berrios	20
				Jarrett Stidham -> Ryan Davis	22
08/17	at Houston	Josh Johnson -> T.J. Hockenson	55	Joe Webb III -> Steven Mitchell Jr.	28
		David Fales -> Travis Fulgham	35	Joe Webb III -> Vyncint Smith	31T
		David Fales -> Andy Jones	48	Joe Webb III -> Jerell Adams	30
		David Fales -> Brandon Powell	21	Joe Webb III -> Chad Hansen	21
		David Fales -> Jonathan Duhart	28		
08/23	Buffalo	Matthew Stafford -> T.J. Hockenson	32	Matt Barkley -> T.J. Yeldon	31
		Josh Johnson -> Isaac Nauta	23	Matt Barkley -> Zay Jones	29
		Josh Johnson -> Jonathan Duhart	21	Tyree Jackson -> Ray-Ray McCloud III	23
08/29	at Cleveland				
TOTALS 10 - 283 (28.3), 0 TDS		10 - 283 (28.3), O TDS		12 - 310 (25.8), 1 TDS	







BIG RUN PLAYS (10+ YARDS)

		2019 PRESEASON - BIG RUN PLA	YS (10+ YA	ARDS)	
DATE OPPONENT LIO		LIONS PLAYER	YDS.	OPP. PLAYER	YDS.
08/08	New England	Tom Savage	15	Jarrett Stidham	10
		Ty Johnson	17	Brandon Bolden	11
		Mark Thompson	11	Nick Brossette	10
				Nick Brossette	10
08/17	at Houston	Mark Thompson	12	Damarea Crockett	11
		Zach Zenner	14	Josh Ferguson	11
				Buddy Howell	14
				Buddy Howell	13
				Buddy Howell	14
				Buddy Howell	10
08/23	Buffalo	C.J. Anderson	10	Josh Allen	10
		Josh Johnson	11	Frank Gore	27
				LeSean McCoy	21
08/29	at Cleveland				
TOTALS		7 - 90 (12.9), O TDS		13 - 172 (13.2), O TDS	





TURNOVER CHART

		2019 PRESEASON - DEFENSIVE TAKEAWAYS			
DATE	OPPONENT	TAKEAWAY	QTR.	YD-LINE	RESULT
8/8	New England	None			
8/17		W. Harris FR (R. Okwara FF) A. Adams INT (J. Webb III)	2	HST-19 DET-7	TD Fumble
8/23	Buffalo	Q. Diggs FR (J. Coleman FF)	1	BUF-27	FG
08/29	at Cleveland	-			

		2019 PRESEASON - OFFENSIVE GIVEAWAYS	-		
DATE	OPPONENT	GIVEAWAY	QTR.	YD-LINE	RESULT
8/8	New England	D. Fales INT (J. Simon)	2	DET-29	TD
8/17	at Houston	J. Johnson fumble (D. Bellamy FR)	2		TD
		J. Johnson INT (D. Baity Jr.)	2	HST-42	End of Half
8/23	Buffalo	T. Fulgham fumble (J. Johnson FF; J. Johnson FR)	4	BUF-12	EOG
08/29	at Cleveland	-			

		2019 PRESEASON - SPECIAL TEAMS/MISC TAKEAWAYS			
DATE	OPPONENT	TAKEAWAY	QTR.	YD-LINE	RESULT
8/23	Buffalo	W. Harris FR (C. Moore FF)	2	BUF-18	Downs

	2019 PRESEASON - TURNO	DVERS
Offense:	4 Giveaways 13 Points (2 TD, O FG)	Ratio
Defense:	3 Takeaways 10 Points (1 TD, 1 FG)	O (4 takes, 4 gives)
Special Teams:	O Giveaways O Points (O TD, O FG)	Points Off Turnovers Ratio
	1 Takeaways O Points (O TD, O FG)	-3 (10 scored, 13 allowed)





GOAL TO GO/INSIDE THE 20

			2019 PRESEASON						
			IN	ISIDE TH	1E 20	201011		SITUATIONS	
DATE	OPPONENT	OFFENSE				DEFENSE OFFENSE			ENSE
08/08	New England	FG - 37 yards			TD - Pass TD - Pass TD - Pass Missed FG TD - Run FG - 23 yards		NONE	TD - TD	Pass Pass - Run 3 yards
08/17	at Houston	TD - Pass TD - Run			TD - Pass Interception FG - 27 yards TD - Run		TD - Pass TD - Run	TD - Pass Interception TD - Run	
08/23	Buffalo	F	FG - 23 yards TD - Pass Downs TD - Run		TD - Run TD - Run FG - 43 yards TD - Pass		FG - 23 yards Lost on Downs TD - Run	TD - Run TD - Run	
08/29	at Cleveland								
			OFFENSE	DEFE	ENSE			OFFENSE	DEFENSE
Inside t	he 20		7	14	4	Goal-To-Go Situations		5	9
Scores			6	la	2	Scores		4	8
Touchdo	owns		4	9	3	Touchdowns		3	7
Field Go	als		2	3 Field Goals 1		1			
	Total Points in 20		33	72	2	Total Points		23	52
Fumbles		0	0]	Fumbles		0	0	
		0	1	L	Interceptions		0	1	
Missed Field Goals O		1	-	Missed Field Goals		0	0		
Lost on			1	0				1	0
	alf/Game		0	0)	End of Half/Game	9	0	0
TDs Outside		0	1	L					





WEEK-BY-WEEK NFL RANKINGS

2019	PRESEASON
LOTO	TREDEROON

			OFF	ENSE			DEI	FENSE	
DATE	OPPONENT	TOTAL	RUSH	PASS	*POINTS SCORED	TOTAL	RUSH	PASS	*POINTS SCORED
8/8	New England	24	19	24	25	32	31	30	T-31
8/17	@ Houston	24	19	24	25	32	31	30	T-31
8/23	Buffalo	24	19	24	25	32	31	30	T-31

*Points per game







Sacks

(As of Aug 25, 2019, 4:27 am PDT)

2019 : Preseason

		LIONS SACKS
PLAYERS	TIMES	WHERE/WHEN
Fredrick Jones	1.0	1.0 New England - (8/8)
Romeo Okwara	1.0	1.0 at Houston - (8/17)
2019 TOTALS:	2.0	





THE LAST TIME

RIIGHTNG

RUSHING
100-149 Yds
Lions K. Johnson, 101 vs. NE 9/23/18
Opp T. Gurley, 132 vs. LAR 12/2/18
150-199 Yds
Lions K Johnson 158 at Mia 10/21/18
Lions K. Johnson, 158 at Mia 10/21/18 Opp E. Elliott, 152 at Dal 9/30/18
200+ Yds
Lions B. Sanders, 216 vs. Ind 11/23/97
Opp L. McCoy, 217 at Phi 12/8/13
Two 100+yd rushers
Lions B. Sims, 153 and D. Bussey, 111 at LaRm 9/7/80
OppR. Grant, 106 and D. Wynn, 106 at GB 12/28/08
Run of 50-74 Yds
Lions K. Johnson, 71 at Mia 10/21/18
Opp D. Cook, 70 at Min 11/4/18
Run of 75+ Yds
Lions J. Best, 88t v <u>s.</u> Chi 10/10/11_ ,
Opp A. Peterson, 75 vs. Min 10/25/15
Three Rushing TDs
Lions M. Leshoure, at Jax 11/4/12
Opp B. Wells, at Ári 12/16/12
Four Rushing TDs
Lions B. Sanders, at Min 11/24/91
Opp Has Never Happened
30-39 Attempts
Lions K. Jones. 33 at GB 12/12/04
Opp C. Benson, 36 at Cin 12/6/09
40+ Attempts
Lions B. Sanders, 40 at Dal 9/19/94 (OT)
Opp Has Never Happened
200-299 Yds Team Rushing
Lions 248, at Mia 10/21/18
Opp
300+ Yds Team Rushing
Lions 330, at LaRm 9/7/80
Opp 308, at Bal 12/13/09
40+ Team Rushing Attempts
Lions 43, vs. GB 11/28/13
Opp 42, vs. Sea 10/28/18
100+ Yds in One Quarter
Lions J. Best, 100 at Chi 10/10/11 Dan J. McCov. 1/18 at Phi 12/2/12
Opp L. McCoy, 148 at Phi 12/8/13
100+ Yds in One Half
Lions K. Johnson, 106 at Mia 10/21/18 Don
Opp T. Gurley, 127 at Stl 12/13/15
Back-to-Back 100+-yd games
Lions B. Sanders, 140 at Phi 11/8/98 and 114 vs. Chi 11/15/98
Opp E. Lacy 103 at GB 9/25/16 and J. Howard 111 at Chi 10/2/16

Back-to-Back 150+√d games Lions K. Jones, 196 vs. Ari 12/5/04 and 156 at GB 12/12/04 Opp F. Taylor, 183 at Jax 12/6/98 and G. Hearst, 198 at SF 12/14/98	3
Three-straight 100+vd games Lions B. Sanders, 107 at Ari 11/1/98, 140 at Phi 11/8/98 and 114 vs. Chi 11/15/98	
Opp M. Forte, 116 vs. Chi 10/10/11, F. Gore, 121 vs. SF 10/16/11 and M. Turner, 122 vs. Atl 10/23/11	ł
Four-straight 100+yd games	_
Lions B. Sanders, 127 vs. Min 10/25/98, 107 at Ari 11/1/98, 140 at Phi 11/8/98 and 114 vs. Chi 11/15/98 Opp F. Tavlor, 183 at Jax 12/6/98, G. Hearst, 198 at SF 12/14/98, J.	
Andérsón, 147 vs. Atl 12/12/98 and P. Holmes, 132 at Bal 12/27/9	8
RECEIVING	_
100-149 Yds	
Lions B. Powell, 103 at GB 12/30/18 Opp K. Rudolph, 122 vs. Min 12/23/18	
150-199 Yds	
Lions G. Tate, 165 vs. LAR 10/16/16 Opp D. Moore, 157 vs. Car 11/18/18	
200-299 Yds	
Lions M. Jones Jr., 205 at <u>GP 9/25</u> /16	
Opp S. Rice, 201 at Min 11/15/09	
300+ Yds	-
Lions C. Johnson, 329 vs. Dal 1 <u>0/27</u> /13	
Opp J. Benton, 303 vs. Cle 11/22/45	
Two 100+-yd receivers	
Lions G. Tate, 113 and M. Jones Jr., 107 at GB 11/6/17 Opp A. Robinson II, 133 and A. Miller, 122 at Chi 11/11/18	
Three 100+-yd receivers	
Lions B. Pérriman, 153; H. Moore, 127 and J. Morton, 102 vs. Min 11/23/95	
Opp A. Monk, 168; R. Sanders, 132 and G. Clark, 132 vs. Was 11/4/1990 (OT)	
100+ Yds in One Quarter	
Lions G. Tate, 100 vs NO 10/19/14	
Opp A. Brown, 105 at Pit 11/17/13	
100+ Yds in One Half	
Lions K. Golladay, 115 at Buf 12/16/18	
Opp D. Moore, 100 vs Car 11/18/18	
Back-to-Back 100+-vd names	-
Back-to-Back 100+-yd games Lions M. Jones Jr., 128 vs. Pit 10/29/17 and 107 at GB 11/6/17	
Opp R Factor 108 at Ruf 12/16/18 and K Rudolph 122 vc Min	
Opp R. Foster, 108 at Buf 12/16/18 and K. Rudolph, 122 vs. Min 12/23/18	
Back-to-Back 150+-yd games	
Lions G. Tate, 154 vs. NO 10/19/14 and 151 at Atl 10/26/14	
Opp S. Largent, 261 vs. Sea 10/18/87 and W. Stanley, 150 vs. GB	
10/25/87	
Three-straight 100+-yd games	
Lions G. Täte, 154 vš NO 10/19/14, 151 at Atl 10/26/14 and 109 vs. Mi 11/9/14	
Opp A. Jeffery, 114 at Chi 11/10/13: A. Brown, 147 at Pit 11/17/13 and	
Opp A. Jeffery, 114 at Chi 11/10/13; A. Brown, 147 at Pit 11/17/13 and T. Underwood, 108 vs. TB 11/24/13	





Four-Straight 100+-yd games Four-Straight 100+-yd games
Lions C. Johnson, 171 vs. Ind 12/2/12, 118 at GB 12/9/12, 121 at Ari Li
Opp A. Jeffery, 107 vs. Chi 9/29/13; J. Jones, 127 at GB 10/6/13; J. J. Fi
Gordon, 126 at Cle 10/13/13 and A. Green, 155 vs. Cin 10/20/13
50-74 yd Reception
Lione K Colladov 60 ve CB 10/7/18
Lions K. Golladay, 60 vs. GB 10/7/18
Opp A. Miller, 55 at Chi 11/11/18
75+ yd Reception O
75+ yd Reception 0 Lions C. Johnson, 79t at Pit 11/17/13 5
$D_{\text{DD}} = D M_{\text{DO}} O Q_{\text{VO}} Cor 11/10/10$
Opp D. Moore, 82 vs. Car 11/18/18
10+ Receptions Of
Lions E. Ebron, 10 at TB 12/10/17 5
Three TD Receptions 0
Lions C. Johnson, vs. Phi 11/26/15 Ti
Opp J. Nelson, at GB 1/1/12
Four TD Receptions
Lions C. Box, at BalC 12/3/50 Ti
Opp P. Warfield, at Mia 12/15/73
PASSING
40-49 Attempts
Lions M. Stafford, 42 at Chi 11/11/18 🛛 🖸 🕻
Opp J. Rosen, 41 at Ari 12/9/18 10
50-59 Attempts
Lione M Stafford 53 at SE $Q/16/18$
Lions M. Stafford, 53 at SF 9/16/18 0 Opp A. Rodgers, 52 vs. GB 10/7/18 5
60+ Attempts
Lions M. Stafford, 61 vs. Hou 11/22/12 01
30-39 Completions
Lions M. Stafford, 34 at SF 9/16/18 0)
Opp A. Rodgers, 32 vs. GB 10/7/18 3
Lions Has Never Happened
Opp Has Never Happened O
300-399 Yds
Lions M. Stafford, 310 vs. Sea 10/28/18 3
Opp C. Newton, 357 vs. Car 11/18/18
Back-to-back 300+-yd games Lions M. Stafford, 423 vs. Pit 10/29/17 and 361 at GB 11/6/17
Lione M Stafford 1/23 vc Dit 10/29/17 and 361 at 68 11/6/17
Opp M. Trubisky, 355 at Chi 11/18/18 and C. Newton, 357 vs. Car
11/18/18
11/10/10
Lions M. Stafford, 423 vs. Pit 10/29/17
Opp A. Rodgers, 442 vs. GB 10/7/18
500+Yds
Lions M. Stafford, 520 at GB 1/1/12
Lions Has Never Hannened
Lions M. Stafford, 520 at GB 1/1/12 Opp Has Never Happened Three TD Paces
Lions M. Stafford, 520 at GB 1/1/12 Opp Has Never Happened Three TD Passes
Lions M. Stafford, 520 at GB 1/1/12 Opp Has Never Happened Three TD Passes Lions M. Stafford, vs. GB 12/31/17
Lions M. Stafford, 520 at GB 1/1/12 Opp Has Never Happened Three TD Passes

Four TD Passes
Lions M. Stafford, vs. Ari 9/10/17
Dpp A. Rodgers, vs. GB 1/1/17
Five+TD Passes
Lions M. Stafford, 5 vs. Phi 11/26/15
Dpp M. Flynn, 6 at GB 1/1/12
Five Interceptions
ionsM. Stafford, at Sea 11/8/09
Opp T. Kramer, vs. Min 9/28/80
Six Interceptions
Lions B. Layne, at Cle 12/26/54 (NFL Championship)
Dpp J. Zořn, át Sea 10/24/76
Seven+ Interceptions
lions T. Detmer, 7 at Cle 9/23/01 DppNever Happened
Upp
TD off a Halfback Pass Lions J. Jones to G. Danielson, 22t vs. Phi 11/4/84
Diris
TD off Flea Flicker
Lions D. Krieg to H. Moore (handoff to B. Sanders), 51t vs. Buf
11/24/94
Dpp Has Never Happened
COMBINED YARDS AND TOUCHDOWNS
100+-yd Rusher, 100+-yd Receiver
Lions R. Bush 117 (rush), C. Johnson 101 (rec) vs. GB 11/28/13
Dpp T. Rawls 161 (rush), D. Baldwin 104 (rec) at Sea 1/7/17
Single 100+-yd Rusher, 100+-yd Receiver
Lions B. Sims, 119 (rush) and 103 (rec) at LAR 9/19/82
Dpp B. Westbrook, 110 (rush) and 111 (rec) at Phi 9/23/07
Led Team in Both Rushing and Receiving Yards
Lions T. Riddick, 13 (rush) and 70 (rec) vs. Jax 11/20/16 Dpp E. Elliott, 152 (rush) and 88 (rec) at Dal 9/30/18
DPP L. LIIULL, IJE (1051) dilu 00 (186) di Ddi D/D0/10
800+-yard Passer, 100+-yd Rusher, 100+-yd Receiver
Lions M. Stafford 330 (pass), R. Bush 117 (rush), C. Johnson 101 (rec) vs. GB 11/28/13
Dpp B. Hoyer 302 (pass), J. Howard 111 (rush), E. Royal 111 (rec) at
Chi 10/2/16
B+ Total Touchdowns
Lions C. Johnson (3 rec), vs. Phi 11/26/15
Dpp K. Cousins (3 pass), vs. Min 12/23/18
DEFENSE
Shutout
Lions at GB 12/30/18
Dpp at GB 10/18/09
Safety
Lions D. Taylor tackle in the end zone, vs. Ten 11/22/15
Dpp M. Stafford intentional grounding in the end zone, at GB 12/28/14
Fumble Recovered In End Zone for TD
Fumilie Recovered III end Zone for TD Lione S Tulloch ve Min 12/11/11 (Vikinge OR C Ponder fumble)
Lions S. Tulloch, vs. Min 12/11/11 (Vikings QB C. Ponder fumble) Opp K. Vaccaro, at Min 10/15/17 (Lions QB M. Stafford fumble)

V



Fumble Return TD	SPECIAL TEAMS
Lions D. Hayden, 27 at Chi 11/19/17 Opp D. Hunter, 32 at Min 11/4/18	Four Field Goals Lions M. Prater, at Mia 10/21/18
Interception Return TD	Opp B. Maher, at Dal 9/30/18
Lions D. Slay, 67 at Ari 12/9/18 Opp E. Jackson, 41 vs. Chi 11/26/18	Five Field Goals Lions M. Prater, vs. Pit 10/29/17
70+ vd Interception Return	Opp M. Walsh, vs. Min 10/25/15
Lionś J. Ihedigbo, 70 vs Mia 11/9/14 Opp J. Bethel, 82 vs. Ari 9/10/17	Six Field Goals Lions J. Hanson, vs. Min 10/17/99
Two Interceptions Lions D. Slay, vs. Chi 12/16/17, //-	Opp J. Tucker, vs. Bal 12/16/13
Lions D. Slay, vs. Chi 12/16/17 Opp R. Johnson, vs. Ari 10/11/15	50-59 yd Field Goal Lions M. Prater, 54 vs. Car 11/18/18
Three Interceptions	Opp R. Bullock, 51 at Cin 12/24/17
Lions K. Shultz, at Chi 9/24/00 Opp B. Williams, at Min 11/23/03	60+ Yd Field Goal Lions Has Never Happened
Four Intercentions	Opp J. Tucker, 61 vs. Bal 12/16/13
Lions D. Doll, vs. ChiC 10/23/49 Opp B. Dillon, vs. GB 11/26/53	Kicked Game-Winning FG (4th quarter/OT) Lions M. Prater, 46 Yds at TB 12/10/17
Three Sacks	Opp B. Maher, 38 Yds at Dal 9/30/18
Lions E. Ansah, 3.0 vs. GB 12/31/17 Opp D. Hunter, 3.5 at Min 11/4/18	Blocked Field Goal Lions J. Ledbetter (K. Forbath kick), vs. Min 11/23/17
Four Sacks	Opp J. Ratliff (M. Prater kick), at Chi 12/21/14
Lions K. Ferguson, 4.0 at Phi 11/16/86 Opp K. Williams, 4.0 at Min 10/12/08	Blocked FG Return TD Lions S. Rogers block (P. Edinger kick), B. Walker 92t at Chi
Five+ Sacks	9/12/04
Lions W. Gay, 5.5 at TB 9/4/83 Opp Has Never Happened	Opp H. Ford block (J. Hanson kick), D. Mitchell 69t vs. Ten 10/21/01
Five+ Sacks by Team	TD off Fake FG
Lions 6, at SF 9/16/18 Opp 6, at Chi 11/11/18	Lions M. Prater to L. Toilolo, 8t at GB 12/30/18 Opp J. Brown to D. Fells, 36t vs. StL 11/1/09
Less than 25 rushing vards	Missed PAT (not blocked)
Lions 14, vs. Jax 11/2D/16 Opp 13, at Chi 11/27/14	Lions M. Prater, at Bal 12/3/17 Opp G. Gano, vs. Car 11/18/18
Less than 50 rushing yards Lions 34, vs Sea 10/28/18	Blocked PAT
Lions 34, vs Sea 10/29/18 Opp 46, at GB 12/30/18	Lions A. Robinson (K. Forbath kick), vs. Min 11/23/17 Opp S. Marks (M. Prater kick), vs. Jax 11/20/16
Less than 50 net passing yards Lions 35, at GB 12/12/04	Punted 10+ times Lions N. Harris, 10 vs. Was 11/7/04
Opp 43, at Min 12/14/97	Opp F. Filipovic, 10 vs. Dal 11/3/02
Less than 100 net passing yards	15+ Punts Combined
Lions 96, at Ari 12/9/18 Opp 97, at Ari 12/16/12	Lions S. Martin, 7-297 (42.4)at GB 11/15/15 Opp T. Masthay, 9-372 (41.3) at GB 11/15/15
Less than 150 yards net offense	60-69 yd Punt Lions S. Martin, 61 at Mia 10/ <u>21/18</u>
Lions 149, at GB 10/18/09 Opp 126, vs. GB 11/28/13	Upp M. Dickson, 60 vs. Sea 10/28/17
Forced four turnovers Lions vs. GB 12/31/17	70+ yd Punt Lions S. Martin, 71 vs. TB 1 <u>2</u> /7/14
Opp vs. Dal 10/27/13	Opp J. Ryan, 70 at Sea 10/5/15
Forced five+ turnovers Lions 6, vs. Min 12/11/11	Zero Punts Lions at GB 11/6/17
Opp 5, vs. NYJ 9/10/18	Opp vs. GB 10/7/18



Blocked Punt	Won Game after trailing by 14+ points in 4th quarter
Lions B. Copeland (B. Wing punt), at NYG 12/18/16	Lions 30-27 (17-0 in 40), at Min 10/31/93
Opp D. Gorrer (S. Martin punt), vs. TB 11/24/13	Opp 26-17 (23-0 in 4Q), at Min 10/8/06
Blocked Punt Return TD	Scored 20+ Points in One Quarter
Lions B. Blades (P. McJulien punt), 7t vs. GB 11/1/92	Lions 21, at Chi 11/19/17 `
Opp T. Jacobs block (N. Harris punt), W. Harris 13t vs. Was 11/7/04	Opp 21, vs Sea 10/28/18
Successful Fake Punt	Scored 30+ Points in One Half
Lions Direct snap to T. Wilson for 7 yards at Min 11/4/18	Lions 30, vs. Chi 9/29/13
Opp M. Dickson rush for 9 yards vs. Sea 10/28/18	Opp
	Scored 40-49 Points
Failed Fake Punt	JCUTEU 40-43 PUTTUS
Lions S. Martin pass to I. Abdul-Quddus vs. Mia 11/9/14	Lions 45, vs. Phi 11/26/15
Opp M. Dodge fumbles at NYG 1D/17/10	Opp 48, vs. NYJ 9/10/18
Punt Return TD	Scored 50-59 Points
Lions J. Agnew, 74t at NO 10/15/17	Lions 55, vs. Chi 11/27/97
Opp A. Roberts, 78 vs NYJ 9/10/18	Opp 52, at NO 10/15/17
Punt Return 50-69 Yds	Scored 60+ Points
Lions J. Ross, 50 vs. NYG 12/22/13	Lions Has Never Happened
Opp M. Hyde, 55 at GB 12/28/14	Opp 65, at LaRm 10/29/50
	Overtime Win
Punt Return 70-89 Yds	
Lions J. Agnew, 74t at NO 10/15/17	22-16, Lions at Min 11/6/16
Opp A. Roberts, 78t vs NYJ 9/10/18	20-23, Opp vs. NYG 12/22/13
Punt Return 90+ Yds	Tie Game
Lions D. Howard, 95t at NO 9/3/00	24-24 (OT) vs. Phi 11/4/84
Opp B. McCann, 97t at Dal 11/21/10	Zero Points Scored in First Half
Kickoff Return TD	Lions at Bal 12/3/17
Lions J. Ross, 98t at Phi 12/8/13	Opp at GB 12/30/18
Opp P. Harvin, 105t vs. Min 9/30/12	Scoreless First Half
Kickoff Return 50-69 Yds	
	vs. GB 12/12/10
Lions S. Logan, 60 vs. Chi 12/5/10	Scoreless Game
Opp K. Davis, 50 at KC 11/1/15	vs. NYG 11/7/43
Kickoff Return 70-89 Yds	Zero Touchdowns Scored
Lions A. Brown, 87 at NO 9/13/09	Lions vs. Min 12/23/18
Opp D. Amendola, 81 at NE 11/23/14	Opp at GB 12/30/18
Kickoff Return 90+ Yds	Zero Turnovers
Lions A. Abdullah, 104_at,GB,11/15/15	Lions at GB 12/30/18
Opp D. Reed, 90 at SF 9/16/18	Opp vs. Min 12/23/18
Kickoff Return TD to Start a Game	Zero Penalties
Lions E. Drummond, 92t at Min 11/21/04	Lions at Chi 10/1/72
Opp P. Harvin, 105t vs. Min 9/30/12	LIUII5 dl GIII 10/1/ (C Opp
Two Total Return TDs	Opp vs. Chi 11/28/91
liono I Doog (1 DD 1 VD) at Dbi 12/0/12	Zero Sacks Allowed
Lions J. Ross (1 PR, 1 KR), at Phi 12/8/13	Lions at Buf 12/16/18
Opp Has Never Happened	. Opp at Bal 12/3/17
Successful Onside Kick	TD on First Offensive Play
Lions S. Martin kick recovered by N. Bellore, at Chi 11/11/18	Lions A. Hakim 64-yd pass from J. Harrington, at GB 11/10/02
Opp M. Crosby kick recovered by J. Whitehead, vs. GB 12/31/17	Opp A. Peterson 78-yd run, vs. Min 9/8/13
Failed Onside Kick Attempt	TD on Opening Drive
Lions S. Martin kick recovered by B. Countess vs. LAR 12/2/18	Lions K. Johnson 8-yard run, vs. Car 11/18/18
Opp G. Gano kick recovered by Z. Zenner vs. Car 11/18/18	Opp G. Olsen 1-yard pass from C. Newton, vs. Car 11/18/18
,	
TEAM	TD on Opening Drive of Second Half
Won Game by 20+ Points	Lions G. Tate 24-yd pass from M. Stafford, vs. NYJ 9/10/18
Lions 31-0, at GB 12/30/18	Opp A. Miller 45-yard pass from M. Trubisky, at Chi 11/11/18
Opp 48-17, vs. NYJ 9/10/18	





TD on Offense, Defense and Special Teams in Same Game Lions at NO 10/15/17 (3 Pass, INT Ret, Punt Ret)
Lions at NO 10/15/17 (3 Pass, INT Ret, Punt Ret)
Opp at Ten 9/23/12 (2 Pass, INT Ret, Fum Ret, Kick Ret)
Successful Two-Point Conversion
Lions M. Stafford pass from G. Tate, vs. GB 12/31/17
Opp T. Burton pass from M. Trubisky, at Chi 11/11/18
Failed Two-Point Conversion Attempt
Lions S. Martin pass failed, at Buf 12/16/18
OppC. Daniel pass failed, vs. Chi 11/22/18
400-499 Yds Net Offense
Lions 402, at GB 12/30/18
Opp 402, at Chi 11/11/18
500-599 Yds Net Offense
Lions 546, vs. Chi 10/18/15
Opp
600+ Yds Total Net Offense
Lions 623, vs. Dal 10/27/13
Opp 676, vs. Was 11/4/90
20-24 First Downs
Lions 20, vs. Car 11/18/18
Opp 20, at Buf 12/16/18
25+ First Downs Lions 25, at GB 12/30/18
Opp 30, vs. GB 10/7/18
Four Consecutive Wins 22-16 at Min 11/6/16; 26-19 vs. Jax 11/20/16; 16-13 vs. Min 11/24/16;
28-13 at NO 12/4/16
Five Consecutive Wins
22-16 at Min 11/6/16; 26-19 vs. Jax 11/20/16; 16-13 vs. Min 11/24/16;
28-13 at NO 12/4/16; 20-17 vs. Chi 12/11/16
Six Consecutive Wins
24-17 at Chi 11/19/95; 44-38 vs. Min 11/23/95; 27-7 vs. Chi 12/4/95;
24-17 at Hou 12/10/95; 44-0 vs. Jax 12/17/95; 37-10 at TB 12/23/95
Seven Consecutive Wins
27-24 vs. TB 11/12/95: 24-17 at Chi 11/19/95: 44-38 vs. Min
27-24 vs. TB 11/12/95; 24-17 at Chi 11/19/95; 44-38 vs. Min 11/23/95; 27-7 vs. Chi 12/4/95; 24-17 at Hou 12/10/95; 44-0 vs. Jax
12/17/95; 37-10 at TB 12/23/95
Eight Consecutive Wins
9-D vs. NY 9/23/34; 6-0 at ChiC 9/30/34; 3-0 at GB 10/7/34; 10-0 at
Phi 10/14/34; 24-0 vs. Bos 10/17/34; 28-0 vs. BKN 10/22/34; 38-0 at
Cin-StL 10/28/34; 40-7 vs. Pit 11/4/34
Nine Consecutive Wins
9-0 vs. NY 9/23/34; 6-0 at Chi <u>C 9/30/34;</u> 3-0 at GB 10/7/34; 10-0 at
Phi 10/14/34; 24-0 vs. Bos 10/17/34; 28-0 vs. BKN 10/22/34; 38-0 at
Cin-StL 10/28/34; 40-7 vs. Pit 11/4/34; 17-13 vs. ChiC 11/11/34
10 Consecutive Wins
9-0 vs. NY 9/23/34; 6-0 at ChiC 9/30/34; 3-0 at GB 10/7/34; 10-0 at Phi 10/14/34; 24-0 vs. Bos 10/17/34; 28-0 vs. BKN 10/22/34; 38-0 at
PNI 10/14/34; 24-0 VS. BOS 10/1//34; 28-0 VS. BNN 10/22/34; 38-0 80 Circ CH 10/90/9/1. //0.7.vo. Circ 11/11/9/1. 17.19.vo. Chirc 11/11/9/1. //0.7.vo.
Cin-Stl, 10/28/34; 40-7 vs. Pit 11/4/34; 17-13 vs. ChiC 11/11/34; 40-7 vs. StL 11/18/34

